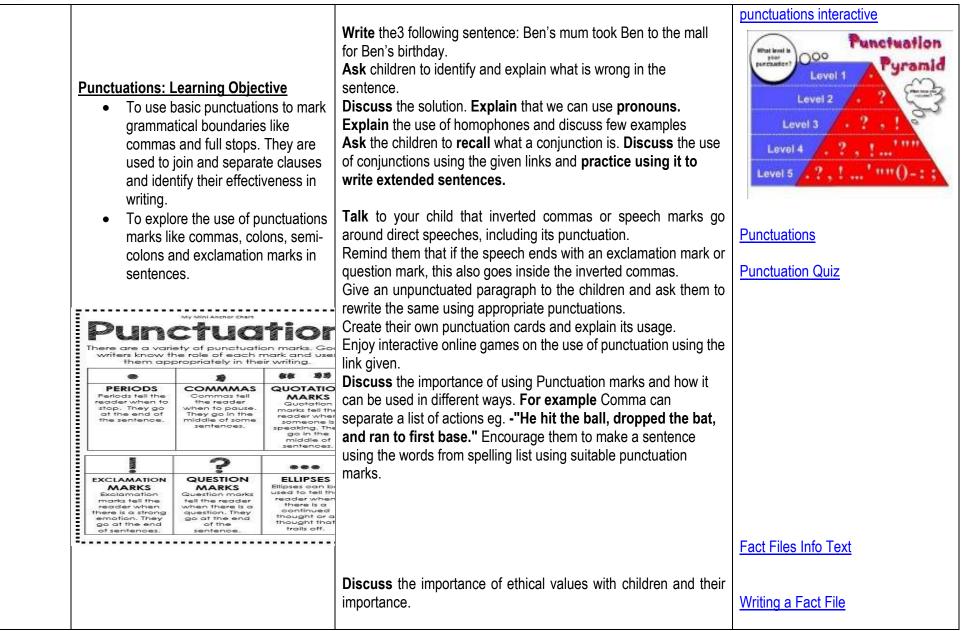




Area of	Focus	Home activities/How can you help your child at home	Useful website
<u>learning</u>			
Literacy	 Spelling: Learning Objective To spell words with the prefixes: in-, il-, ir- im- In-, il-, ir- im- 	Discuss the use of prefix 'in' means 'not'. When you add into a root word, you do not change the spelling, Example correct = incorrect. Look for the rules including these prefixes and create a list of	<u>suffixes</u> <u>prefix</u>
	 Use words with endings that sound like /ʒən/ To spell words ending with-tion, - ssion,-sion,-cian. 	words beginning with them. Talk to your ward about the different ways to spell the words ending with the sounds like /ʒən/-tion, -sion, -sion, -cian. Challenge them to create a list of words ending with sounds like	<u>Spelling</u> <u>Spelling 1</u>
	S, P ₃ E, L, L, I, N, G.	/ʒən/. Remind the children that there are several different ways of spelling the words that end with –sion, -ssion,-tion, and –cian. Ask children to check the meaning of the words ending with them.	<u>Spelling 2</u> paragraph hamburger
	Grammar: Learning Objective • To organise ideas into	 Discuss the meaning and encourage them to make sentence using the words. Remind your child that a paragraph is a group of sentences about one idea or topic. Discuss the paragraphs in Breath (Page 70 of Anthology) and the summarises the key ideas of each paragraphs in one or two sets. 	Random Wheels Fronted Adverbials
	paragraphs.To use fronted adverbials in sentences.		Conjunction Wheel Conjunction Quiz
	Li: I can express time and cause using conjunctions Time conjunctions tell us when something is happening Before she plays netball, Kate always does a warm-up.	sentences. Display the following fronted adverbials. Ask your child to create	
		Surprisingly, Unusually, Amazingly	
	Conjunctions such as 'because' and 'so' link something happening with the cause or reason. Remember The commo Oo.	Tell the children that some conjunctions are useful for showing time (when something happened) or cause (the reason that it happened)	
	and cause.	Show the PPT and challenge them.	

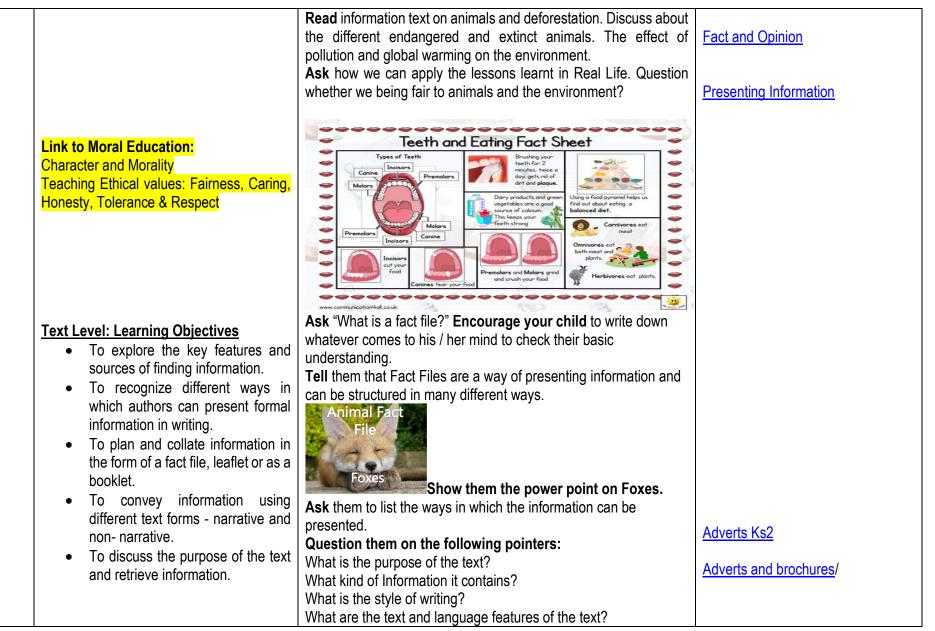

















List the difference between Fact and Opinion? Encourage your child to create their own Fact File on any of the given topics choosing an appropriate style of their choice - personal or impersonal.

- Fidget Spinners
- Arabian Oryx
- UAE Culture and Tradition





Non-Fiction : Website Adverts Learning Objectives

- To analyse the structure and content of the model text - "Go Ape!" web leaflet.
- To investigate layout of advertisements.
- To identify how language, structure and presentation contribute to meaning of the text.
- To evaluate the purpose of advertisement.
- To design an advertisement.

Discuss the adverts that your ward enjoy watching. Cut out advertisements from newspapers or magazines and discuss the use of colours, font, pictures etc in them.

STEAM integrated activity:

https://www.mrbreakfast.com/box1.asp

Design your own cereal box online.

Talk about any advertisement, which persuaded you or your child to buy something and discuss why.

Encourage your child to become aware of persuasive language used in advertisements, which can sometimes be misleading.


Be an ad detective: **Share** with the child your favourite advertisement and what you like in it (The jingles, pictures, layout, words or pictures, which touch upon your sentiments, humour). Similarly ask your child to evaluate his / her favourite advertisement too.

Sit together to design an advertisement for a product of your choice.

Create a list of powerful verbs, example: persuade, convince, hook, promise etc.,











Numeracy	 To us fraction 	e diagrams to identify equivalent ons.	Encourage your child to find fractions in their daily life. E.g. A pizza cut into quarters.	Useful Websites: Equivalent Fraction Game
	<u>2</u> 6	$\frac{1}{3}$	Challenge your child to make a fraction strip / fraction wall of its own. Talk to them asking them questions like how many quarters make one whole? How many quarters make a half? How many halves make a whole etc.?	Fraction Bar
		cognise the equivalence between ecimal and fraction forms.	$ \begin{array}{c ccccccccccccccccccccccccccccccccccc$	-Pad applications: Fractions





		Challenge:	
		There are 24 pupils in Justin's class. 1/4 of the pupils go to the museum and 1/3 of the pupils go to the theme park. How many children don't go on a trip?	
Science		Share	<u>Classification</u> Classification of living things
	Recognise that living things can be	Give a list of animals and help them to identify mammals,	Classifying animals
	grouped in a variety of ways based	amphibians, birds, reptiles etc. on basis of their characteristics.	Food chains and webs
	on their characteristics.	Give a list of animals and help them to identify Producer,	Food chains and food webs
		consumer, herbivores, carnivores and predators. Ask the children to create an example of food chain.	Crash course- Food chains Mysteries of life
	• To explore different types of food	·	
	chains/webs in the local	Explain how keys (refer to the site to see how keys are used) are useful in classifying living organisms.	Kava
	environment as well as different		Keys: Classification of living things and
	habitats.	Identify the possible threats that a specie can be endangered. Discuss with the children what it means to be endangered and what causes a species to become Endangered.	use of dichotomous keys
	• Explore and use classification keys		Endangered species:
	to help group, identify and name a	Encourage Guide the children to research on the internet about the diet of	Endangered species fact file Endangered species worksheets
	variety of living things in their local	different animals. Choose an animal and find out if it's a	
	and wider environment	herbivore or carnivore, what does it eat, what is it eaten by, is it a predator or a prey.	





	• Recognize that environments can change and that this can sometimes pose dangers to living things	Based on the information created draw a simple chain beginning with a green plant, which is eaten by an herbivore which in turn in are eaten by a carnivore/predator. Also find out what happens to plants and animals after they die. Your child can research by using the websites provided. Stimulate children's critical thinking as to how they can help stop species becoming extinct.	Image: serie seri
Humanities Europe	Describe and understand key aspects of Europe's: 1. physical geography, including: climate zones, biomes and vegetation belts, rivers, mountains, volcanoes earthquakes and the water cycle 2. Human geography, Including: types of settlement and land use, economic activity including trade links, and the distribution of natural resources including energy, food, minerals and water.	 Talk about Europe, its location, countries, major cities and environmental regions. Share with your child the use of atlases, maps, globes and digital/computer maps to locate the countries, major cities, key physical and human features of Europe with a key to understand the symbols on the maps. Encourage your child to use a compass to find which direction your home is facing, the kitchen is in, the living room window is facing, etc. 	Rivers of Europe Mountains in Europe Climate In Europe
UAE Sst.	Continents and Oceans Reading Maps: Latitudes and longitudes	Share with your child the continents and oceans and what is their significance. Encourage your child to explore the latitudes and longitudes and the importance they have as imaginary lines.	Myschoolhouse.





- - T	Kinds of Maps		
		Discuss with your child the different kinds of maps.	<u>Types of maps</u>
Arabic for Arabs	الألف اللينة في نهاية الأسماء : أن يميز التلميذ الألف اللينة في نهاية الأفعال والأسماء . أن يصيغ التلميذ فقرة مستخدمًا الألف اللينة في كتابته . *أمي جديدة : أن يقرأ التلميذ النص قراءة سليمة . أن يحدد التلميذ الفكرة الرئيسة والأفكار الفرعية في النص. أن يحلل التلميذ بنية النصوص القصصية وأفعالها . أن يميز التلميذ بنية النصوص القصصية وأفعالها . أن يميز التلميذ بنية السمية : أن يميز التلميذ بين الجملة الاسمية . أن يحدد التلميذ ركني الجملة الاسمية . أن يحمد التلميذ ركني الجملة الاسمية . أن يحم التلميذ رأيه بأدلة من النص . أن يميز التلميذ بين الشعر والنثر .	* قراءة إحدى القصص وتحديد عناصر ها . * مساعدته في جمع شواهد عن الجملة الاسمية . * مساعدته في كيفية الإلقاء . * مساعدته في التمبيز بين النصوص الأدبية . * حثه على استخدام التعبيرات المجازية في حديثه. يمكن لولي الأمر الدخول من خلال الر ابط المرفق لموقع قناة اللغة العربية والتربية الإسلامية الخاص بمدرسة ونشستر ومتابعة التسجيلات الخاصة بالدروس ومشاركتها مع التلميذ وتدوين ما تعلمه في دفتره المدرسي.	الجملة الفعلية الجملة الاسمية و الفعلية جو هر الإنسان نشيد منصة أقرأ بالعربية اللغة العربية و التربية الإسلامية بمدرسة ونشستر
Arabic for Non Arabs	The restaurant 1 .To identify the different kinds of food. To create sentences using the new 2 .vocabulary 3- To create a dialogue between the waiter and customer. 4- Some students will be able to make a paragraph about the restaurant.	 In every new lesson, we provide new words with its meanings. Help your child to memorize them and using them in sentences independently. Help your child to link between the picture and the word. Encourage your child to draw the places and describe them. 	LEARN ARABIC VERBS AND ADJECTIVES Learn Arabic Writing Places in Dubai Food in Arabic 2 I Read Arabic





<u> </u>			
	The places in the city1 .To identify the places in the city.To describe the city using the new2 .vocabulary.To compare between the city and the3.village.4- Some students will be able to create aparagraph about the city.	 Encourage your child to speak about his- her favourite food. Go through the links on the Arabic YouTube channel so that you can help your child learn more at home about the topic. 	Arabic and Islamic YouTube Channel
Islamic for Arabs	سورة الغاشية أن يستنتج التلميذ ما ترشد إليه الآيات . أن يوضح التلميذ المعنى الإجمالي للسورة . أخلاق المتقين أن يستنتج التلميذ معنى التقوى أن يستنتج التلميذ فضل حمد الله وشكره. أن يعدد التلميذ نعم الله على المسلم.	يساعد ولي الأمر التلميذ في - تعلم أحكام التجويد . - حث التلميذ على التحلي بالأخلاق الحسنة. - حثه على شكر الله في كل الأحوال. - تسجيل فيديو لتلاوته سورة الغاشية . - يمكن لولي الأمر الدخول من خلال الرابط المرفق لموقع قناة اللغة العربية والتربية الإسلامية الخاص بمدرسة ونشستر ومتابعة التسجيلات الخاصة بالدروس ومشاركتها مع التلميذ وتدوين ما تعلمه في دفتره المدرسي.	<u>سورة الغاشية</u> <u>حسن الخلق</u> <u>أخلاق المتقين</u> <u>شكر الله</u> قناة اللغة العربية والتربية الإسلامية بمدرسة ونشستر
Islamic for Non Arabs	 Good treatment. 1- To infer the good manners in treatment of other. 2- To explain how to respect the elderly and treat of the weak kindly. 3- To explain the status of manners in Islam. Congregational prayer (Salatul-Jama'ah) 1. To differentiate between Salatul-jamaaha, and Salatul-Fard. 2. To explain the importance of praying in Jama'ah. 	 Talk with your child about the importance of good manners towards others. Explain to your child the status of manners in Islam. Share with your child the Hadith of prophet Mohamed (P-B-U-H) about the importance of Salatul-Jama'ah. Please talk with your child about the importance of going to the mosque to perform Salatul-Jama'ah and its benefits. Share the given link and conclude the causes of the Muslims' migration to Abyssinia. Conclude the beauty of Islam in conversation of Jar'far ibn Abi Talip used with the king of Abyssinia. 	<u>The good manners.</u> <u>Be Connected to the Masjid</u> <u>Migration to Abyssinia.</u> <u>Migration to Abyssinia 2</u> <u>Arabic and Islamic YouTube Channel</u>





		7 5 1110 1 01 1 0]
	 Migration to Abyssinia. 1- To explain the causes of the Muslims' migration to Abyssinia. 2- To know the good treatment between Muslims and non- Muslims. To infer the beauty of Islam in conversation of Jar'far ibn Abi Talip 	7- Encourage your child to color monthly prayer chart and answers in book ISLAM MY WAY OF LIVING as per the topic he studies.Go through the links on the Arabic and Islamic YouTube channel so that you can help your child learn more at home about the topic	
La famille	Talk to your child about the family members in French.Share reading and writing sentences using verbe (avoir) J'aiasking the question "il y a combien de personnes dans ta famille.(Encourage your child to find out more family members and say it in French.Differentiate between the masculine and the feminine using the correct articlesMemorize French.	Ma soeur Soeur Vocabularre la famille	La famille