

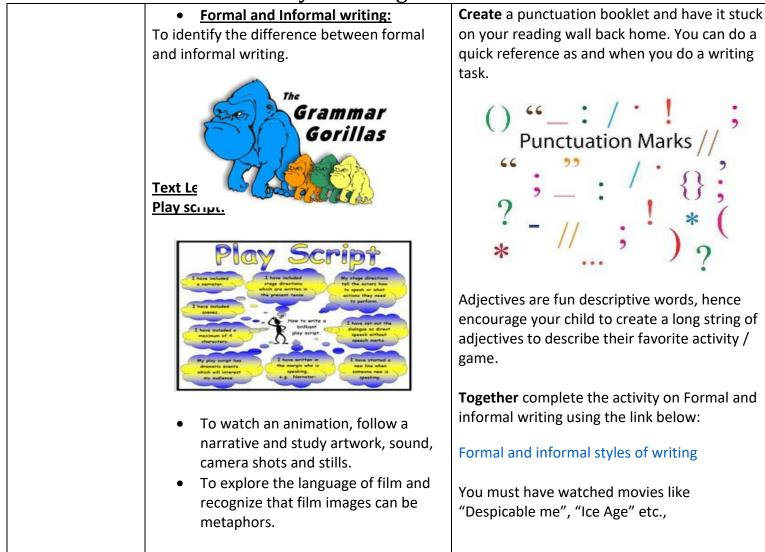


Area of learning	Focus	Home activities/How can you help your child at	Useful websites
		home	
Literacy	Learning Objective - Spelling: • To spell the words with silent letters. SILENT LETTER teams we were an excerce solescer resource, & BANG	Talk and Encourage your children to do the following: Together read the rules of spelling from the basic skills and later the word wall with Silent words. Refer to the chart below. Silent C Silent H Silent N Silent P Silent W sscent align ache autumn psychology awry ascent align ache autumn psychology awry	Useful sites for grammar:
	 To spell homophones. To spell words that have /i/ sound. To use the suffixes – ant and –ent. Learning Objective - Punctuation: 	crescent benign archelogy condemn pseudo sword descend campaign architect damn psychiatrist wrack descent cologne character solemn psychiatrist wrangle disciple design chemical SilentT psychiatry wrangle fluorescent foreign chorine apostle psychotherapy wrapper fluorescent foreign chorine apostle psychotitry wreak isosceles reign chora bustle SilentU wreak miscellaneous sign Christmas fasten build wreckage obscene Silent K chorme gisten built wrestle scenario knife mechanical jostle disguise wrestle scisors knit morchiest mortgage guide wrinkle Silent D knob orchid nestle guide writke sandwicher knock scheme rustle guide writke silent D knock scheme thistle guily writ Wednesday know stomach </td <td>Silent letters List of Homophones i sounds Suffix - ant and –ent</td>	Silent letters List of Homophones i sounds Suffix - ant and –ent
	 Using the colon to introduce list. Clauses Learning Objective - Grammar: Adjectives: 	Identify the meaning of 'root words'. Later add suffix and prefix to the root word. This can be done as a fun activity, with one person telling the root and the other adding suffix and prefix to the root word.	Verb – tenses Suffix worksheet Vocabulary games, Suffixes
	To analyse how the use of adjectives can enhance the sentence.		and Prefixes






Family Learning Newsletter -Year 5-October 2020



Fun brain game on roots of words



Worksheet on regular adjectives

More worksheets on Adjectives



Main Film Genres





 To carry out role play and improvisation, and to create / write dialogues using script conventions. To create a storyboard and select a moment from it to develop a screenplay, using appropriate rules. To make notes and use evidence from across a text to explain events or ideas. 	Discuss initial responses to the film, asking: Did you enjoy it? What did you think it was about? Introduce the key words <i>animation</i> and <i>short</i> , and explain. Can children think of other examples of animation? (e.g. <i>Wallace and</i> <i>Gromit, Shrek</i>) Discuss different lengths and styles. Introduce the key words <i>soundtrack</i> and <i>sound</i> <i>effects</i> .	ACTION ACTION REVENUE ACTION REVENUE REPORT
Link with Moral Education:	What might the difference be between these in a film?	Kids Movies online
UNIT 1: Character and Morality	Explain soundtrack as the music accompanying	
Lesson 1: How do I Respect	the film, which may be songs or music not	
Others?	specifically made for the film.	2
Lesson: 2 Mercy, Sympathy and		
Empathy.	Explain sound effects as sounds that mimic	
Lesson: 3 Practising Sympathy and Empathy.	noises in everyday life (e.g. a door creaking or	
	thunder).	
Text Level:	Introduce the key phrase <i>film score</i> (music	
Instructions:	written specifically for the film, often using an orchestra).	
• To ovelore a variaty of written	Brainstorm different types of film (e.g. thriller,	
 To explore a variety of written instructions including recipes and the 	comedy, romance, Western).	
use of formal and informal language.	Fun time: As a family create a play script of your	
 To identify the imperative form of the verb in instructional writing. 	choice and enact it. When you write the	






	5 8		
	 To explore in detail the way instructional texts are written for clarity and effectiveness. To revisit the purpose, audience and features of instructions and recipes. 	 Playscript please follow the instructions given below. Encourage your child to write instructions after doing a few activities. E.g. – to wrap a gift/ to make tea/ directions to find their home. Use diagrams and flow charts to write a set of instructions to make a paper plane. Share fun writing sets of instructions with your child such as: how to brush your teeth, how to make a sandwich, how to play a simple party game. Discuss the importance of simple sentences and the use of short formal phrases and time connectives (first, then, next, finally). Try out your instructions to see if they work! 	We write instructions to explain how to make or do something. We want the reader to be able to follow the instructions and do the task on their own!
Numeracy	 To add and subtract whole numbers, including using formal written methods and add/subtract numbers mentally and solve addition and subtraction multi-step problems. 	 Share and talk about the amount of money spent on a trip to a supermarket. Ask your child what is the actual cost of items? How does this compare to your estimate? When you pay for the items, will you get change back? Count the change with your child 	






Family Learning Newsletter -Year 5-October 2020



 To interpret negative numbers in context, count forwards and backwards with positive and negative whole numbers, including through zero. to make sure the change is correct.

- **Encourage** your child to relate solid shapes and real life objects like by finding number of faces, edges and vertices. Ask your children to count the number of faces, edges and vertices of each object and make the correct choice. Let them have a look around the house you can spot that are cuboid shaped e.g. Shoebox, cereal boxes, cone - shape like ice cream. Extend it by further asking them to identify the 2Dshape within the 3 D shape
- Encourage them to investigate the open shapes (net) of 3 D objects. Unfold a cardboard box, without showing your child the original box. Ask your child to imagine what the original box looked like.





Addition /Subtraction

addition and subtraction interactive

addition and subtraction with money

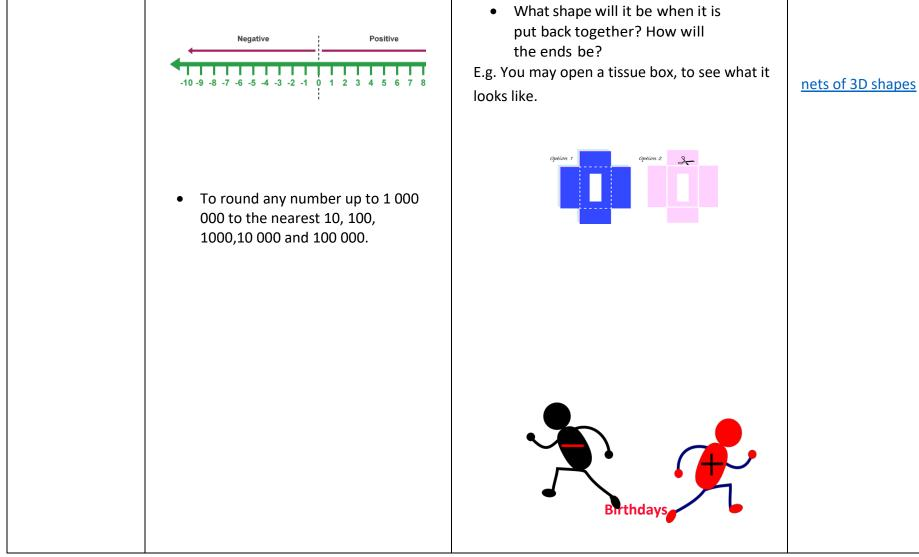
2D & 3D shapes

properties of 2D and 3D shapes

Nets of cube





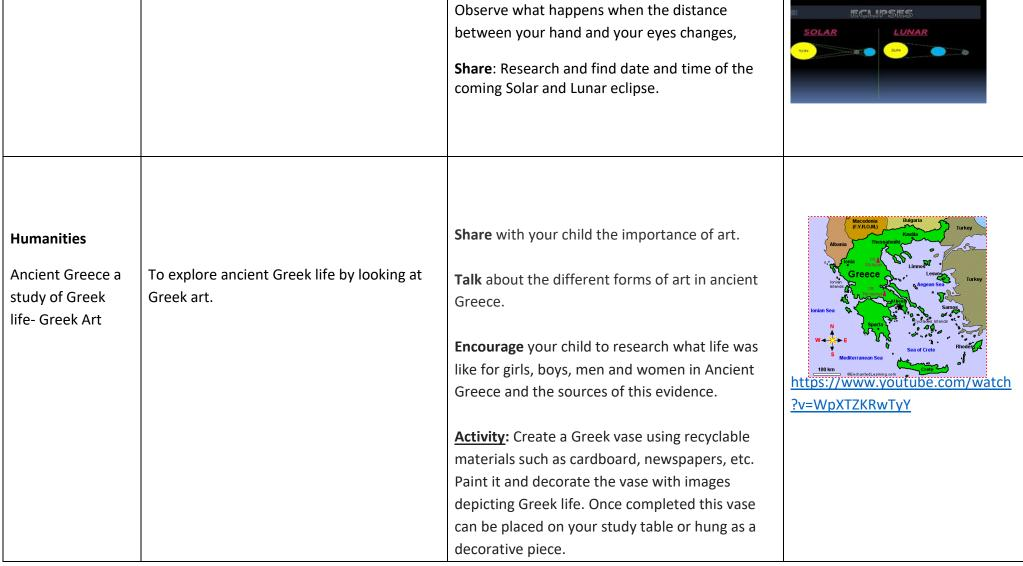






		Chairsen Yoursen	
		Mum and Paul are talking about birthdays. They take Paul's age and double it. Then they add 5. The answer is 35. Mum says this is her age. How old is Paul?	
Science	 The Earth, The Sun and The Moon Describe the movement of the Moon around the Earth and how the shape of moon appear to change during a month (Phases of the Moon). 	 Encourage A visit to a planetarium or observatory with your child. Share: Observe and recognize the change in appearance and shape of the moon during a month. 	Phases Of Moon
	• Explain the occurrence of Solar and Lunar eclipse.	Share : Look at a distant object like a building across the road, try to hide that building by keeping your hand or your finger tip.	<u>Eclipse</u>









	, <u> </u>		
			https://www.lee.k12.nc.us/cms/li
			b03/NC01001912/Centricity/Dom
			ain/1464/Sparta%20vs%20Athens
		Share with your child how a government is	<u>%20meaning.pdf</u>
		formed.	
Ancient Greece- a		Talk about the importance of following rules.	
study of Greek life			
and achievements	To explore the political system of ancient	Share with your child the pros and cons of a	https://d3jc3ahdjad7x7.cloudfront
and their influence on the world-	Greece and compare it with other political	political system and how to behave as a	.net/7PTcO7wt7PcG9v9axNkF9NF
democracy	systems of the world.	responsible citizen.	HH23JBDE7n2OoinW3qcoWssqt.p
democracy	systems of the world.		df
		Tall, about the different political sustains	
		Talk about the different political systems	
		prevailing in different countries and the sources	
		of their evidence.	
			https://www.ducksters.com/histo
		Share with your child the rights he/she possesses	ry/ancient greek olympics.php
		as a citizen.	Typancient greek olympics.php
			https://www.historyforkids.net/a
			ncient-greek-olympics.html





		Talk about the Olympic Games- when and where	
		will the next Olympic Games be held? What will	
Ancient Greece – a		you be watching together?	
study of ancient			
Greek		Share with your child appropriate information	
achievements and	To explore the Olympic games- modern and	about the ancient Olympic Games, the reasons	
their influence on	ancient.	why they took place and the main features.	
the world- Ancient			
Greece Olympics		Talk about the differences and similarities	
		between the two.	
		Share the similarities and differences between	
		Greece and the U.A.E.	
		Vocabulary: democracy (government by leaders	
		elected by the people), differences, government,	
		harsh, navy, parliament (a group of people that	
		make a country's laws), regime (a system of	
		government) representative, rivals (people who compete with one another), similarities, Olympics	
		compete with one another, similarities, Olympics	





UAE Social Studies.	Weather and Climate: Impact of Landforms and Climate on People To explore the impact of landforms and climate on people. Nature and Wildlife To explore different kinds of species of the flora and fauna and their habitat. Image:	 Encourage your child to research Landforms and climate. And the impact of landforms and climate on people. Share The advantages of nature and wildlife. How the environment of the wildlife has been affected due to the change in climate. Talk About the importance of preserving nature and wildlife. Compare and contrast the wildlife and nature of the UAE with that of your home country. 	https://sierra.sitehost.iu.edu/pap ers/2015/Jiao.pdf https://www.nationalgeographic. org/standards/national- geography-standards/15/ https://www.goway.com/travel- information/africa-middle- east/united-arab- emirates/nature-and-wildlife/ https://www.nature.com/scitable /knowledge/library/ethics-of- wildlife-management-and- conservation-what-80060473/
Arabic for Arabs	<mark>وَطَنِي كُلُّنا نُحِبُّك</mark> أن يحدد التلميذ الفكرة الرئيسة والأفكار الداعمة أن يحول التلميذ حدثًا من أحداث القصة إلى حوارِ	- قراءة القصة وتحديد الفكرة الرئيسة والأفكار الداعمة. - تحديد السمات الداخلية والسمات الخارجية لشخصيات القصة - التمييز بين الحوار الداخلي والحوار الخارجي	الجملة الاسمية والجملة الفعلي <u>ة</u> <u>أنواع الخبر</u> منصة أقرأ بالعربي <u>ة</u>





	, , , , , , , , , , , , , , , , , , , ,		
	أن يحدد التلميذ السمات الداخلية والسمات الخارجية	- مساعدة التلميذ في تلخيص القصة وكتابة نهاية جديدة	قناة اللغة العربية والتربية الإسلامية بمدرسة
	لشخصيات القصة	للقصة	ونشستر
	أن يحلل التلميذ عناصر القصة	- مساعدة التلميذ في البحث عن لغويات النص بالمعجم	
	أن يحدد التلميذ السمات الفنية للقصة	المدرسي	
	أن يحدد التلميذ علاقات التضاد والترادف بين	- مساعدة التلميذ في كتابة ملخص للقصة بأسلوبه.	
	الكلمات	-	
	أن يتنبأ التلميذ بما سيحدث بعد نهاية القصة	يمكن لولى الأمر الدخول من خلال الرابط المرفق لموقع قناة	
	نشيد اليوم نسود بوادينا	اللغة العربية والتربية الإسلامية الخاص بمدرسة ونشستر	
	أن يفسر التلميذ المفردات في ضوء فهمه	ومتابعة التسجيلات الخاصة بالدروس ومشاركتها مع التلميذ	
	للأبيات	وتدوين ما تعلمه في دفتره	
	أن يحدد التلميذ الأفكار الرئيسة في الأبيات		
	أن يشرح التلميذ الأبيات شرحًا وافيًا		
	أن يحدد التلميذ الصور الجمالية والمحسنات		
	البديعية في الأبيات		
	البيايية في الربيات أنواع الخبر		
	ان يحدد التلاميذ أنواع الجمل		
	ال يعناد التارميد الواع الجس أن يحدد التلميذ أنواع الخبر للجملة الإسمة		
	ال يحدد التلميد الواع العبر للجملة الإسمة أن يعرب التلميذ الجملة الإسمية إعراباً تاماً		
	ال يعرب التلميد الجملة الإسمية إعرابا كاما		
Arabic for Non	Happy occasions:	Encourage your child to memorize new	LEARN ARABIC VERBS AND
Arabs	• To describe different happy events	vocabulary about the new topic (happy events	ADJECTIVES
	that you can celebrate (birthday-	, , , , , , , , , , , , , , , , , , , ,	ADJECTIVES
	national day-wedding- success)	Talk to your child about the main expression	Learn Arabic Writing
	• To use specific expressions and	used to invite or to congratulate or to apology	Birthday gift
	forms to write about a happy	about attending an event.	Arabic grammar for beginners
	occasion.		Arabic vocabulary with meaning
	 To design a letter or a card 	Share some designs of invitation card/	and pronunciation
	(invitation – congratulation –	congratulation card/ apology card with your child	I Read Arabic
		to help them distinguish between them.	
	apology) about a happy event.	נט חכוף נוופווו מוזנוווצמוזוו שבנשכבוו נוופווו.	





	 To express their opinion in different happy events. To analyse a text about the happy events. To create a paragraph about happy events. 	Go through the links on the Arabic YouTube channel so that you can help your child learn more at home about the topic.	<u>Arabic and Islamic YouTube</u> <u>Channel</u>
Islamic for Arab	سورة الأعلى أن يستنتج فضل ذكر الله والاستغفار. أن يقارن التلميذ بين نعيم الدنيا ونعيم الآخرة. أن يستنتج التلاميذ دور الرسول في تبليغ دعوة الله للناس كافة . أن يميز التلاميذ أحداث خروج المسلمين من مكة. أن يبدي رأيه التلاميذ رأيهم في هجرة المسلمين إلى الحبشة. أن يبين التلاميذ قيمة الصبر من حياة الرسول -صلى الله عليه وسلم أن يقتدي التلاميذ بصبر الرسول-ص	مساعدة التلميذ في حفظ سورة الأعلى من خلال الشبكة المعلوماتية . مساعدة التلميذ في البحث عن أحاديث توضح أهمية ذكر الله والاستغفار. وأثر ذلك على كل من مكة والحبشة. تشجيع التلميذ على العمل الصالح في حياته اليومية. مساعدة التلميذ في البحث عن آيات قرآنية وأحاديث توضح قيمة الصبر في الإسلام. يمكن لولي الأمر الدخول من خلال الرابط المرفق لموقع قناة اللغة العربية والتربية الإسلامية الخاص بمدرسة ونشستر ومتابعة التسجيلات الخاصة بالدروس ومشاركتها مع التلميذ وتدوين ما تعلمه في دفتره المدرسي.	سورة الأعلى - المصحف المعلم النجاشى ملك الحبشة يحكم بين عقائد المسلمين واتهامات المشركين الصبر قناة اللغة العربية والتربية الإسلامية بمدرسة ونشستر



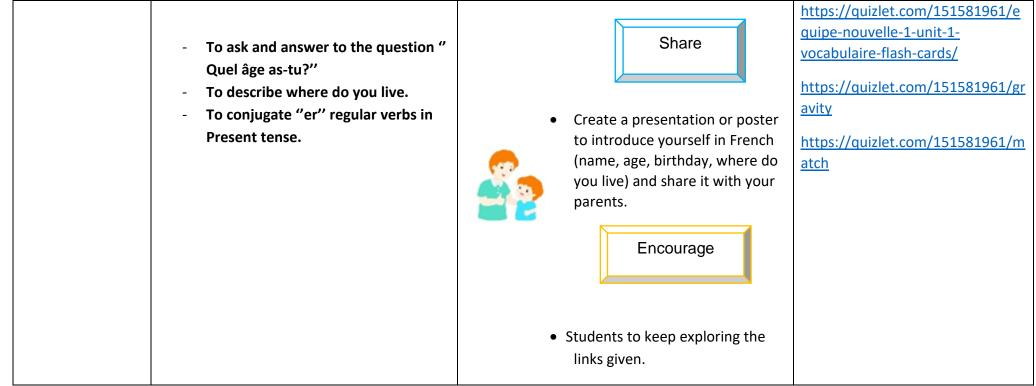


Islamic non-Arab	 Surat AL-Infitar . (1-19) To find out the signs of the Day of Judgement. To count some of Allah's blessings upon man. To compare between the righteous and the wicked on the Day of Judgement. Calling (Da'wah) the People of Ta'if to Islam. To explain the patience and determination the Prophet (P-B-U-H) show during the events of calling the people of Ta'if. 	 Help your child to memorize the verses of surat Al-Infitar from 1- 19 Share with your child the themes of the Surah. Talk with your child about the goal of prophet Mohamed of Colling the people of Ta'if. Explain to your child the patience that prophet show during the events of calling the people of Ta'if. Go through the links on the Arabic and Islamic YouTube channel so that you can help your child learn more at home about the topic. 	Surat Al Infitar Taif Visit Arabic and Islamic YouTube Channel
French	Unit 1: Je me presente	Talk Talk • Ask your child to create a conversation to present themselves in French.	https://www.youtube.com/watch ?v=RYDdP9GZLao https://www.youtube.com/watch ?v=OhSSwiimyPc https://www.youtube.com/watch ?v=5DarS8y_zrM









ICT	TOPIC : Spread Sheets	Together-	
	LEARNING OBJECTIVES:	 Discuss about different ideas for a business. Discuss about costs and Income. 	





 To use a Spreadsheet to manage a business. To work independently in MS Excel using Spreadsheet skills. 	 Café: What recipes would you make? Choose a recipe you like? How much would it cost to make this recipe? How many portions would your recipe make? How much would you sell each portion for? Bead Jewellery: What jewellery would 	http://www.primaryresources.co.uk /ict/ict2.htm https://youtu.be/vX-ta61I5Cc
	 bedd sewenci y: what jewenci y would you make? Think of a design for a bracelet or necklace How much would the materials cost? How long would it take to make? How much would you sell the jewellery for? 	https://www.tes.com/teaching- resource/excel-spreadsheet-build- up-activity-6289650 http://www.bbc.co.uk/keyskills/it/le vel2/module4/1.shtml





Year	Focus	Home activities/How can you help your child at home	Useful websites
Music Year05 (Kiko)	To learn how to play the recorder using notes and rests.	 Encourage your child to practice at home, even though there will be squeaking. Be an audience and encourage your child to hold the recorder properly. 	https://www.youtube.com/wa tch?v=eODbol6nsUQ&t=150s
Music Year05 (Sunil)	Learning how to play the "C" Major scale Ascending and Descending	 Let the child practice at home, even though there will be squeaking. Be an audience and encourage your child to hold the recorder properly. 	





AREA OF LEARNING	FOCUS	HOME ACTIVITIES/HOW CAN YOU HELP YOUR CHILD AT HOME	USEFUL WEBSITES
Physical Education Activity -1	Low impact cardio Activity; If you're new to working out, just getting back into the game, or have concerns with joints or injuries, low- impact cardio is a safe and effective method of exercise. Low-impact exercises focus on keeping one foot on the ground and alleviating stress or pressure on your joints.	Talk and Encourage your child to do the following:Proper warm upHip rotationArm rotationsSlow jogging on the spotAlternate toe touchLow impact cardio activity Follow the linkCooldown	Useful sites: Link1: https://www.youtube.com/wat ch?v=jYoQc77CRQs Link2: https://www.youtube.com/wat ch?v=H0c-4nZjIWQ





Activity -2			Link1:
	Plyometrics activity	Talk and Encourage you child to do the following:	https://www.acsm.org/docs/de
		Proper warm up Tuck jump	fault-source/files-for-resource- library/smb-plyometric-
	Plyometrics refer to exercises that link strength with speed of movement to produce power and were first	 Depth jump Star jump Broad jump Jumping jacks 	training-for-children-and- adolescents.pdf?sfvrsn=fcc6705 5_2
	"jump <i>training</i> ."	<u>Cool down</u>	Link 2: https://www.youtube.com/wat ch?v=nlsYjZpoQDQ





Activity -3	Basic yoga for fitness & relaxation		Link 1;
Activity -3	Yoga has innumerable benefits to offer. Let your kid start with the basic poses and realize the beauty of this practice. There are different styles of yoga, including body postures, breathing exercises, and meditation.	 Talk and Encourage your child to do the following: Proper warm up Bridge Pose (Setu Bandha Sarvangasana) Tree Pose (Vrksasana) Cobra Pose (Bhujangasana) Cat Pose (Marjaryasana) Bow Pose (Dhanurasana) Frog Pose (Mandukasana) Butterfly Pose (Baddha Konasana) Cooldown 	https://www.momjunction.co m/articles/easy-and-effective- yoga-poses-for-your- kids 00377906/ Link 2: https://www.youtube.com/wat ch?v=X655B4ISakg





Activity -4	Core exercises for stability and balance Developing core strength is essential for everyday health and well-being, as a strong core protects the spine, reduces back pain, enhances movement patterns, and improves balance, stability and posture. There are many methods for developing core strength,	Talk and Encourage your child to do the following:Proper warm upPlank PoseSide PlankOne Leg Stiff-Legged DeadliftsHigh LungeTuck CrunchesCurtsy SquatCooldown	Link 1: <u>https://www.yogiapproved.co</u> <u>m/yoga/stability-exercises-</u> <u>balance/</u> Link 2 : <u>https://www.youtube.com/wat</u> <u>ch?v=YbMb9DFvarc</u>
	strong core protects the spine, reduces back pain, enhances movement patterns, and improves balance , stability and posture. There are many	 Side Plank One Leg Stiff-Legged Deadlifts High Lunge Tuck Crunches Curtsy Squat 	Link 2 : https://www.youtube.com/wat





Area of	Focus	Home activities/How can you help your child at home	Useful website
learning			



ART

The Winchester School



Family Learning Newsletter -Year 5-October 2020

• To explore different techniques to sketch a portrait.



• To explore different techniques of Australian aboriginal art.



Share and talk about the different ways of drawing a portrait.

Encourage children to sketch portraits using different strategies.

Research on the different techniques to sketch a portrait and Australian aboriginal art.

Talk with your family and ensure the well-being of eachother.

https://www.youtube.com/watch ?v=uXIO6ocidiY

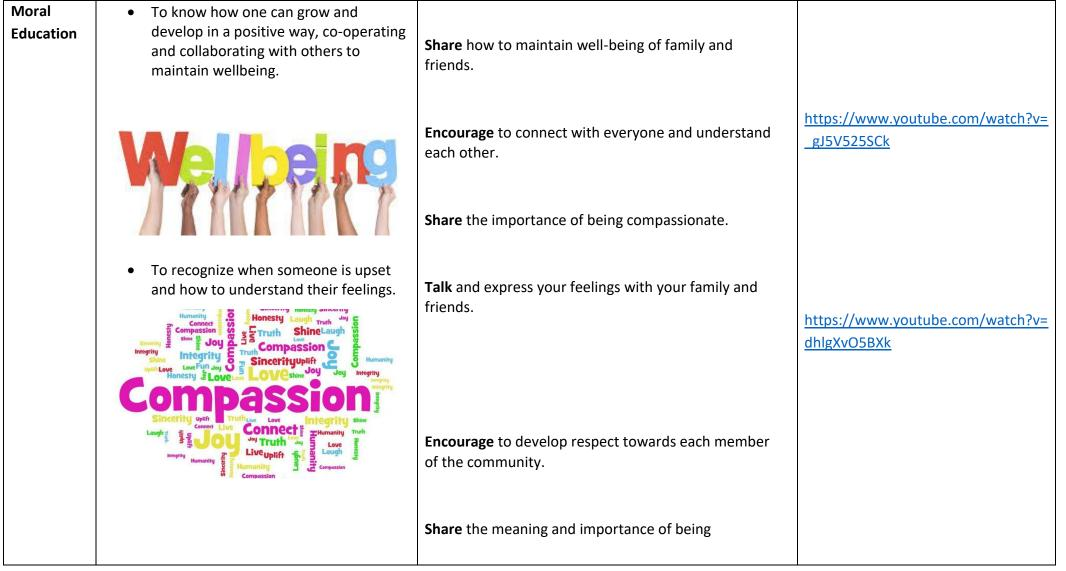
https://www.youtube.com/watch ?v=IRp3sBQ-NFU

https://www.youtube.com/watch ?v=tXxuOF0qMss













	ing newsietter Tear 5 October 207	•
 To explain, and give examples of, the key qualities of compassion, empathy, respect and tolerance. 	respectful.	https://www.youtube.com/watch?v=
RESPECT IS A TWO WAY STREET	Together maintain a relationship which displays respect towards each other.	DmqRNu Wzbc



