

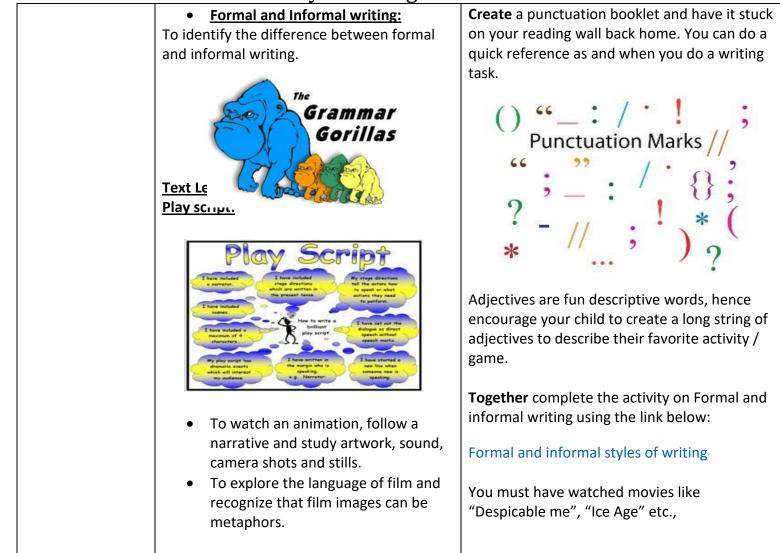


Area of learning	Focus	Home activities/How can you help your child at	Useful websites
		home	
Literacy	 Learning Objective - Spelling: To spell the words with silent letters. 	Talk and Encourage your children to do the following:	Useful sites for grammar:
	Silent letter	Together read the rules of spelling from the basic skills and later the word wall with Silent words. Refer to the chart below.	ARE YOU A SPELLING
	teams word hats, activity shoets, interactive notebook resource, s. BANGT	Words with Silent Letters Silent C Silent G Silent H Silent N Silent P Silent W ascend align ache autumn psychology awry ascent assign anchor columnonia playwright	GENIUSP
	by Asher Stronger Str	crescent benign archeology condemn pseudo sword descend campaign architect damn psychiatrist wrack descent cologne character solerm psychiatry wrangle disciple design chemical Silent T psychotherapy wrapper fascinate feign cholera postle psychotic wrath fluorescent foreign cholera bustle Silent U wreak	Silent letters
	To spell homophones.	miscellaneous resign chorus caste biscuit wreck muscle sign Christmas fasten build wreckage obscene Silent K chrome glisten built wrench scenario knee echo hustle circuit wrest scene knife mechanical jostle disguise wrestle	List of Homophones
	 To spell words that have /i/ sound. To use the suffixes – ant and 	scent knight monarch listen guess wretch scissors knit orchestra mortgage guest wriggle Silent D knob orchid nestle guide wrinkle handkerchief knock scheme rustle guild wrist	i sounds
	-ent. Learning Objective - Punctuation:	sandwich knot school thiste guilty writ Wednesday know stomach trestle guise write Silent M knowledge technical whistle guitar wrong mnemonic knuckle technology wrestle rogue wrote	Suffix - ant and –ent
	Using the colon to introduce list.Clauses	Identify the meaning of 'root words'. Later add	Verb – tenses
		suffix and prefix to the root word. This can be done as a fun activity, with one person telling the	Suffix worksheet
	 Learning Objective - Grammar: <u>Adjectives:</u> To analyse how the use of adjectives can 	root and the other adding suffix and prefix to the root word.	Vocabulary games, Suffixes and Prefixes
L	enhance the sentence.		





Family Learning Newsletter -Year 5-October 2020



Fun brain game on roots of words



Worksheet on regular adjectives

More worksheets on Adjectives



Main Film Genres





 To carry out role play and improvisation, and to create / write dialogues using script conventions. To create a storyboard and select a moment from it to develop a screenplay, using appropriate rules. To make notes and use evidence from across a text to explain events or ideas. Link with Moral Education: UNIT 1: Character and Morality Lesson 1: How do I Respect Others? Lesson: 2 Mercy, Sympathy and Empathy. Lesson: 3 Practising Sympathy and Empathy. To explore a variety of written 	 Discuss initial responses to the film, asking: Did you enjoy it? What did you think it was about? Introduce the key words animation and short, and explain. Can children think of other examples of animation? (e.g. Wallace and Gromit, Shrek) Discuss different lengths and styles. Introduce the key words soundtrack and sound effects. What might the difference be between these in a film? Explain soundtrack as the music accompanying the film, which may be songs or music not specifically made for the film. Explain sound effects as sounds that mimic noises in everyday life (e.g. a door creaking or thunder). Introduce the key phrase film score (music written specifically for the film, often using an orchestra). Brainstorm different types of film (e.g. thriller. 	<image/> <section-header><section-header></section-header></section-header>
	written specifically for the film, often using an	S?
 To explore a variety of written instructions including recipes and the use of formal and informal language. To identify the imperative form of the verb in instructional writing. 	Brainstorm different types of film (e.g. thriller,	





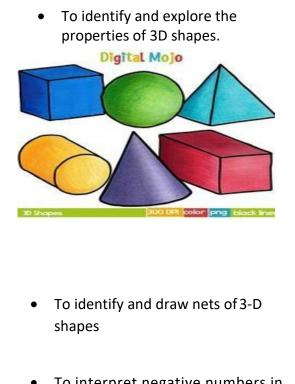
	 To explore in detail the way instructional texts are written for clarity and effectiveness. To revisit the purpose, audience and features of instructions and recipes. 	 Playscript please follow the instructions given below. Encourage your child to write instructions after doing a few activities. E.g. – to wrap a gift/ to make tea/ directions to find their home. Use diagrams and flow charts to write a set of instructions to make a paper plane. Share fun writing sets of instructions with your child such as: how to brush your teeth, how to make a sandwich, how to play a simple party 	We write instructions to explain how to make or do something. We want the reader to be able to follow the instructions and do the task on their own!
		make a sandwich, how to play a simple party game. Discuss the importance of simple sentences and the use of short formal phrases and time connectives (first, then, next, finally). Try out your instructions to see if they work!	
Numeracy	 To add and subtract whole numbers, including using formal written methods and add/subtract numbers mentally and solve addition and subtraction multi-step problems. 	 Share and talk about the amount of money spent on a trip to a supermarket. Ask your child what is the actual cost of items? How does this compare to your estimate? When you pay for the items, will you get change back? Count the change with your child 	






Family Learning Newsletter -Year 5-October 2020





 To interpret negative numbers in context, count forwards and backwards with positive and negative whole numbers, including through zero. to make sure the change is correct.

- **Encourage** your child to relate solid shapes and real life objects like by finding number of faces, edges and vertices. Ask your children to count the number of faces, edges and vertices of each object and make the correct choice. Let them have a look around the house you can spot that are cuboid shaped e.g. Shoebox, cereal boxes, cone - shape like ice cream. Extend it by further asking them to identify the 2Dshape within the 3 D shape
- Encourage them to investigate the open shapes (net) of 3 D objects. Unfold a cardboard box, without showing your child the original box. Ask your child to imagine what the original box looked like.



Addition /Subtraction

addition and subtraction interactive

addition and subtraction with money

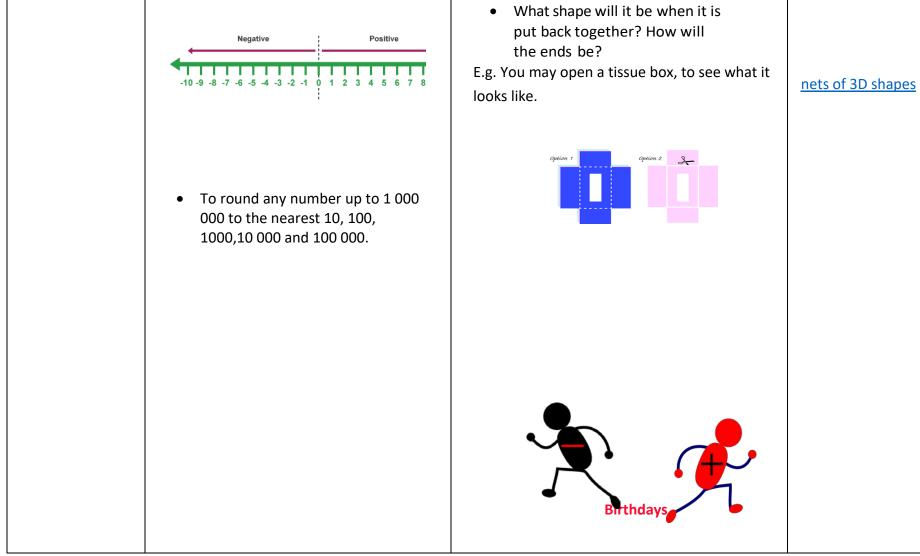
2D & 3D shapes

properties of 2D and 3D shapes

Nets of cube





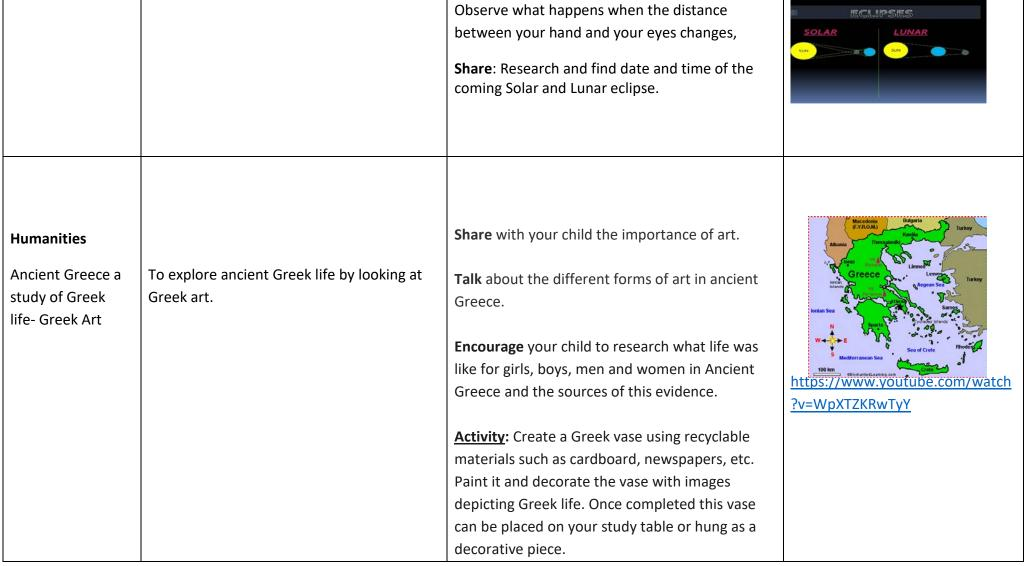






		Chairsenge Voursenn Voursenn Mum and Paul are talking about birthdays. They take Paul's age and double it. Then they	
		add 5. The answer is 35. Mum says this is her age. How old is Paul?	
Science	 The Earth, The Sun and The Moon Describe the movement of the Moon around the Earth and how the shape of moon appear to change during a month (Phases of the Moon). 	 Encourage A visit to a planetarium or observatory with your child. Share: Observe and recognize the change in appearance and shape of the moon during a month. 	Phases Of Moon
	• Explain the occurrence of Solar and Lunar eclipse.	Share : Look at a distant object like a building across the road, try to hide that building by keeping your hand or your finger tip.	<u>Eclipse</u>









	, , , , , , , , , , , , , , , , , , , ,		1
			https://www.lee.k12.nc.us/cms/li b03/NC01001912/Centricity/Dom
			ain/1464/Sparta%20vs%20Athens
		Share with your child how a government is formed.	<u>%20meaning.pdf</u>
Ancient Greece- a study of Greek life and achievements		Talk about the importance of following rules.	
and their influence	To explore the political system of ancient	Share with your child the pros and cons of a	https://d3jc3ahdjad7x7.cloudfront
on the world-	Greece and compare it with other political	political system and how to behave as a	<u>.net/7PTcO7wt7PcG9v9axNkF9NF</u> HH23JBDE7n2OoinW3qcoWssqt.p
democracy	systems of the world.	responsible citizen.	<u>df</u>
		Talk about the different political systems	_
		prevailing in different countries and the sources	
		of their evidence.	
		Share with your child the rights he/she possesses as a citizen.	https://www.ducksters.com/histo ry/ancient greek olympics.php
			<u>https://www.historyforkids.net/a</u> <u>ncient-greek-olympics.html</u>





		Talk about the Olympic Games- when and where	
		will the next Olympic Games be held? What will	
Ancient Greece – a		you be watching together?	
study of ancient			
Greek		Share with your child appropriate information	
achievements and	To explore the Olympic games- modern and	about the ancient Olympic Games, the reasons	
their influence on	ancient.	why they took place and the main features.	
the world- Ancient			
Greece Olympics		Talk about the differences and similarities	
		between the two.	
		Share the similarities and differences between	
		Greece and the U.A.E.	
		Vocabulary: democracy (government by leaders	
		elected by the people), differences, government,	
		harsh, navy, parliament (a group of people that	
		make a country's laws), regime (a system of	
		government) representative, rivals (people who	
		compete with one another), similarities, Olympics	
<u> </u>			





UAE Social Studies.	Weather and Climate: Impact of Landforms and Climate on People To explore the impact of landforms and climate on people.Nature and Wildlife 	 Encourage your child to research Landforms and climate. And the impact of landforms and climate on people. Share The advantages of nature and wildlife. How the environment of the wildlife has been affected due to the change in climate. Talk About the importance of preserving nature and wildlife. Compare and contrast the wildlife and nature of the UAE with that of your home country. 	https://sierra.sitehost.iu.edu/pap ers/2015/Jiao.pdf https://www.nationalgeographic. org/standards/national- geography-standards/15/ https://www.goway.com/travel- information/africa-middle- east/united-arab- emirates/nature-and-wildlife/ https://www.nature.com/scitable /knowledge/library/ethics-of- wildlife-management-and- conservation-what-80060473/
Arabic for Arabs	<mark>وَطَيٰ كُلُّنا نُحِبُّك</mark> أن يحدد التلميذ الفكرة الرئيسة والأفكار الداعمة أن يحول التلميذ حدثًا من أحداث القصة إلى حوارِ	- قراءة القصة وتحديد الفكرة الرئيسة والأفكار الداعمة. - تحديد السمات الداخلية والسمات الخارجية لشخصيات القصة - التمييز بين الحوار الداخلي والحوار الخارجي	الجملة الاسمية والجملة الفعلي <u>ة</u> <u>أنواع الخبر</u> منصة أقرأ بالعربي <u>ة</u>





Arabic for Non Happy occasions: 		<u> </u>		
Arabic for Non Arabs Happy occasions:		أن يحدد التلميذ السمات الداخلية والسمات الخارجية	- مساعدة التلميذ في تلخيص القصة وكتابة نهاية جديدة	
Arabic for Non Arabs Happy occasionsi		-	· · · · ·	ونشستر
 مسأعدة التلميذ في كتابة ملخص للقصة بأسلوبه. مسأعدة التلميذ في كتابة ملخص للقصة بأسلوبه. الكلمات الكلمات التهية بسود بوانديا التهية العربية والتربية الإسلامية الخاص بعدرسة ونشستر ومتابعة التسجيلات الخاصة بالدروس ومشاركتها مع التلميذ المفردات في ضوء فهمه وتوانديا وتدوين ما تعلمه في دفتره وتدوين ما تعلمه في دفتره معكن لولى الأمر اللـخول من خلال الرابط المرفق لموقع قناة الإليات الإليان الإليات الإليان الإليان الإليات الإليات الإليان الإليات الإليات الإليان الإليان الإليان الإليان الإليان الإليات الإليان 			· · · ·	
Arabic for Non Arabs Happy occasions that you can celebrate (birthday- national day-wedding- success) Encourage your child to memorize new vocabulary about the new topic (happy events that you can celebrate (birthday- national day-wedding- success) Encourage your child to memorize new vocabulary about the new topic (happy events that you can celebrate (birthday- national day-wedding- success) Encourage your child to memorize new vocabulary about the new topic (happy events that you can celebrate (birthday- national day-wedding- success) Encourage your child to memorize new vocabulary about the new topic (happy events that you can celebrate (birthday- national day-wedding- success) Encourage your child to memorize new vocabulary about the new topic (happy events that you can celebrate (birthday- national day-wedding- success) Encourage your child to memorize new vocabulary about the new topic (happy events that you can celebrate (birthday- national day-wedding- success) Encourage your child to memorize new vocabulary about the new topic (happy events that you can celebrate (birthday- national day-wedding- success) Encourage your child to memorize new vocabulary about the main expression used to invite or to congratulate or to apology about attending an event. LEARN ARABIC VERBS AND ADJECTIVES Itearn Arabic Writing Birthday gift Arabic yocabulary with meaning and pronunciation (invitation - congratulation card/ apology card with your child (invitation - congratulation - Share some designs of invitation card/ congratulation card/ apology card with your child invitation card/ apology card with your child				
Arabic for Non ArabsHappy occasions: that you can celebrate (bithday- national day-wedding- success) To describe different happy events that you can celebrate (bithday- national day-wedding- success)Encourage your child to memorize new yocabulary abut the new topic (happy events to yact, prices of the source of the sour		أن يحدد التلميذ علاقات التضاد والترادف بين	 مساعدة التلميذ في كتابة ملخص للقصة بأسلوبه. 	
Arabic for Non ArabsHappy occasions: To describe different happy events that you can celebrate (birthday- national day-wedding- success)Encourage your child to memorize new vocabulary about the new topic (happy events that you can celebrate (birthday- national day-wedding- success)Encourage your child to memorize new vocabulary about the new topic (happy events that you can celebrate (birthday- national day-wedding- success)Encourage your child to memorize new vocabulary about the new topic (happy events that you can celebrate (birthday- national day-wedding- success)Encourage your child to memorize new vocabulary about the new topic (happy events that you can celebrate (birthday- national day-wedding- success)Encourage your child to memorize new vocabulary about the new topic (happy events that you can celebrate (birthday- national day-wedding- success)LEARN ARABIC VERBS AND ADJECTIVESTalk to your child about the main expression used to invite or to congratulate or to apology about attending an event.Learn Arabic Writing Arabic grammar for beginners Arabic grammar for beginners Arabic y and pronunciation and pronunciation i need ArabicLearn Arabic Writing Arabic y and pronunciation and pronunciation i need Arabic		الكلمات		
Arabic for Non ArabsHappy occasions: To describe different happy events that you can celebrate (birthday- national day-wedding- success)Encourage your child to memorize new vocabulary about the new topic (happy events to your child about the main expression used to invite or to congratulate or to apology about attending an event.LEARN ARABIC VERBS AND ADJECTIVESArabis• To describe different happy to ro use specific expressions and forms to write about a happy occasion.• To design a letter or a card (invitation – congratulation –• To design a letter or a card (invitation – congratulation –• Talk to your child about the main expression used to invite or a card/ congratulation card/ apology card with your child ind in the maning and pronunciation ind in the maning and pronunciation• Learn Arabic Writing Birthday gift Arabic grammar for beginners Arabic maning and pronunciation ind invitation card/ congratulation card/ apology card with your child ind invitation card/ ind invitation card/ 		أن يتنبأ التلميذ بما سيحدث بعد نهاية القصة	يمكن لولي الأمر الدخول من خلال الرابط المرفق لموقع قناة	
وتدوين ما تعلمه في دفترهالأبياتان يعدد التلميذ الأفكار الرئيسة في الأبياتان يشرح التلميذ الأفكار الرئيسة في الأبياتان يشرح التلميذ الأولىالبديمية في الأبياتالبديمية في الأبياتالمادة <th></th> <th>نشيد اليوم نسود بوادينا</th> <th>اللغة العربية والتربية الإسلامية الخاص بمدرسة ونشستر</th> <th></th>		نشيد اليوم نسود بوادينا	اللغة العربية والتربية الإسلامية الخاص بمدرسة ونشستر	
Arabic for Non Arabs Happy occasions:		أن يفسر التلميذ المفردات في ضوء فهمه	ومتابعة التسجيلات الخاصة بالدروس ومشاركتها مع التلميذ	
Arabic for Non Arabs Happy occasions: • To describe different happy events that you can celebrate (birthday- national day-wedding- success) • To use specific expressions and forms to write about a happy occasion. Encourage your child to memorize new vocabulary about the new topic (happy events that you can celebrate (birthday- national day-wedding- success) LEARN ARABIC VERBS AND ADJECTIVES • To describe different happy events that you can celebrate (birthday- national day-wedding- success) Encourage your child to memorize new vocabulary about the new topic (happy events that you can celebrate (birthday- national day-wedding- success) LEARN ARABIC VERBS AND ADJECTIVES • To design a letter or a card (invitation – congratulation – Talk to your child about the main expression used to invite or to congratulate or to apology about attending an event. Learn Arabic Writing Birthday gift Arabic grammar for beginners Arabic vocabulary with meaning and pronunciation I.Read Arabic		للأبيات	وتدوين ما تعلمه في دفتره	
Arabic for Non ArabsHappy occasions: To describe different happy events that you can celebrate (birthday- national day-wedding- success)Encourage your child to memorize new vocabulary about the new topic (happy events that you can celebrate (birthday- national day-wedding- success)Encourage your child to memorize new vocabulary about the new topic (happy events that you can celebrate (birthday- national day-wedding- success)Encourage your child to memorize new vocabulary about the new topic (happy events used to invite or to congratulate or to apology about attending an event.LEARN ARABIC VERBS AND ADJECTIVES0To design a letter or a card (invitation - congratulation -Talk to your child about the main expression used to invite or to congratulate or to apology about attending an event.Learn Arabic Writing Birthday gift Arabic grammar for beginners Arabic vocabulary with meaning and pronunciation I Read Arabic		أن يحدد التلميذ الأفكار الرئيسة في الأبيات		
Arabic for Non Happy occasions: it yet, utsque the pack it yet, and the pa		أن يشرح التلميذ الأبيات شرحًا وافيًا		
Arabic for Non ArabsHappy occasions:Encourage your child to memorize new vocabulary about the new topic (happy events that you can celebrate (birthday- national day-wedding- success)Encourage your child to memorize new vocabulary about the new topic (happy events that you can celebrate (birthday- national day-wedding- success)Encourage your child to memorize new vocabulary about the new topic (happy events used to invite or to congratulate or to apology about attending an event.LEARN ARABIC VERBS AND ADJECTIVES0To describe different happy events that you can celebrate (birthday- 		أن يحدد التلميذ الصور الجمالية والمحسنات		
Arabic for Non ArabsHappy occasions:Encourage your child to memorize new vocabulary about the new topic (happy events that you can celebrate (birthday- national day-wedding- success)Encourage your child to memorize new vocabulary about the new topic (happy events that you can celebrate (birthday- national day-wedding- success)Encourage your child to memorize new vocabulary about the new topic (happy events used to invite or to congratulate or to apology about attending an event.LEARN ARABIC VERBS AND ADJECTIVES0To describe different happy events that you can celebrate (birthday- national day-wedding- success)Talk to your child about the main expression used to invite or to congratulate or to apology about attending an event.Learn Arabic Writing Birthday gift Arabic yocabulary with meaning and pronunciation congratulation - congratulation -		البديعية في الأبيات		
Arabic for Non Happy occasions: it jugate intervention in the problem intervention interventintervention intervention interventervention in				
Arabic for Non ArabsHappy occasions:Encourage your child to memorize new vocabulary about the new topic (happy events that you can celebrate (birthday- national day-wedding- success)Encourage your child to memorize new vocabulary about the new topic (happy events that to your child about the main expression used to invite or to congratulate or to apology about attending an event.LEARN ARABIC VERBS AND ADJECTIVESArabsTo describe different happy events that you can celebrate (birthday- national day-wedding- success)Talk to your child about the main expression used to invite or to congratulate or to apology about attending an event.Learn Arabic Writing Birthday giftTo design a letter or a card (invitation - congratulation -Share some designs of invitation card/ congratulation card/ apology card with your childArabic I Read Arabic				
Arabic for Non Arabs Happy occasions: Encourage your child to memorize new vocabulary about the new topic (happy events that you can celebrate (birthday- national day-wedding- success) Encourage your child to memorize new vocabulary about the new topic (happy events LEARN ARABIC VERBS AND ADJECTIVES • To describe different happy events that you can celebrate (birthday- national day-wedding- success) • Talk to your child about the main expression used to invite or to congratulate or to apology about attending an event. Learn Arabic Writing Birthday gift Arabic grammar for beginners Arabic vocabulary with meaning and pronunciation I Read Arabic				
Arabs To describe different happy events that you can celebrate (birthday-national day-wedding- success) vocabulary about the new topic (happy events ADJECTIVES • To use specific expressions and forms to write about a happy occasion. • To design a letter or a card (invitation – congratulation – • To design a letter or a card (invitation – congratulation – • Share some designs of invitation card/ apology card with your child • Invitation – congratulation –		C -		
Arabs To describe different happy events that you can celebrate (birthday-national day-wedding- success) vocabulary about the new topic (happy events ADJECTIVES • To use specific expressions and forms to write about a happy occasion. • To design a letter or a card (invitation – congratulation – • To design a letter or a card (invitation – congratulation – • Share some designs of invitation card/ apology card with your child • Invitation – congratulation –				
that you can celebrate (birthday- national day-wedding- success) Talk to your child about the main expression used to invite or to congratulate or to apology forms to write about a happy occasion. Learn Arabic Writing Birthday gift • To design a letter or a card (invitation - congratulation - Share some designs of invitation card/ congratulation card/ apology card with your child Anabic vocabulary with meaning and pronunciation			Encourage your child to memorize new	LEARN ARABIC VERBS AND
national day-wedding- success)Talk to your child about the main expressionLearn Arabic Writing• To use specific expressions and forms to write about a happy occasion.used to invite or to congratulate or to apology about attending an event.Birthday gift• To design a letter or a card (invitation - congratulation -Share some designs of invitation card/ apology card with your childArabic vocabulary with meaning and pronunciation• It is the tot invite or to congratulation -Share some designs of invitation card/ apology card with your childI Read Arabic	Arabs	,	vocabulary about the new topic (happy events	ADJECTIVES
 To use specific expressions and forms to write about a happy occasion. To design a letter or a card (invitation - congratulation card/ apology card with your child To use specific expressions and used to invite or to congratulate or to apology about attending an event. Birthday gift Arabic grammar for beginners Arabic vocabulary with meaning Congratulation card/ apology card with your child 		that you can celebrate (birthday-		
forms to write about a happy occasion. about attending an event. Arabic grammar for beginners Arabic vocabulary with meaning • To design a letter or a card (invitation - congratulation - Share some designs of invitation card/ apology card with your child and pronunciation • Invitation - congratulation - Congratulation card/ apology card with your child I Read Arabic				Learn Arabic Writing
occasion. Arabic vocabulary with meaning • To design a letter or a card (invitation - congratulation - Share some designs of invitation card/ congratulation card/ apology card with your child Arabic vocabulary with meaning and pronunciation		 To use specific expressions and 	used to invite or to congratulate or to apology	<u>Birthday gift</u>
To design a letter or a card (invitation – congratulation – Share some designs of invitation card/ congratulation card/ apology card with your child IRead Arabic		forms to write about a happy	about attending an event.	Arabic grammar for beginners
(invitation – congratulation – congratulation card/ apology card with your child I Read Arabic		occasion.		Arabic vocabulary with meaning
		 To design a letter or a card 	Share some designs of invitation card/	and pronunciation
apology) about a happy event. to help them distinguish between them.		(invitation – congratulation –	congratulation card/ apology card with your child	I Read Arabic
		apology) about a happy event.	to help them distinguish between them.	





	 To express their opinion in different happy events. To analyse a text about the happy events. To create a paragraph about happy events. 	Go through the links on the Arabic YouTube channel so that you can help your child learn more at home about the topic.	<u>Arabic and Islamic YouTube</u> <u>Channel</u>
Islamic for Arab	سورة الأعلى أن يستنتج فضل ذكر الله والاستغفار. أن يقارن التلميذ بين نعيم الدنيا ونعيم الآخرة. أن يستنتج التلاميذ دور الرسول في تبليغ دعوة الله للناس كافة . أن يميز التلاميذ أحداث خروج المسلمين من مكة. أن يبدي رأيه التلاميذ رأيهم في هجرة المسلمين إلى الحبشة. أن يبين التلاميذ قيمة الصبر من حياة الرسول -صلى الله عليه وسلم أن يقتدي التلاميذ بصبر الرسول-ص	مساعدة التلميذ في حفظ سورة الأعلى من خلال الشبكة المعلوماتية . مساعدة التلميذ في البحث عن أحاديث توضح أهمية ذكر الله والاستغفار. وأثر ذلك على كل من مكة والحبشة. تشجيع التلميذ على العمل الصالح في حياته اليومية. مساعدة التلميذ في البحث عن آيات قرآنية وأحاديث توضح قيمة الصبر في الإسلام. يمكن لولي الأمر الدخول من خلال الرابط المرفق لموقع قناة اللغة العربية والتربية الإسلامية الخاص بمدرسة قنام اللغة العربية والتربية الإسلامية الخاص بمدرسة مع التلميذ وتدوين ما تعلمه في دفتره المدرسي.	<u>سورة الأعلى - المصحف المعلم</u> <u>النجاشي ملك الحبشة يحكم بين عقائد</u> <u>المسلمين واتهامات المشركين</u> <u>الصبر</u> قناة اللغة العربية والتربية الإسلامية بمدرسة <u>ونشستر</u>



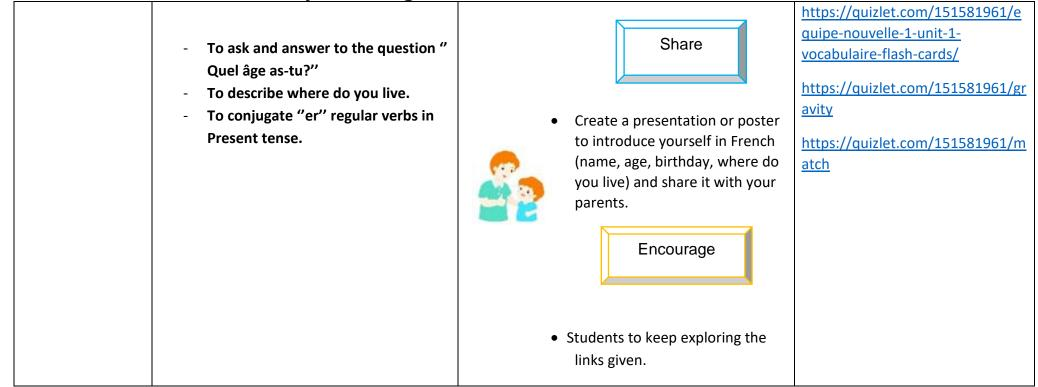


Islamic non-Arab	 Surat AL-Infitar . (1-19) To find out the signs of the Day of Judgement. To count some of Allah's blessings upon man. To compare between the righteous and the wicked on the Day of Judgement. Calling (Da'wah) the People of Ta'if to Islam. To explain the patience and determination the Prophet (P-B-U-H) show during the events of calling the people of Ta'if. 	 Help your child to memorize the verses of surat Al-Infitar from 1- 19 Share with your child the themes of the Surah. Talk with your child about the goal of prophet Mohamed of Colling the people of Ta'if. Explain to your child the patience that prophet show during the events of calling the people of Ta'if. Go through the links on the Arabic and Islamic YouTube channel so that you can help your child learn more at home about the topic. 	Surat Al Infitar Taif Visit Arabic and Islamic YouTube Channel
French	Unit 1: Je me presente	 Talk Ask your child to create a conversation to present themselves in French. 	https://www.youtube.com/watch ?v=RYDdP9GZLao https://www.youtube.com/watch ?v=OhSSwiimyPc https://www.youtube.com/watch ?v=5DarS8y_zrM









ICT	TOPIC : Spread Sheets	Together-	
	LEARNING OBJECTIVES:	 Discuss about different ideas for a business. Discuss about costs and Income. 	





 To use a Spreadsheet to manage a business. To work independently in MS Excel using Spreadsheet skills. 	 Café: What recipes would you make? Choose a recipe you like? How much would it cost to make this recipe? How many portions would your recipe make? How much would you sell each portion for? Bead Jewellery: What jewellery would 	http://www.primaryresources.co.uk /ict/ict2.htm https://youtu.be/vX-ta61I5Cc
	 bedd Sewenery: what jewenery would you make? Think of a design for a bracelet or necklace How much would the materials cost? How long would it take to make? 	https://www.tes.com/teaching- resource/excel-spreadsheet-build- up-activity-6289650
	 How hong would it take to make ! How much would you sell the jewellery for? 	http://www.bbc.co.uk/keyskills/it/le vel2/module4/1.shtml





Year	Focus	Home activities/How can you help your child at home	Useful websites
Music Year05 (Kiko)	To learn how to play the recorder using notes and rests.	 Encourage your child to practice at home, even though there will be squeaking. Be an audience and encourage your child to hold the recorder properly. 	https://www.youtube.com/wa tch?v=eODbol6nsUQ&t=150s
Music Year05 (Sunil)	Learning how to play the "C" Major scale Ascending and Descending	 Let the child practice at home, even though there will be squeaking. Be an audience and encourage your child to hold the recorder properly. 	





AREA OF LEARNING	FOCUS	HOME ACTIVITIES/HOW CAN YOU HELP YOUR CHILD AT HOME	USEFUL WEBSITES
Physical Education Activity -1	Low impact cardio Activity; If you're new to working out, just getting back into the game, or have concerns with joints or injuries, low- impact cardio is a safe and effective method of exercise. Low-impact exercises focus on keeping one foot on the ground and alleviating stress or pressure on your joints.	Talk and Encourage your child to do the following:Proper warm up• Hip rotation• Arm rotations• Slow jogging on the spot• Alternate toe touchLow impact cardio activity Follow the linkCooldown	Useful sites: Link1: https://www.youtube.com/wat ch?v=jYoQc77CRQs Link2: https://www.youtube.com/wat ch?v=H0c-4nZjIWQ





Activity -2			Link1:
	Plyometrics activity	Talk and Encourage you child to do the following:	https://www.acsm.org/docs/de
		Proper warm up	fault-source/files-for-resource-
		 Tuck jump 	library/smb-plyometric-
	Plyometrics refer to exercises that link	Depth jump	training-for-children-and-
	strength with speed of	Star jump	adolescents.pdf?sfvrsn=fcc6705
	movement to produce	Broad jump	<u>5 2</u>
	power and were first	 Jumping jacks 	
	known simply as	<u>Cool down</u>	Link 2:
	"jump training."		https://www.youtube.com/wat
			<u>ch?v=nlsYjZpoQDQ</u>









Core exercises for stability and balance Talk and Encourage your child to do the following: Link 1: Developing core strength is essential for everyday health and well-being, as a strong core protects the spine, reduces back pain, enhances movement patterns, and improves balance, stability and posture. Plank Pose Link 2: Methods for developing core strength, as well as various pieces of equipment that assist in that development. There are many Tuck Crunches Link 2: Methods for development. Cooldown Cooldown Link 3: Link 2:	<u>ses-</u>	
---	-------------	--





Area of	Focus	Home activities/How can you help your child at home	Useful website
learning			



ART

The Winchester School



Family Learning Newsletter -Year 5-October 2020

• To explore different techniques to sketch a portrait.



• To explore different techniques of Australian aboriginal art.



Share and talk about the different ways of drawing a portrait.

Encourage children to sketch portraits using different strategies.

Research on the different techniques to sketch a portrait and Australian aboriginal art.

Talk with your family and ensure the well-being of eachother.

https://www.youtube.com/watch ?v=uXIO6ocidiY

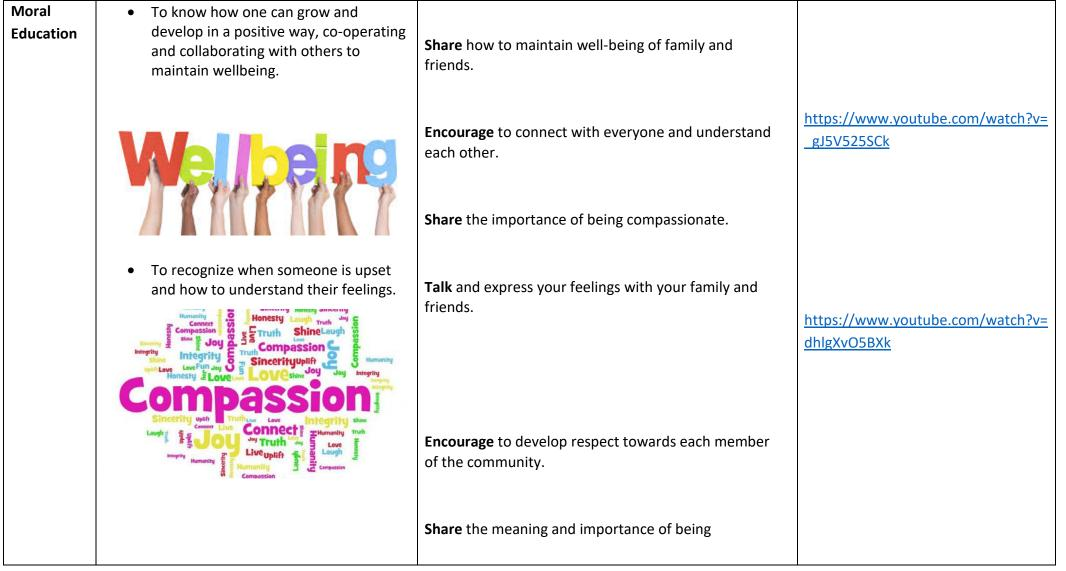
https://www.youtube.com/watch ?v=IRp3sBQ-NFU

https://www.youtube.com/watch ?v=tXxuOF0qMss













 To explain, and give examples of, the 	respectful.	
key qualities of compassion, empathy, respect and tolerance.		https://www.youtube.com/watch?v=
	Together maintain a relationship which displays respect towards each other.	<u>DmqRNu Wzbc</u>
RESPECT		
IS A TWO WAY		
STREET		



