





_	200	· · · · · · · · · · · · · · · · · · ·			
Area	of	Focus	Home activities / How can you help your child at ho	me l	Useful Website
learnin	g				
Literacy	/	Link to Moral Education: Character And Morality- Consideration For Other's Feelings and Cooperation	Explore the following questions with your children: How can we show thoughtfulness and conside towards others?	eration	Recounts.ppt
		Non Fiction Recounts:	How might our actions affect those around us?	_	Homophone Games
		Newspaper/Magazines Spelling:	Discuss: How do you feel when you are kind to some How do you feel when someone is unkind to		Recount Writing
		 To read and spell words using phonic / spelling knowledge. 	Recount any such event or time of your life where you	u have	Recounts /
		To spell regular verb endings.To distinguish between spelling and	done an act of kindness. Share how you felt.	-	Watch Recounts
		meanings of common homophones.	group?		Read Recounts
	Grammar: To identify the use of the first person and past tense verbs. Practice spellings regularly by LOOK, SAY, COVER, WRI and CHECK strategy. You can use graphics and contextual knowledge to devel the spelling abilities of your child. For e.g Ask them		evelop	Writing A Recount Title Orientation	
		Recounts can be written in the first or third person. This tells the reader who is telling the story. First Person	come across while in school or travelling in a bus. Regular and Irregular Verbs Come across while in school or travelling in a bus. Description Desc	Examples walk > walked blay > played like > like liked move > moved arrry - carried study > studied blan > planned stop > stopped	Events in Order Ending A Personal Opinion



Year 4 Family Learning Newsletter March 2021









Punctuation:

• To use basic punctuations to mark grammatical boundaries like commas and quotation marks.



Way Way	stairs stairs	flower for the second second	bored	one references
weigh]	stares	flour	board board	Won won
hair hair	SON SOCIAL SANDONS	8 eight	deer	B eye
hare	# SUN	ate at the transaction	dear	I I
feat feat	forth to the transfer to the t	hear	hole	groan
feet]	4th fourth	here	whole	grown
knight	mail	Sew Sew	waist waist	write
night	male male	? 50	Waste	right

TEXT LEVEL:

- To analyse and identify the features of a recount text.
- To explore the language features of a recount text.
- To read and discuss the concept of fact and opinion in recounts and newspaper articles.

To write a newspaper style report.

Practice writing short paragraphs reporting events in school using correct punctuation. Encourage your child to read newspaper articles and highlight speech marks.

Ask them to find 'ed' ending words used in the daily newspaper headlines.

Let them to find the difference between a newspaper article and a storybook.

Encourage your child to practice writing a recount text using past tense, first person (I, we...), third person (she, he , they...)


What is a recount?

Encourage your child to read newspaper articles.

While you read simple articles in newspapers and ask questions like who, what, where, when. ENCOURAGE your child to look out for the answers.

SHARE the concepts of fact and opinion with your child. And identify examples for each in a newspaper report.

Cut out newspaper articles and highlight words and phrases that are based on facts and opinion.





*Diary ❖Personal tone ◆Example ♦Rhetorical question *Exclamation mark *Self reflection ◆Extract ♦Short sentence ◆Features *Soldier *Paragraph ❖Technique

❖Traumatic

◆Past tense





3day talk share encourage

[,]		real frailing	Learning Newsletter March 2021	
				I
Area	of	Focus	Home activities/How can you help your child at	Useful website
learning			home	



Year 4 Family Learning Newsletter March 2021

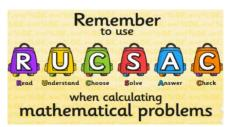






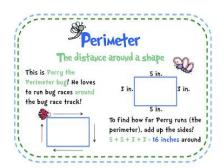
Numeracy

To solve one-step and twostep word problems involving



Time.

To calculate the perimeter and solve problems in real life context.



Talk to your child about the use of reading time in real life and its importance.

Tell and read time from both a digital and an analogue clock.

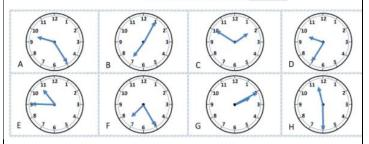
Share some cutouts of the analogue clock and ask your children to match it with the digital clock. **Encourage** them arrange these mixed up times in the correct order starting from the earliest.

Talk to your child about finding perimeter of the floor squared tiles or anything similar. Share creative ideas to find perimeter in real life situation examples like find the perimeter when putting up Christmas lights around the house or fencing the backyard garden.

Challenge:

- I am between 2:00 and 11:00.
- · My hour is an even number.
- · My minute hand is more than halfway round the clock
- I am 10 minutes away from an o'clock time.

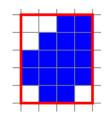
What time am I?



Time



Perimeter



I-Pad applications:

Time





3day





Area fo	r Focus	Activities	Useful Websites/Apps
learning			
Science	States of Matter		<u>Dissolving experiment</u>
	Investigate to study the behaviour	Talk about different solids that	Soluble and insoluble materials
	of different types of solids and liquids in water.	dissolves in water. Sand does not	Surface area and evaporation
	• Investigate to explore the factors		<u>Factors affecting evaporation</u>
	 which affect the rate of evaporation of water. To explore the relationship between surface area/heat and 	how different factors affect rate of dissolving.	
	the rate of evaporation of water	Talk about the various factors that affect the rate at	
		which a liquid evaporates. E.g.: surface area, wind,	Water cycle
		heat.	An animation on the Water cycle.
	To explore the Water cycle.	Share about how these properties can be investigated. E.g.: Why do clothes dry faster when it is windy, or how clothes kept in shade take longer to dry then those exposed to the Sun.	Independent activity: What sort of clouds are visible in the sky today? Clouds can be many shapes and colours – the type of weather
		Encourage them to initiate a few enquires on the properties of matter.	associated with each type of cloud is different too.
		Talk about the importance of the Water cycle.	Children can look at Clouds
		Share how there is dew formation on the cars during the night, ask them to relate it to any other situations, like – ice cream or juice cans removed from the fridge and left out for some time have water droplets.	to discover more.





Year 4 Family Learning Newsletter March 2021

Encourage them to read and find information on the Water cycle and the processes involved in it.

Area of learning	Focus	Home activities/How can you help your child at home	Useful website
Arabic for Arabs	ياسمين وزهرة دوار الشمس أن يحدد التلميذ الفكرة الرئيسة والأدلة الداعمة لها أن يحلل التلميذ بنية النصوص الأدبية وعناصرها الفنية. أن يحدد التلميذ عناصر القصة. أن يوضح التلميذ دور الرسم في إبراز الشخصيات. أن يميز التلميذ بين الحوار الداخلي والخارجي. أن يقارن التلميذ بين حكايات من ثقافات مختلفة. أن يقارن التلميذ أركان جملة وأخواتها أن يحدد التلميذ أركان جملة وأخواتها أن يضبط التلميذ إعراب إن وأخواتها أن يضبط التلميذ إعراب إن وأخواتها	* مساعدته في جمع شواهد عن إنّ وأخواتها . * استخدام بعض الألعاب التعليمية للمساعدة على فهم جملة إنّ . * مساعدته في كيفية الإلقاء . * مساعدته في التمييز بين النصوص الأدبية . يمكن لولي الأمر الدخول من خلال الرابط المرفق لموقع قناة اللغة العربية والتربية الإسلامية الخاص بمدرسة ونشستر ومتابعة التسجيلات الخاصة بالدروس ومشاركتها مع التلميذ وتدوين ما تعلمه في دفتره المدرسي.	ياسمين وزهرة دوار الشمس إن وأخواتها منصة أقرأ بالعربية قناة اللغة العربية والتربية الإسلامية بمدرسة ونشستر
Arabic for Non-Arabs	Famous characters To describe the famous characters in sentences. To compare between different characters. To use the simile style correctly. To create a paragraph about the famous characters. To express the opinion in famous characters.	In every lesson, we provide the students with new words with their meanings to help your child memorize and use in sentences of his/her own. -Ask your child to speak about his favorite characters. - Go through the links on the Arabic YouTube channel so that you can help your child learn more at home about the topic.	Learn Arabic Writing I Read Arabic Arabic and Islamic YouTube Channel





L 2		Learning Newsletter Waren 2021	
Islamic for Arabs	سورة الانشقاق أن يوضح الطالب المعنى الإجمالي للسورة. أن يلتزم الطالب آداب التلاوة. أن يعدد الطالب أحداث يوم القيامة الرفق أن يوضح الطالب صور الرفق. ان يدلل الطالب على فضل الرفق. ميامي لربي أن يدلل الطالب على فضل الصوم. أن يعدد الطالب آداب الصوم.	بساعد ولي الأمر التلميذ في - حفظ السورة من خلال المصحف المعلم تشجيع الطالب على الرفق مع الكائنات توضيح فضل الصوم وآدابه. يمكن لولي الأمر الدخول من خلال الرابط المرفق لموقع قناة اللغة العربية والتربية الإسلامية الخاص بمدرسة ونشستر ومتابعة التسجيلات الخاصة بالدروس ومشاركتها مع التلميذ وتدوين ما تعلمه في دفتره المدرسي.	سورة الانشقاق الرفق قناة اللغة العربية والتربية الإسلامية بمدرسة ونشستر
Islamic for Non-Arabs	Learning and knowledge 1- To explain the importance of learning and knowledge. 2- To infer the value of learning and knowledge and their effect of individual and society. Fasting 1- To clarify the concept of fasting. 2- To explain the virtues of fasting.	 Share with your child the importance of learning and knowledge in Islam. Share your child the value of learning and knowledge and their effect of individual and society. Speak with your child about the concept of fasting. Talk with your child the virtues of fasting. Talk with your child the virtues of fasting. through the links on the Arabic YouTube channel so that you can help your child learn more at home about the topic. 	Importance Of Knowledge In Islam HOW TO COME CLOSER TO ALLAH IN RAMADAN Arabic and Islamic YouTube Channel





Area of	Focus	Home activities/How can you help your child at	Useful Websites
Learning		home	
Humanities	Anglo Saxons		
	 To discuss why and when the Anglo Saxons invaded Britain. 	Talk to your child about the Anglo Saxons and their origin.	http://www.bbc.co.uk/schools/pri maryhistory/anglo_saxons/who were_the_anglo-saxons/
	 To explore how the Anglo- Saxons have influenced Britain through some of the place names they established. 	Encourage your child to research about how Anglo Saxons have influenced the place names in Britain.	https://www.bbc.com/culture/article/20160309-why-does-britain-have-such-bizarre-place-names

Area of Learning	Focus	Home activities/How can you help your child at home	Useful Websites
UAE Social Studies	1. A New Invention	Encourage your child to research about any new invention.	Vocabulary: Invention
	2. Developments in Transportation - Virtual Tour	Share with your child new and old ways of transportation and think about what it would be like to travel to space.	Museum on transportation https://www.youtube.com/watch ?v=tjo4ZDARzE8





Area for learning	Focus	Activities	Useful websites
French	1- la famille -To identify my family members in French.	-Encourage your child to create a presentation about family . 2) -To use opinion and adjectives to describe my familyThis topic will help you child to express your opinions in French and will help to improve your writing .	1) Ma famille by Alain Le Lait https://quizlet.com/4341069/ma- famille-flash-cards/

Area of learning	Focus	Home activities/How can you help your	Useful websites
		child at home	





ICT	To define a cell in a spreadsheet.	Organizing skill, reasoning.	Office 365
Microsoft Excel	To enter the data and modify the spreadsheet. Adding and deleting rows and columns. To perform sorting operation.	Encourage your child to create a data table for organizing an event. Or prepare a time table for yourself.	X Excel
	Applying different formulas to the cell in the spreadsheet.	Create a graph based on the data entered.	https://www.youtube.com/watch ?v=rwbho0CgEAE









Area of learning	Focus	Home activities/How can you help your child at home	Useful websites
Physical Education	Paper Fitness Workout: Develop knowledge and understanding for identifying own strengths and areas to improve, based on components of fitness. Physical Fitness: Catching Physical fitness is one's ability to execute daily activities with optimal performance, endurance, and strength with the management of disease, fatigue, and stress and reduced	Talk and Encourage the children to do the following: Components of Fitness Health-Related Strength Flexibility CARDIOVASCULAR ENDURANCE MUSCULAR ENDURANCE ENDURANCE Skill-Related AGILITY SPEED Reaction Time	<pre>https://www.youtube.com/wat ch?v=gkKBmhE7YVk&t=222s https://www.youtube.com/wat ch?v=v3kTUdWM7U4&t=154s https://www.youtube.com/wat ch?v=e_r62X1jYmU https://www.youtube.com/wat</pre>
	sedentary behavior. Fun Activities: Physical Fitness: Throwing Physical fitness is one's ability to	POWER COORDINATION One hand, two hands, High catch, Low catch, Sit	ch?v=sslzYTq6ZOI https://www.youtube.com/wat ch?v=abYGXavbCD4
	execute daily activities with optimal performance, endurance, and strength with the management of disease, fatigue, and stress and reduced sedentary behavior.	and Catching Kneel down and catching. Laydown and catching.	https://www.youtube.com/wat ch?v=o_RGP8VmNoo https://www.youtube.com/wat ch?v=IRkNsh8tvaY https://www.youtube.com/wat ch?v=sUErf5qPNJI



Year 4 Family Learning Newsletter March 2021



Physical Fitness: Striking

Focus is on to assess their Physical fitness abilities in endurance, flexibility, coordination, strength, balance etc.



Talk and Encourage the children to do the

- and nondominant.
- Throw on an object
- Throw on the basket
- Jump and throw
- **Under arm throw**
- Over arm throw.

https://www.youtube.com/wat ch?v=KrLnJVErsT0

https://www.youtube.com/wat ch?v=jBZuX6JvLHI

https://www.youtube.com/wat ch?v=k-S1w0xxWXI



Talk and Encourage the children to do the following:

One hand strike Two hand strike Strike with note book **Striking with** notebook Tapping with right and left hand **Tapping with alternate hand Tapping with notebook**







Area of Learning	Focus	Home activities/How can you help your child at	Useful Websites
		home	
Music Year04 (Kiko)	Learning how to play the recorder using notes	 Let the child practice at home, even though there will be squeaking. Be an audience. But better also check if the child is holding the recorder properly. Download the files I emailed last January for your child's easy reference You can also try asking about the kinds of notes 	https://www.youtube.com/watch?v=qF8HVQ96McQ&t=25s
Music Year04 (Sunil)	Learning how to play the recorder using notes followed by "Every night in my dreams"	 Let the child practice at home, even though there will be squeaking. Be an audience. But better also check if the child is holding the recorder properly. 	