







Area of	Focus	Home activities/How can you help your child at home	Useful website
Learning			
Literacy	Spelling	Chara with your shild a fave words that accords life but and	spelling game
	To use words with the /i/ sound spelt 'ei' after 'c'.	Share with your child a few words that sounds /i/ but spelt 'ei' and 'c'. Have a discussion on the difference in the way the word is pronounced and its real spelling. Talk about the strategies to learn the word and spell them accurately using the note book.	<u>anagram</u>
	To spell homophones and near homophones.	Encourage your child to recognize homophones. They are words that have the same sound but different meanings and different spellings. Some homophone pairs can be told	homophones game
	Punctuation	apart because one of the words is a verb and the other one is a noun. Eg :- advice –noun, advise - verb	
	To analyze and understand the use of hyphens.	Talk about the Hyphens' main purpose which is to glue words together. To share with the children that we hyphenate two or more words and make them into a	Period Outside Phair Pha
	To use punctuation mark accurately in complex sentences.	compound adjective or noun. Eg:- an off- campus apartment, state-of-the-art design. Ask the children to identify the use of hyphen from the text.	punctuation game
		Encourage your child to use comma, colon and semicolon. Show simple sentences from various books/ magazines/	use of punctuation









Family Learning Newsletter -Year 6- April 2021

Grammar

To investigate the use of passive voice.

To investigate connecting words and phrases.

newspapers for better understanding. Now write simple sentences on sentence strips and encourage your child to join the sentences meaningfully using appropriate punctuation.

Talk to your child that we say a verb is in the passive voice when the subject of the sentence is acted on by the verb. The places of subject and object in sentence are inter-changed in passive voice. Eg:- A song is sung by him.

Share with your child the use of connectives. They are joining words, and are used to connect phrases together into longer sentences.

Encourage your child to use connectives to improve the flow of their writing.

passive voice

passive voice board game



Journalistic Writing

To analyse the importance of newspaper. They can identify the different forms of journalistic media.

To use the writing techniques to write an effective lead paragraph.

Encourage the children to explore the news from different newspapers. Discuss with them the language and the way the news articles are arranged.

Share with the children the effectiveness of writing a lead paragraph and the relevance of the headline to make it appealing to the reader.

writing fun

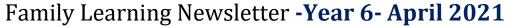
fun games

writers workshop

writers- workshop







To analyse the layout of a newspaper and prepare a newspaper.

To analyse the features of a good newspaper article and prepare an article.

To organise non-fictional paragraphs to create a balanced newspaper article.

To select appropriate forms and present information according to audience and purpose.

To create a tabloid newspaper article.

To plan and compose a balanced newspaper article.

Moral Education Link

Unit- Character and Morality

Topic- People coming to and settling in the UAE.

- Charity, sympathy and generosity.

Share with your child cut outs of paragraphs from a news article in jumbled form, now read, discuss and together try to organise the events in the sequence. Analyse and discuss on why the paragraphs should have sequence, details to be included in different paragraphs and the structural layout.

Encourage the child to explore articles presented in the newspaper in different sections. Together discuss and identify the various sections of the newspaper and how the language is used to present ideas catering to the audience. Eg:- political, business, tabloid, advert.

Talk to your child and discuss the different types of articles presented in a Tabloid. Now explore a tabloid and analyse the language and its structural layout. Elicit from the child the style of language employed by the writer to grab the audience. Talk about the organizational features.

Encourage your child to talk about a relevant matter that they would like to reflect on and want to be conveyed to a mass audience. Discuss and jot down details that need to be included in the article. Eventually help the child to compose balanced news article with appropriate language.

Talk to your child about what it might mean to be a good person (while being aware that there are different ways of defining a 'good person')

time4 writing

News paper

Interactive writing game

Newspaper story format

Newspaper writing

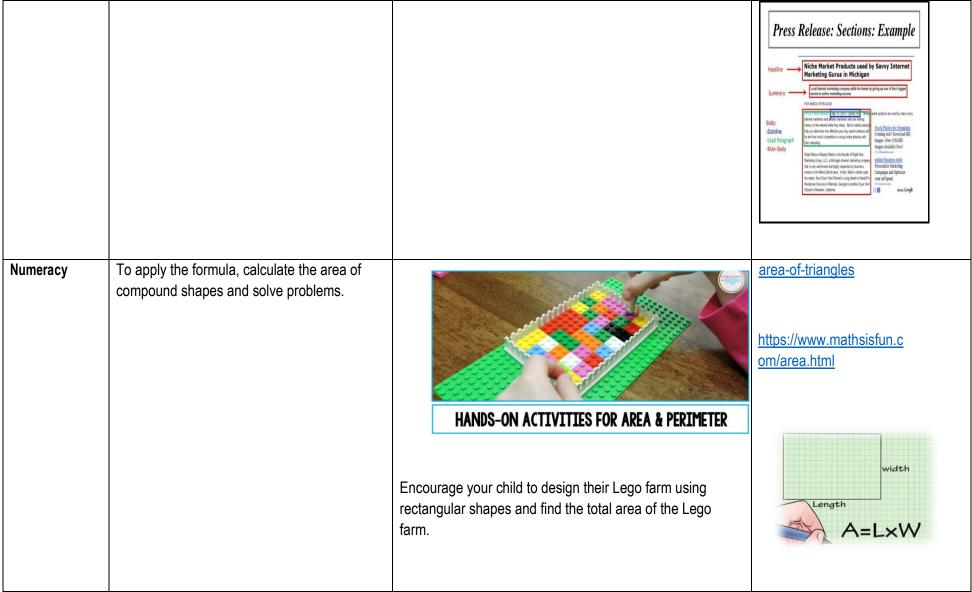
Newspaper quiz
















Family Learning Newsletter -Year 6- April 2021

Make a Robot, Alien, person or any of the object and find its total area and perimeter



Your child is learning to use a formula to calculate the area of triangles. Area = $\frac{1}{2}$ bh, where b = base of the triangle and h = height.

ACTIVITY

Base	1	2	3	4	5	6	
	4 cm	7 cm	10 cm	6 cm	9 cm	12 cm	
	11-1-1-4	1	2	3	4	5	6
	Height	5 cm	8 cm	11 cm	3 cm	13 cm	2 cm

What to do

- Take turns to roll the dice to choose the length
- of the base and roll again to decide the height.

 Calculate the area of the triangle in cm² using the formula, $A = \frac{1}{2}bh$

Score as follows:

	Area ≤ (less than or equal to) 10 cm² scores 2 points	Area > (greater than) 10 cm² ≤ 25 cm² scores 4 points	Area > 25 cm² ≤ 60 cm² scores 6 points	Area > 60 cm² 78 cm² scores 8 point
--	---	---	--	-------------------------------------

- Play for 10 minutes.
- The person with the higher score is the winner.

QUESTIONS TO ASK

How do you find the area of a triangle?

If the area of a triangle is 12 cm², what are the possible lengths of the base? (factors of 24) What is the area of a triangle of base length 10 cm and height 8 cm?


You will need:

1–6 dicepencil and paper



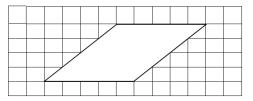


Family Learning Newsletter -Year 6- April 2021



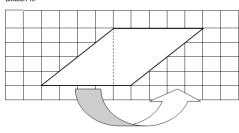
The area of a rectangle or square is base times height: A = bh. This can be shown using graph paper and by counting the squares. But what is the area of a parallelogram?

Using graph paper, draw a parallelogram with the dimensions shown.



Count the squares to determine the area of this figure. A = _____ units

Draw a dotted line as shown below. Cut the parallelogram along the dotted line. The cut-out shape is a triangle. Move the triangle to the other side of the parallelogram and attach it



What is this new shape?

By counting the squares, what is the area of the new shape? The areas of the figure are the same, because the figure still has the same total amount of space.

If the area of a square and rectangle equals bxh, then the area of a parallelogram must be A = _____. The height is the length of the dotted line that creates a right angle.

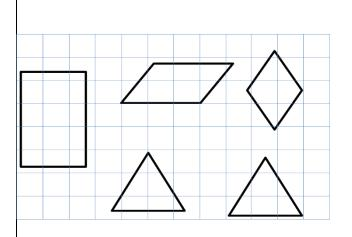
area of parallelogram





Family Learning Newsletter -Year 6- April 2021

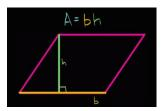




Work out the area of each polygon, you will need to measure the sides.

Fit them together to create a house.

Find the total area of the house.



IPAD APPS









Family Learning Newsletter -Year 6- April 2021

To apply the concept of volume of cube and cuboid to find the missing length.


Explore the different cardboard boxes in the kitchen (for example cereal boxes, tissue boxes and other food packaging) and work out the volume of the different cuboids using the formula $W \times H \times D =$



https://itunes.apple.com/ us/app/geometry-areacalculator/id492594326? mt=8

Area, Perimeter and Volume with Minecraft. Design a restaurant and calculate the area, perimeter and volume





https://itunes.apple.com/ us/app/mathangle/id715739128?mt= 8

https://www.nctm.org/Classroom-Resou





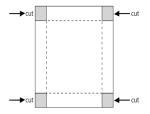
Family Learning Newsletter -Year 6- April 2021



STEM Challenge

In this problem you start with some sheets of squared paper measuring 15×15 and use them to make little boxes without lids.

You do this by cutting out squares at the corners and then folding up the sides. (The folds are indicated by the dotted lines in the diagram.)



Begin by cutting one square out of each corner. Fold up the sides. What is the size of the base? How high are the sides? So what is its volume?

Now cut a 2×2 square out of each corner and fold up the sides. Does it look as if it holds more than the first box, less than the first box or just the same amount?

What is the size of the base now? How high are the sides now? So what is its volume?

Now cut a 3×3 square out of each corner and fold up the sides. Does it look as if it holds more than the other boxes, less than the other boxes or just the same amount?

What is the size of the base now? How high is it now? So what is its volume?

If you keep on doing this, taking larger and larger squares from the corners, which box will have the largest volume?

http://www.shodor.org/in teractivate/activities/Surf aceAreaAndVolume/

https://www.learnalberta. ca/content/mejhm/index. html?l=0&ID1=AB.MAT H.JR.SHAP&ID2=AB.M ATH.JR.SHAP.SURF&le sson=html/object_intera ctives/surfaceArea/explo re_it.html









Family Learning Newsletter -Year 6- April 2021

Science

Forces in Action

To apply and evaluate that the objects are pulled towards each other; this gravitational attraction causes objects to have weight.

dentifying Forces Around Us



Talk and discuss:

How do the size and shape of an object affect how fast it travels when dropped in the air?

Which is true? Heavier objects fall faster

Ask what they know about gravity, air resistance and upthrust?

How does a big ship float? And what about an iron ball?

An object suspended from an elastic band, an object suspended from a spring, an object resting on a strong spring, a paper clip hanging from a magnet. TALK to them about it. Together, explore and find about magnetic forces, how a fridge magnet sticks?

Forces

Friction

Physics of Sky Diving

Different types of forces

How Maglev train Works

To analyse that weight is a force and is measured in Newton's.

Encourage

Them to think about similar examples that they notice in their day to day life experiences.

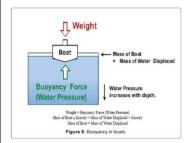




Family Learning Newsletter -Year 6- April 2021



To investigate and observe that when an object is submerged in water, the water provides an upward force (upthrust) on it



To investigate and observe the air resistance and how it slows the moving objects down and when an object falls, air resistance acts in the opposite direction to the weight.

Present them with a variety of explanations for air resistance e.g. the crumpled paper fell faster than the folded sheet the flat sheet was slowest.

Real parachutes are big so the person comes down slowly.

To find out more magnetic forces they can find in and outside the house.

Share with your child the different types of forces and their applications at home.

Electric and magnetic forces in our daily lives





* *	<u> </u>	The state of the s	
	Air Resistance • Buzzle com		
Humanities	A study of an aspect or theme in British history that extends pupils' chronological knowledge beyond 1066 - the changing power	Share that knowledge about the past is constructed from a variety of sources.	Evidence OF King John
History	of monarchs using the case study of King John.	Share that the past is represented and interpreted in different ways and give reasons for this.	Historical-people/king-John-facts/
Benin		Talk about the qualities of an ideal ruler.	
	Sources of information Nature of monarchy in Medieval England	Encourage your child to research Medieval England in British history beyond 1066 and King John.	Magna Carta
Geography		Encourage your child to organize their responses and answers by selecting relevant historical data.	Medieval England
Physical and human geography of			Medieval Times
South America			Mapping skills
			Simple Co-ordinates





	To use a key with symbols to describe features on an Ordnance Survey map. To find information in an atlas using the index and simple co-ordinates.	Share with your child important symbols on Ordnance Survey maps. Encourage your child to use maps, atlases and digital computer mapping to locate countries and describe features studied by using the index and co-ordinates.	Key Vocabulary Key, symbol, Ordnance Survey, Compass, North, South, East, West, North East, South East, South West, North West.
UAE SST	Fall of the Western Roman Empire. Key vocabulary: Byzantine Empire, Constantinople, the Middle Ages, the Dark Ages.	Share with your child the causes and effects of the fall of the Western Roman Empire.	Fall of Western Roman Empire Fall of the Roman Empire classical-civilization Greek City-States





	Project- To prepare a design of a city and present it to other students. Key vocabulary: Urban planning	Encourage your child to synthesize important features of city planning seen in classical civilizations.	
Arabic for Arabs	قصة سر بستان الحياة الداعمة الداعمة الداعمة التاميذ الفكرة الرئيسة والأفكار الداعمة الداعمة حوارٍ حوارٍ التلميذ السمات الداخلية والسمات الخارجية لشخصيات القصة الخارجية لشخصيات القصة أن يحدد التلميذ عناصر القصة أن يحدد التلميذ السمات الفنية للقصة أن يحدد التلميذ علاقات التضاد والترادف بين الكلمات أن يتنبأ التلميذ بما سيحدث بعد نهاية القصة الهمزة الممدودة أن يكتب كلمات بها همزة ممدودة أن يحدد مواضع الهمزة الممدودة أن يحيز بين حالات نصب المفاعيل الخمسة أن يميز بين حالات نصب المفاعيل الخمسة أن يوظف المفاعيل الخمسة في سياقات أن يوظف المفاعيل الخمسة في سياقات	مساعدة التلميذ في البحث عن لغويات النص بالمعجم على الإنترنت. مساعدة التلميذ في كتابة ملخص القصة بالمنزل. مساعدة التلميذ في تحديد االأساليب في القصة. مساعدة التلميذ في قراءة قصة نحو الأرض وتحديد العناصر الرئيسة مساعدة التلميذ في كتابة كلمات بها ه همزة ممدودة مع بيان سبب كتابتها بهذا الشكل. تدريبه على إعراب وتوظيف المفاعيل الخمسة في سياقات بديدة (جمل فقرة - مقال). يمكن لولي الأمر الدخول من خلال الرابط المرفق الموقع قناة اللغة العربية والتربية الإسلامية الخاص بمدرسة ونشستر ومتابعة التسجيلات الخاصة بالدروس ومشاركتها مع التلميذ وتدوين ما تعلمه في دفتره المدرسي.	منصة أقرأ بالعربية قناة اللغة العربية والتربية الإسلامية بمدرسة ونشستر





Arabic for Non Arabs	In the school (في المدرسة) - To create sentences about the school. -To design a mind map about the school. -To use the exclamatory style with the school. - To create a dialogue about the school. - To describe their school. - To compare between their school and different school. - To create a paragraph about the school. - To express their opinion of the school.	Encourage your child to memorize their new vocabulary about the new topic (the hobbies) from the Arabic notebook and book (dictionary). Talk to your child about the school. Ask your child about their opinion regarding their school. Go through the links on the Arabic YouTube channel so that you can help your child learn more at home about the topic	I Read Arabic Arabic and Islamic YouTube Channel
Islamic for Arabs	اختيار الجليس (حديث شريف) أن يميز الطالب بين الصاحب الصالح والصاحب السيء. أن يوضح الطالب أهمية اختيار الأصدقاء في حياة المسلم. أن يبين الطالب المعنى الإجمالي للحديث الشريف حاسبوا أنفسكم أن يشرح الطالب ما يرشد إليه الحديث الشريف أن يؤضع الطالب الحكمة من خلق الإنسان. أن يستنتج مسؤؤليات الإنسان في الحياة . أن يبين الطالب دوافع غزوة أحد. أن يبين الطالب الدروس والعبر من غزوة أحد. أن يستنبط الطالب أحداث غزوة أحد.	مساعدة التلميذ في تلخيص الغزوة والاستدلال عليها من القرآن الكريم ومن السنة النبوية المطهرة. حث التلميذ تقوى الله عز وجل في السر والعلن. تشجيع التلميذ على تطبيق ما تعلمه بين إخوته ومجتمعه والاقتداء بنبيه صلى الله عليه وسلم وصحابته الكرام. مساعدة التلميذ في معرفة مسؤولياته في الحياة. يمكن لولي الأمر الدخول من خلال الرابط المرفق لموقع قناة اللغة العربية والتربية الإسلامية الخاص بمدرسة ونشستر ومتابعة التسجيلات الخاصة بالدروس ومشاركتها مع التلميذ وتدوين ما تعلمه في دفتره المدرسي.	اختيار الجليس قناة اللغة العربية والتربية الإسلامية بمدرسة ونشستر





Islamic for Non Arabs	Lesson 1: Kindness is good To explain the concept of kindness in Islam. To infer the aspects of kindness to others with reference to Quran, Sunnah and Sirah. Lesson 2: Surat as Sajdah (1-12) To explain the overall meaning of the verses. To conclude the main lessons from the verses.	-Encourage your child to talk about different manifestations of kindness. - Share the benefits of being kind and spreading kindness. - Encourage your child to search about evidences from Quran or Sunnah showing the concept of kindness. - Encourage your child to memorize the verses 1-12 from Surat as Sajdah. - Let them tell you about the themes of the verses and their meanings. - Go through the links on the Arabic YouTube channel so that you can help your child learn more at home about the topic	The Concept of Kindness in Islam Surah As Sajda by Mishary Al Afasy Arabic and Islamic YouTube Channel
French	Topic: La Nourriture - To identify food and drinks in French Identify different meals.	Talk - Ask your child about different food and drinks. Share	Topic: La nourriture https://www.youtube.com/watch?v =GzmhzU4uzZI





, t	Taning Dearming Ive	ewsietter - rear o- April 2021	
		Create your own poster or leaflet about your favorite meal.	https://www.youtube.com/watch?v =d5U4kDDBCVA
			https://quizlet.com/543658595/jai- faim-flash-cards/
		Encourage	https://www.youtube.com/watch?v =T6gMEG7Vz4E
		Students to keep exploring the links given.	
			Practice
			https://quizlet.com/543658595/grav ity
			https://quizlet.com/543658595/mat ch
			https://quizlet.com/543658595/test
			II. 93 MSC OF







			Keep practising the topic 'my house' 'at home by visiting Linguascope and playing.
			Go to beginner –choose French- l' alimentation – choose topics' fruits", "les légumes"," le petit- déjeuner", "les snacks"
			Find attached Username and password.
			Username: winlang
			Password :gems2020
ICT	Topic SAMS LABS Learning Objectives:	Demonstrate how an IP address is used to identify the location of a computing device.	
		Identify what the Internet is.	
	Unmasked Students will gain an understanding of what the Internet is and how the location of a device online is identified. They will integrate and exhibit learning by helping Sam reveal	Plan, code and extend a program that will use the position of the Slider to reveal an image and characters on the micro:bit and stop according to inputs.	
	the villain controlling the evil minion bots.		https://samlabs.com/us/
	Find the Minion		https://youtu.be/N3dOC26Ah5Y





	Students will gain an understanding of what data is and how to organize it into data sets to aid understanding. They will integrate and exhibit learning by helping Sam organize and use the data she finds to locate an evil minion bot.		
Music Year 06 (Kiko)	Learning how to play the recorder using notes and rests	Let the child practice at home, even though there will be squeaking. Be an audience and check if the child is holding the recorder properly. Download the files emailed last January for your easy reference You can also try asking about the kinds of notes and rests.	https://www.youtube.com/watch ?v=T8BIfntBOFU&t=12s
Music Year 06 (Sunil)	Learning how to play the "C" Major scale Ascending and Descending followed by learning popular songs	Let the child practice at home, even though there will be squeaking. Be an audience and check if the child is holding the recorder properly.	







Arts	Faux stained glass paper hearts	Discuss with your child how to make faux stained-glass hearts using construction paper and tissue paper.	Paper Hearts
		Encourage your child to explore different forms of art through virtual tours.	
	Virtual tours of art galleries	Motivate your child to make small blocks of color, like artist Alma Thomas, that together build a larger work of	PAPER HEARTS
	To create a color square inspired by the work of Alma Thomas	art.	Alma Thomas
			Art Gallery Virtual Tour 360 Raphael famous circles







Moral Education	Theme: Personality and morals. Unit: Taking Responsibility for Oneself and Others - To recognize the factors that affect self-confidence and self-respect and understand how to develop resilience - To present and discuss ideas about identity and how the attitudes and actions of others can affect individual's sense of self-worth positively or negatively. Key vocabulary: Responsibility: Performing duties, sharing, cooperating and providing assistance to others in the family, school and community.	Talk to your child to create an awareness of the needs of others, including vulnerable groups (such as the elderly) and provide practical support and consideration and support Encourage your child to present and discuss ideas about identity and how the attitudes and actions of others can affect individual's sense of self-worth positively or negatively. Share with your child the real life examples where people take responsibilities and how each member in the family can practice self-responsibility. Activity: Household work is our responsibility. The family meets together in order to discuss responsibilities in the house. Everyone draws a list of tasks that should be conducted in the house.	www.moraleducation.ae www.goodchoicesgoodlife.org/choices-for-young-people/accepting-responsibility-/ Responsibility Liability Liability Auth





Family Learning Newsletter -Year 6- April 2021

Self-responsibility: Setting goals for success and self-realization in personal, educational and professional life.

Taking responsibility:

Recognizing one's obligations and willingly fulfilling them.

Perseverance: Continually conducting work and making an effort until the objective is achieved.

On a piece of coloured paper, each family member writes down the tasks they will perform.

Family members discussed the tasks assigned to each of them, and vote on whether the individual's performance is good or needs to be improved.

Family members provide suggestions to improve the performance of an individual who does not do well.

Every family member undertakes to carry out their responsibilities by signing the main list of tasks.



Physical Education

Tabata workout

One of the most popular forms of highintensity interval training techniques, **Tabata** is an exercise where you perform eight rounds of activity to your very best ability for 20 seconds, then take 10 seconds to rest.

Rules of the game: Football

Will Learn important rules, players positions and other skills.

Talk and Encourage the children to do the following:

Different body movements:

- 1. Jump squad.
- 2. Fast feet.
- 3. Lateral jump
- 4. Mountain climber

illiaren to ao the following.

https://www.youtube.com/watch?v =MKVe4Zs6KRk

Talk and Encourage the chil

- 1. Rules of the game
- 2. Officiating
- 3. Player position

www.pecentral.org

www.pecentral.org

Talk and Encourage the children to do the following:

https://www.youtube.com/watch?v
=dFLaabgXhpc





Rules of the game: Basketball	1. 2.	U	
Will Learn important rules, players positions and other skills.	3.	Player position	www.pecentral.org
			https://www.youtube.com/watch?v =wYjp2zoqQrs