



Area of learning	Focus	Home activities / How can you help your child at home	Useful Website
Literacy	 Spelling: Learning Objective To spell words with the prefixes: in- , il-, ir- im- 	Discuss the use of prefix 'in' means 'not' . When you add into a root word, you do not change the spelling, Example correct = incorrect.	<u>suffixes</u> prefix
	 Use words with endings that sound like /ʒən/ To spell words ending with-tion, - 	Look for the rules including these prefixes and create a list of words beginning with them.Talk to your ward about the different ways to spell the	<u>Spelling</u>
	ssion,-sion,-cian.	words ending with the sounds like /ʒən/-tion, -sion, -ssion, -cian.	Spelling 1
	SPE, L, L, I, N, G ₂	Challenge them to create a list of words ending with sounds like /ʒən/. Remind the children that there are several different ways	Spelling 2
		of spelling the words that end with -sion, -ssion,-tion, and -cian. Ask children to check the meaning of the words	paragraph hamburger
	Grammar: Learning Objective To organise ideas into paragraphs. To use fronted adverbials in sentences. To use conjunctions to show time Li: I can express time and cause using conjunctions Time conjunctions tell us when something is happening. Refore she plays netball, Kate always does a warm-up. Conjunctions such as 'because' and 's the cause or reason. Image: Conjunctions of the data of the cause of reason.	 ending with them. Discuss the meaning and encourage them to make sentence using the words. Remind your child that a paragraph is a group of sentences about one idea or topic. Discuss the paragraphs in Breath (Page 70 of Anthology) and try to summarise the key ideas of each paragraphs in one or two sentences. Display the following fronted adverbials. Ask your child to create three sentences that could be used in their fact files using these. Surprisingly, Unusually, Amazingly Tell the children that some conjunctions are useful for showing time (when something happened) or cause (the reason that it happened) 	RandomWheelsFrontedAdverbials punctuationConjunction WheelConjunction Quiz



Year 4 Family Learning Newsletter February 2021


Show the PPT and challenge them.



punctuations interactive Punctuation Punctuation Punctuation Pyramid Level 2 Level 3 Level 4 Level 5 Lev

Punctuations

Punctuation Quiz



Punctuations: Learning Objective

grammatical

writing.

sentences.

•

•

To use basic punctuations to mark

commas and full stops. They are

used to join and separate clauses

and identify their effectiveness in

To explore the use of punctuations

marks like commas, colons, semi-

colons and exclamation marks in

boundaries

like

Write the3 following sentence: Ben's mum took Ben to the mall for Ben's birthday.

Ask children to identify and explain what is wrong in the sentence.

Discuss the solution. **Explain** that we can use **pronouns**. **Explain** the use of homophones and discuss few examples **Ask** the children to **recall** what a conjunction is. **Discuss** the use of conjunctions using the given links and **practice using it to write extended sentences**.

Talk to your child that inverted commas or speech marks go around direct speeches, including its punctuation.

Remind them that if the speech ends with an exclamation mark or question mark, this also goes inside the inverted commas.

Give an unpunctuated paragraph to the children and ask them to rewrite the same using appropriate punctuations. Create their own punctuation cards and explain its usage. Enjoy interactive online games on the use of punctuation using the link given.

Discuss the importance of using Punctuation marks and how it can be used in different ways. For example Comma can separate a list of actions eg. -"He hit the ball, dropped the bat, and ran to first base." Encourage them to make a sentence using the words from spelling list using suitable punctuation marks.

Fact Files Info Text

Writing a Fact File



Year 4 Family Learning Newsletter February 2021



Presenting Information

Link to Moral Education: **Character and Morality**

Teaching Ethical values: Fairness, Caring, Honesty, Tolerance & Respect

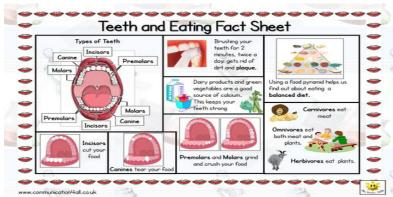
Text Level: Learning Objectives

- To explore the key features and sources of finding information.
- To recognize different ways in which authors can present formal information in writing.
- To plan and collate information in the form of a fact file, leaflet or as a booklet.
- To convey information using different text forms - narrative and non-narrative.
- To discuss the purpose of the text and retrieve information.

Discuss the importance of ethical values with children and Fact and Opinion their importance. Read information text on animals and deforestation.

Discuss about the different endangered and extinct animals. The effect of pollution and global warming on the environment.

Ask how we can apply the lessons learnt in Real Life. Question whether we being fair to animals and the environment?



Ask "What is a fact file?" Encourage your child to write down whatever comes to his / her mind to check their basic understanding.

Tell them that Fact Files are a way of presenting information and can be structured in many different ways.



Adverts Ks2

Show them the power point on Foxes.	Adverts and brochures/
Ask them to list the ways in which the information can be	
presented.	
Question them on the following pointers:	



Year 4 Family Learning Newsletter February 2021





Non-Fiction : Website Adverts Learning Objectives

- To analyse the structure and content of the model text "Go Ape!" web leaflet.
- To investigate layout of advertisements.
- To identify how language, structure and presentation contribute to meaning of the text.
- To evaluate the purpose of advertisement.
- To design an advertisement.

What is the purpose of the text? What kind of Information it contains?

What is the style of writing?

What are the text and language features of the text? List the difference between Fact and Opinion?

Encourage your child to create their own Fact File on any of the given topics choosing an appropriate style of their choice - personal or impersonal.

- Fidget Spinners
- Arabian Oryx
- UAE Culture and Tradition

Discuss the adverts that your ward enjoy watching. Cut out advertisements from newspapers or magazines and discuss the use of colours, font, pictures etc in them.

STEAM integrated activity:

https://www.mrbreakfast.com/box1.asp

Design your own cereal box online.


Talk about any advertisement, which persuaded you or your child to buy something and discuss why.

Encourage your child to become aware of persuasive language used in advertisements, which can sometimes be misleading.

Be an ad detective: **Share** with the child your favourite advertisement and what you like in it (The jingles, pictures, layout, words or pictures, which touch upon your sentiments, humour). Similarly ask your child to evaluate his / her favourite advertisement too.

Sit together to design an advertisement for a product of your choice.

Create a list of powerful verbs, example: persuade, convince, hook, promise etc.,









Area o	of Focus	Home activities/How can you help your child at	Useful website
learning		home	





Numeracy			
	• To estimate, measure and compare weights using standard metric measure -	Talk to the children about weight of an object and that it is recorded as grams and kilograms in the metric system, measuring lengths of different objects	<u>Measures</u>
	 kilograms and grams, lengths and capacity To read and interpret intervals and divisions of different scales - kilograms and grams, lengths, capacities. To solve word problems involving-measure (weight), length, capacity. 	using m and cm, liquids measured in I and ml. Share your experience in the supermarket with your child. Look at the weight of a pack of biscuits or cookies, how many I or ml milk or juice bottle is etc Encourage your child to estimate the weight of different items. Estimate-how much will a bag of 6 apples, 10 oranges or 12 bananas weigh? Let them check for the exact weight. Ask them to read the weighing scale. Similarly hide the weight shown on sugar/ flour/ washing powder carton. Can they guess the weight? Let them compare the weights of two or more items. Challenge: Kieron has three cats of different weights. The first and second weigh 7kg altogether. The second and third weigh 8kg altogether. The first and third weigh	Measurement relating metric units Word-problem on measuring mass Word-problem on measuring length Word-problem on measuring capacity
		11kg altogether. What is the weight of each cat?	I-Pad applications: Reading Scales





Area for learning	Focus	Activities	Useful Websites/Apps
Science		Share	<u>Classification</u>
	Recognise that living things can be	Give a list of animals and help them to identify mammals,	
	grouped in a variety of ways based	amphibians, birds, reptiles etc. on basis of their	<u>children</u>
	on their characteristics.	characteristics.	
	chains/webs in the local		Food chains and webs Food chains and food webs Crash course- Food chains Mysteries of life
	environment as well as different used) are useful in classifying living organisms.		
	habitats.Explore and use classification keys	endangered. Discuss with the children what it means to be endangered and what causes a species to become	<u>Keys:</u> Classification of living things and use of dichotomous keys
	to help group, identify and name a variety of living things in their local and wider environment	Guide the children to research on the internet about the diet of different animals. Choose an animal and find out if it's a herbivore or carnivore, what does it eat, what is it	Endangered species: Endangered species fact file Endangered species worksheets
 Recognize that environments can beginning with a green performing with a green performance of the source of the sou		herbivore which in turn in are eaten by a carnivore/predator. Also find out what happens to plants	Annual dragent Prefer





Area of learning	Focus	Home activities/How can you help your child at home	Useful website
Arabic for Arabs	أرى بقلبي : أرى بقلبي : أن يحدد التلميذ الفكرة الرئيسة والأدلة الداعمة . أن يميز التلميذ بين الحوار الداخلي والخارجي. أن يقارن التلميذ بين حكايات من ثقافات مختلفة . الجملة الفعلية : أن يحدد التلميذ أركان الجملة الفعلية . أن يوظف التلميذ الجملة الفعلية . أن يضبط التلميذ الجملة الفعلية . أن يضبط التلميذ الجملة الفعلية . أن يضبط التلميذ الجملة الفعلية . أن يحدد التلميذ الفكرة الرئيسة والأفكار الداعمة . أن يستنتج التلميذ المغزى من القصة . أن يحدد التلميذ الفكرة الرئيسة والأفكار الداعمة .	* مساعدته في جمع شواهد عن الجملة الفعلية . * استخدام بعض الألعاب التعليمية للمساعدة على فهم الجملة الفعلية . * مساعدته في كيفية الإلقاء . * مساعدته في التمييز بين النصوص الأدبية . يمكن لولي الأمر الدخول من خلال الرابط المرفق لموقع قناة اللغة العربية والتربية الإسلامية الخاص بمدرسة ونشستر ومتابعة التسجيلات الخاصة بالدروس ومشاركتها مع التلميذ وتدوين ما تعلمه في دفتره المدرسي.	<u>الجملة الفعلية</u> منصة أقرأ بالعربية قناة اللغة العربية والتربية الإسلامية بمدرسة ونشستر
Arabic for Non Arabs	 Jobs and Careers To distinguish between the jobs and careers. To describe the jobs and careers using the new vocabulary. To compare between the different jobs and careers. To create a paragraph about the jobs and careers. 	 In every lesson, we provide the students with new words with their meanings to help your child memorize and use in sentences of his/her own. Ask your child to speak about his favourite job. Go through the links on the Arabic YouTube channel so that you can help your child learn more at home about the topic. 	LEARN ARABIC VERBS AND ADJECTIVES Learn Arabic Writing I Read Arabic Places in Dubai earn jobs in Arabic rabic YouTube Channel





• To express his opinion about the jobs and	
careers.	

Area of	Focus	Home activities/How can you	Useful Websites
Learning		help your child at home	
Humanities	Geographical similarities and differences of a region in a European country and where we live in the context of comparing climates.	-	https://www.bbc.co.uk/bitesize/cl ips/zr7hyrd
	Geographical similarities and differences of a region in a European country and where we live in the context of comparing towns and cities.		
		Encourage your child to research the languages spoken, landmarks, buildings, the main types of land use and the population in Europe.	https://www.makemytrip.com/bl og/most-famous-landmarks- europe
		Share with your child the geographical vocabulary in these topicpopus: climate, latitude, Arctic Circle, land	https://www.eea.europa.eu/them es/landuse/intro#:~:text=Europe% 20is%20one%20of%20the,that%2





	use, residential business, retail, leis	0involve%20hard%20trade%2Doff s.
	,,	

Area Learning	of	Focus	Home activities/How can you help your child at home	Useful Websites
UAE Studies	Social	1. Farming and Irrigation	Talk with your child about how people created and improved farming and irrigation to make more food for everyone.	https://www.youtube.com/watch?v=kKM8lf3V 0zE Vocabulary: Farm, fresh water, irrigation, falaj,
		2. Invention of Writing	Share with your child the origins of writing and the impact writing had on people in history.	dam https://www.youtube.com/watch?v=yPrcfawo 9UM
				https://www.youtube.com/watch?v=HbZ2asfy HcA
		3. Number systems	Encourage your child to research the evolution of number systems and the	Vocabulary: Tokens, cuneiform, hieroglyphics, printing machines, language.
			importance of numbers in modern life. Share with your child how medicine has	https://www.youtube.com/watch?v=wz_GGGg Hs0w
		4. Developments in medicine	developed over the ages.	Vocabulary: Number, symbol, numeral
		5. Review		https://www.youtube.com/watch?v=86UYoZ4 ppy8





	, .				
	To review understanding of lessons one	Vocabulary:	Treatment,	herbal	medicine,
	through four.	vaccines.			
		Review keywo	ords for lessor	ns one thr	ough four.

Focus	Activities	Useful websites
<u>Unit: Les animaux</u> - To identify animals in French. To use adjectives agreement to	 Talk About animals in French Differentiate between masculine and feminine noun using un /une 	https://quizlet.com/ aqse3
describe animals. - To give opinions and justifications.	• Encourage Students to keep exploring the links given	-Keep practising the topic "my house' 'at home by visiting Linguascope and playing. Username: winlang Password :gems2020
	• <mark>Share :</mark>	Go to beginner –choose French- the topic "Description physique" "Description du visage "





create and draw your poster using animals and colors in French .	Find attached pictures for more clarification.





Area of learning	Focus	Home activities/How can	Useful websites
		you help your child at	
		home	
	To enter and edit data in Excel.	Creativity, Organizing skill,	https://www.youtube.com/watch?v=rwb
MS-Excel		reasoning.	ho0CgEAE
	To format data in a presentable		
	manner.	Support your child with	
		activities based on	
	To collect data and present in the form	different scenarios, to	
	of bar charts.	create a data sheet and	
		format the same.	
	To use SUM formula for calculation.		
		Encourage your child to	
		create a new project to	
		plan a data sheet with	
		calculation on an	
		occasion.	
			https://www.youtube.com/watch?v=k1V
			UZEVuDJ8





Area of	Focus	Home activities/How can you help your child at	Useful websites
learning		home	





12 50	Year 4 Family L	earning Newsletter February 2021	talk share encourage
Physical	Dance Workout:	Talk and Encourage the children to do the following:	Useful sites:
Education	Physical exercises are meant to tone up only specific muscles at a time, whereas dance works on the entire body and on a wider group of muscles. Dance makes your body flexible and makes you agile. While dancing your body and mind work in tandem. This would thus	 Hip rotation Walking on the toes Arm rotations Jumping on the spot Side skaters 	<u>www.pecentral.org</u> <u>https://youtu.be/ymigWt5TOV</u> <u>8</u>
	enhance the coordination of all muscles. Endurance workout: Focus is on to improve their endurance exercise ability by doing different kind of	 Alternate toe touch <u>Talk and Encourage the children to do the following:</u> Tuck jump Depth jump Star jump Broad jump Jumping jacks 	www.pecentral.org
	jumping and explosive exercises. This high-intensity workout helps build speed, power, and cardiovascular fitness. It targets the glutes, quads, and calves.	Jumping Jacks Talk and Encourage the children to do the following: Jump rope	<u>https://www.youtube.com/wat</u> <u>ch?v=kAXg3cM0UCw&t=27s</u>
	Circuit training:Circuit training is a form of body conditioning that involves endurance training, resistance training, high-intensity aerobics, and exercises performed in a circuit,	 Burpees Mountain climbers 	





1	· - · · · · · · · · · · · · · · · · · ·		
	similar to high-intensity interval training.	High knees	www.pecentral.org
	It targets strength building and muscular endurance.	 Squats Plank 	https://youtu.be/xj7TQ6xTjnU
	Agility Workout: Ability to change the body's position efficiently and requires the integration of isolated movement skills using a combination of balance,	 Talk and Encourage the children to do the following: Lateral Plyometric Jumps. Lateral plyometric jumps help build explosive power, balance, and coordination by using our natural body unsight 	www.pecentral.org
	coordination, speed, reflexes, strength, and endurance.	 weight Forward Running, High-Knee Drills Lateral Running, Side- to-Side Drills Dot Drills Jumping exercise Shuttle Runs. 	https://youtu.be/5uVaKjtJHN8





Area of Learning	Focus	Home activities/How can you help your child at home	Useful Websites
Music Year04 (Kiko)	Learning how to play the recorder using notes	 Let the child practice at home, even though there will be squeaking. Be an audience. But better also check if the child is holding the recorder properly. 	https://www.youtube.com/wa tch?v=qF8HVQ96McQ&t=25s
Music Year04 (Sunil)	Learning how to play the recorder using notes followed by "Happy birthday to you"	 Let the child practice at home, even though there will be squeaking. Be an audience. But better also check if the child is holding the recorder properly. 	