







Area of	Focus	Home activities/How can you help your	Useful website
learning		child at home	
Literacy	Spelling: To read and spell emotive words. To spell words with the suffix:-tion, - sion. To spell adverbs. To use a hyphen after prefixes.	Talk and Encourage the children to do the following: Click on the following link to understand more about the suffixes. Understanding Suffixes	Useful sites for grammar: Suffixes and Prefixes Worksheets Worksheets for Suffix
	Punctuation: Add Commas and Semi colon: Refer to page 86 and 87of basic skills pack.	Together practice the use of adverbs from the following link below: More about Adverbs Practice online spelling games here: Spelling tests and Games Some people find inspiration in cooking their families and their dogs.	Suffix Meaning Examples -able can be done preventable -ly a characteristic of bravely -y characterized by brainy -ed past-tense verb laughed -ion the action or process of celebration -ment the action or result of movement -ness the state or quality of fondness -s plural girls
	Formal and informal writing – Refer to page 88 of basic skills pack. • to page 88 of basic skills pack. • to page 88 of basic skills pack.	Others find inspiration in cooking, their families, and their dogs. Discuss the importance of using commas and its	Comma worksheets 1 Commas worksheets 2
	apostrophe quotes double quotes hyphen dash	rules using the link below: Commas - Rules Share ideas about the use of parenthesis (brackets) in writing. To know more about the	Worksheets on Parenthesis
		rules click on the link below:	Quiz on Parenthesis











Family Learning Newsletter -Year 5- January 2021

Grammar:

Active and Passive Voice - Refer to Basic skills pack pages 82 and 83.

Text Level:



- To explore different types of diary entry.
- To demonstrate different features of a recount text.
- To be able to distinguish the difference between a formal and informal writing.
- To plan and record information of the past in chronological order.

Moral Education Link

Unit1-Character & Morality Lesson3-Practising Sympathy and Empathy

More about use of Parenthesis

Explore to find out the difference between Active and Passive Voice.

Follow this You Tube link to know more about the topic.

Active and Passive Voice

Understand the different types of Phrases using the link below:

Types of Phrases

Talk to your child about the purpose of diary entry. Click on to the following link to understand the uses of keeping a record.

BENEFITS OF DIARY WRITING

Discuss and share ideas on what has to be written in the diary.

Together gather information on the different types of diary entries from the link given below. **TYPES OF DIARIES**

Encourage your child to create a personal diary and start to record the happenings of the day in chronological order and to use informal / chatty language as they write.

More about Active and Passive Voice

Worksheets on the Voices

Exploring Phrases

Worksheet on Phrases

Diary entry

TYPES OF DIARY ENTRY













Family Learning Newsletter -Year 5- January 2021

Explanation text:

To understand the relevance of maintaining logical steps in order to explain, how or why something occurs or works.

②To comprehend the terms 'explanation text' and 'procedural text', and use it appropriately.

②To develop ideas for creating their own explanation text.

To evaluate the key points and to describe the events.



Together gather information and list out the difference between formal and informal writing.

Share ideas to deepen the understanding about formal and informal language in talking and writing.

Read formal letters online and analyse the features of a letter of complaint.

Discuss the use of persuasive language and how effectively it can be used in communication to achieve desired result.

It's fun to read with Family and Friends 2

Features of an Explanation

To explain the processes involved in natural and social phenomena, or to explain how something works.

- Introduction General statement to introduce the topic, e.g. In the autumn some birds migrate.
- A series of logical steps explaining how or why something occurs, e.g. because hours of daylight shorten. Steps continue until a final state is produced or the explanation is complete.

- Written in the present tense, e.g. many birds fly south.
- Connectives that signal time, e.a. then, next, several
- Causal connectives, e.a. because, so, this causes.
- Can use diagrams and pictures (remember to include captions).
- Use subject specific vocabulary (you might need to include a glossary).
- Praw the reader in, e.a. strange that it may seem not many people know that..., beware, whirlwinds can kill...

Explaining the Explanation text

Online Short stories for Kids

Interactive reading passages online:

READING COMPREHENSION

COMPREHENSION PASSAGES









Area of learning	Focus	Home activities/How can you help your child at home	Useful website
Numeracy	To find all pairs of factors of any number up to 100	 Share the few points regarding the factor pair with your child such as A factor is a number that divides another number exactly. The answer to the division is also a factor. The answer and the number you divided by are called a "factor pair". Numbers often have more than 1 factor pair. 	factors Factor millionaire game
	 To read and write decimal numbers as fractions. 0.25 25% 	• Encourage your child to answer how fractions and decimals are connected? They both show a part of a whole. Share the fact that If one numeral follows the decimal, that decimal is said as tenths. Therefore, when writing it as a fraction, its denominator will be 10.	Fraction game Fraction games
	To find equivalent fractions and relate fractions to their decimal representations.	 Explain to your child why equivalent fractions are important. Use hands-on activities. For example, take a pizza, cut it in half then cut one half into three equal slices. The single half and the half cut into three should appear equal. 1/2 = 3/6 	equivalent fractions

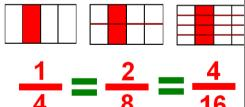
















Zoe's pick-a-mix weighed 0.64kg.

She then added a jelly snake at 122g, and a lollipop at 0.168kg. How much did Zoe's pick-a-mix weigh altogether?
She then divided the pick-a-mix equally into 5 bags. .



How much did each bag weigh?



pad App:



https://itunes.apple.com/us/app/itoo ch-math-grade-5lite/id423778662?mt=8

https://itunes.apple.com/en/app/mot ion-math-zoom/id451793073?mt=8

 https://itunes.apple.com/us/app/plac e-value-mab/id507890987?mt=8











Fami	ly Learning	g Newsle	etter -Ye	ar 5- J	anuary	7 2021
	-					

Area of	Focus	Home activities/How can you help your child at home	Useful websites
learning			
Science	 Identify types of food for growth and activity. E.g. fish, cheese, beans and meat. Identify types of food for energy that contain large amounts of sugar and fat. e.g. bread, pasta, rice. Recognize that fruit and vegetables are essential ingredients of a healthy balanced diet, providing us with vitamins and minerals, as well as fibre which helps to keep our intestines healthy. Recognise the importance of Food pyramids to understand the balance diet Analyze food labels to determine if a food is high or low in specific nutrients and state if it is healthy food. Know about the functions of arteries and veins. 	Encourage Help your child to examine the elements of a healthy and balanced diet. He/she needs access a large collection of empty food packets (ingredients and readymeals) plus labels from fresh products showing nutritional values. Discuss and show examples of different food groups as indicated in the objectives. Encourage your child to plan an imaginary menu for an evening meal (tea/dinner) for every day of the week. The aim is to provide a different dish each evening, so that the food is interesting and enjoyable to eat and also provides a full range of food types each day and over the course of the week. They need to bear in mind that a balanced diet consists of larger proportions of foods for activity and growth and smaller proportions of sugars, fats/oils and plenty of fruit and vegetables. Share This will give them the opportunity to sort different varieties of food into groups. Encourage: your child to read food labels to identify and recognise the different nutrient components in packed food items. Encourage children to explore and find out the function of arteries and veins.	Total Fat 8g 10% Southard Fat 1g 5% Trans Fat 8g 10% Southard Fat 1g 5% Trans Fat 0g Chedestered Oring 0% Sodium 160mg 7% Total Carbohydrate 37g 13% Dietary Fiber 4g 14% Total Carbohydrate 37g 14% Total Carbohydrate 37g 14% Fotal Carbohydrate 37g 14% Total Carbohydrate 37g 14% Fotal Carbohydrate 37g 14% Total Carbohydrate 37g 14% Fotal Carbohydrate 37g 14% Fotal Carbohydrate 37g 14% Fotal Carbohydrate 37g 14% Fotal Carbohydrate 37g 16% Fotal Carbohydrate 37g 16% Fotal Carbohydrate 37g 16% Fotal Carbohydrate 37g 16% Fot advantional purposes origing These librated or as servery of four downstrates or a servery of four dow









Area of learning	Focus	Home activities/How can you help your child at home	Useful website
Humanities HISTORY	-To explore when and where the Vikings came from and why they	• Talk about the Vikings.	
The Viking and Anglo-Saxon struggle for the kingdom of England.	raided Britain.	Share with your child information about the Vikings.	
or England.	-To explore the significance of Anglo-Saxon kings during the Viking period.	 Encourage your child to research about the significance of Anglo-Saxon kings during the Viking period. 	https://en.wikipedia.org/wiki/Vikings gs https://www.historyextra.com/period/viking/vikings-history-facts/
			https://www.livescience.com/3208 7-viking-history-facts-myths.html https://www.britannica.com/topic/ Viking-people
			https://en.wikipedia.org/wiki/Anglo- o- Saxons#:~:text=The%20Anglo%2DS axons%20were%20a,Anglo%2DSax on%20culture%20and%20language









Family Learning Newsletter -Year 5- January 2021

-7	Family Learni
GEOGRAPHY	-
North	
America	-To identify physical and human geographical features of my local area.
	-To identify similarities and differences in the human and physical geography of my local area and a region of North America.

- **Talk** about the difference between human geography and physical geography.
- Share with your child the similarities and differences between the human and physical geography of North America and where you live.
- Encourage your child to read and explore the physical and human geography of North America and compare it to that of the UAE.

https://en.wikipedia.org/wiki/History of Anglo-Saxon England



https://www.nationalgeographic.org/encyclopedia/north-america-physical-

geography/#:~:text=North%20Ame rica%20can%20be%20divided,exte nd%20into%20the%20eastern%20r egion.

https://www.britannica.com/place/North-America

https://en.wikipedia.org/wiki/Nort h America









Area of	Focus	Home activities/How can you help your child at home	Useful website
learning			
UAE Social		Talk about the greenhouse effect, climate and why it is	
Studies	Revisiting	changing. What can we do to help reverse the damage?	https://youtu.be/X5GVaYYaoR4
	Weather, climate and its impact on people, nature and wildlife, climate	Encourage your child to research the different sources of energy and pollution.	https://youtu.be/oYS2Xo2vsb8
	zones and their flora and fauna,		https://askabiologist.asu.edu/explo
	climate change and the greenhouse effect, energy sources, pollution and ways to preserve the planet.	Share ideas on ways you can preserve energy and your environment.	<u>re/Virtual-360-Biomes</u>
		Encourage your child to research the different climate	
		zones around the world and the way people, plants and	
		animals found there have adapted to survive in those	
		areas.	
		Emplite Dee digits Fores Rentores Shoulded Gastland Gastland Gastland	











Area of	Focus	Home activities/How can you help your child at home	Useful website
learning French	Revision :		READY
	Topic: La description Physique	Talk	https://www.youtube.com/watch?
	- To describe self and other's appearance in French.	- Ask your child to describe himself/herself in French.	v=VW-G1FwrEVg https://www.youtube.com/watch?v=i 4Yvo9b39Rs https://www.francaisimmersion.com/f rench-physical-description/
	 To conjugate verb" Avoir" in present tense. 	Share	https://www.youtube.com/watch?v=c AbpnLppcsk&list=PL_3VyS- CAjf61_Wa52kq- 4OguKhw0xevc&index=9
	present tense.	 Create a presentation or poster to describe self and others (hair / eyes/etc)using verb" avoir" 	Wordwall Activity https://wordwall.net/play/6543/49 3/899 https://wordwall.net/play/282/91
			<u>Quizlet Activities</u> https://quizlet.com/164378691/ladescription-physique-flash-cards/









Family Learning Newsletter -Year 5- January 2021





Students to keep exploring the links given.

https://quizlet.com/164378691/tes

<u>t</u>

https://quizlet.com/164378691/match

https://quizlet.com/164378691/gr avity



Keep practising the topic "my house" at home by visiting **Linguascope** and playing.

Username: winlang Password :gems2020

Go to beginner –choose Frenchthe topic "Description physique" "Description du visage " Find attached pictures for more clarification.



J. C. STON KINDS	Area for Jearning	Focus	Activities	Useful Websites Apps
H	earning ?	The W	الدائمة التاميذ في كتابة ملخص القصة بأسلوبه.	talk share encourage
	Arabic for Arabs	الكلمات أن يضع التلميذد نهاية جديدة للقصة نشيد اليوم نسود بوادينا أن يفسر التلميذ المفردات في ضوء فهمه للأبيات أن يحدد التلميذ الأفكار الرئيسة في الأبيات أن يشرح التلميذ الأبيات شرحًا وافيًا أن يحدد التلميذ الصور الجمالية والمحسنات البديعية في الأبيات كان وأخواتها أن يحدد التلاميذ نواسخ الجملة الاسمية أن يحدد التلميذ نواسخ الجملة الاسمية أن يحرب التلميذ جملا مستخدما كان وأخواتها أن يعرب التلميذ جملا مستخدما كان وأخواتها أن يعرب التلميذ جملة كان واسمها وخبرها .	يمكن لولي الأمر الدخول من خلال الرابط المرفق لموقع قناة اللغة العربية والتربية الإسلامية الخاص بمدرسة ونشستر ومتابعة التسجيلات الخاصة بالدروس ومشاركتها مع التلميذ وتدوين ما تعلمه في دفتره المدرسي.	الجملة الاسمية الجملة الفعلية منصة أقرأ بالعربية قناة اللغة العربية والتربية الإسلامية بمدرسة ونشستر
	Arabic for Non Arabs	- To compare between some places in their country and the Emirates To compare between two different places in their area To create a paragraph about their area To create an invitation to visit some places To describe some places using the preference style.	Encourage your child to use the topic vocabulary to practice writing about his favorite celebrity. Encourage your child to memorize their new vocabulary about the new topic (My area) the (dictionary). Share videos with your child about some places to help him in comparing between them. Go through the links on the Arabic and Islamic YouTube channel so that you can help your child learn more at home about the topic	Places in Dubai Arabic grammar for beginners Arabic vocabulary with meaning and pronunciation I Read Arabic Arabic and Islamic YouTube Channel
	Islamic for	المفلس يوم القيامة	مساعدة التلميذ في التفريق بين مفلس الدنيا ومفلس الأخرة .	











	<u> </u>	g Newsletter - rear 3- January 2021	
Arabs	أن يفرق التلميذ بين المفلس في الدنيا والمفلس في	تشجيع التلميذ على الأعمال الصَّالحة والابتعاد عن الأعمال غير	
	الأخرة.	الصالحة. المسالحة المستندية ا	المفلس يوم القيامة
	أن يقارن التلميذ بين أثر العمل الصالح والعمل	مساعدة التلميذ في مشاهدة فيديوهات عن سيدنا محمد صلى الله عليه وسلم	ille to the first f
	غير الصالح على العبد يوم القيامة.	تشجيع التاميذ على تطبيق ما يتعلمه في حياته الشخصية.	أحب الأعمال إلى الله
	أن يستنتج التلميذ فضل الأعمال الصالحة من	 مساعدة التلميذ في معرفة الفرق بين المسجد الحرام والمسجد الأقصى	. set tost
	خلال الحديث الشريف. رحلة الطائف	وبيان فضلهما.	رحلة الطائف
	أن يفسر التلميذ كيفية الاقتداء بسنة الرسول في	يمكن لولى الأمر الدخول من خلال الرابط المرفق لموقع قناة اللغة	قناة اللغة العربية والتربية الإسلامية بمدرسة
	صبره وعزيمته.	العربية والتربية الإسلامية الخاص بمدرسة ونشستر ومتابعة التسجيلات	ونشستر
	أن يوضح التلميذ كيفية حسن معاملة الأخرين.	الخاصة بالدروس ومشاركتها مع التلميذ وتدوين ما تعلمه في دفتره	
	أن يوضح الطالب الدروس المستفادة من رحلة الطائف.	المدرسي.	
	الطالف . أحب العمل إلى الله		
	أن يستنتج التلميذ ثمرة المداومة على العمل		
	الصالح		
	أن يستنتج الأسباب المعينه على العمل الصالح		
	أن يبحث عن استشهادات تعبر عن المداومة على		
	العمل الصالح		
	Make things easy and don't make	Share with your child the importance of praying in the	
Islamic for	them difficult.	Masjid.	Surat At-Takwir
Non-Arab	To explain the importance of praying	Speak with your child about the manners to be	Surat At-Takwii
NOII-AI ab	in the Masjid.	observed when praying in the Masjid.	
	To infer the ruling of prayer in the	Explain to your child the concept of mercy.	Arabic and Islamic YouTube Channel
	Masjid.	Share your child the aspects of mercy.	
	To list the manners to follow when	Share with your child the concept of intercession of the	
	going to the Masjid.	Holy Quran on the day of judgment	
	The merciful heart.	Share your child the benefits of abiding to the teaching	
	To explain the concept of mercy.	of the Book of Allah for individual and society	
	To determine the aspects of mercy.	Go through the links on the Arabic and Islamic YouTube	
	The Holy Quran is my intercessor.	channel so that you can help your child learn more at	
	To explain the concept of	home about the topic	
	intercession of the Holy Quran on		
	the day of judgment to those who		









Family Learn	ing New	sletter -Ye	ar 5- J	anuary	2021

الم	ramily Learnin	g Newsletter -Year 5- January 2021	
	recite it. To conclude the benefits of abiding to the teaching of the Book of Allah for individual and society. To conclude the virtues of reciting the Holy Quran. To list the behaviors that the Holy Quran urges us to follow.		
Area of learning	Focus	Home activities/How can you help your child at home	Useful websites
ART	To explore the techniques of creating a 'no sew sock snowman'.	Share and talk about the 3 R's: reuse, reduce and recycle.	https://www.youtube.com/watch?v=p B4jFqkn8MY
		Encourage children to think about diferent ways to put the 3 R's into practice.	ALL DE LE DESCRIPTION DE LA CONTRACTION DE LA CO
	 To explore the techniques of creating an optical art. 		https://www.youtube.com/watch?v=t pXtjgVYogg
		Research on different methods to create an optical art.	









Area of learning	Focus	Home activities/How can you help your child at home	Useful websites
Physical Education	Yoga has been known for so long as the thing to do when you want to get more flexible. But here's the thing: Yoga can also strengthen most of your muscles, if you make sure to practice a few simple, accessible postures. Physical Fitness: Catching Physical fitness is one's ability to execute daily activities with optimal performance, endurance, and strength with the management of disease, fatigue, and stress and reduced sedentary behavior. Fun Activities:	Talk and Encourage the children to do the following:	https://www.yogajournal.com/practice/fall-yoga-15-poses-proven-build-better-balance#gid=ci0207569a201d2620&pid=utthitahastapad-a
		Low or High Lunge-Anjaneyasana	
		Warrior II Pose-Virabhadrasana II	
		Downward-Facing Dog Pose-Adho Mukha Svanasana	
		Take Hand-to-Big-Toe Pose Further- Utthita Hasta Padangusthasana A	
		Extended Hand-to-Big-Toe Pose- Utthita Hasta Padangusthasana B	
		One hand, Two hands, High catch, Low catch, Sit and Catching Kneel down and catching. Laydown and catching.	
	Physical Fitness: Throwing		









Family Learning Newsletter -Year 5- January 2021

Physical fitness is one's ability to execute daily activities with optimal performance, endurance, and strength with the management of disease, fatigue, and stress and reduced sedentary behavior.

Talk and Encourage the children to do the following:

- Throw dominant and non-dominant.
- Throw on an object
- Throw on the basket
- Jump and throw
- Under arm throw
- Over arm throw.

https://youtu.be/ymigWt5TOV8

www.pecentral.org

Fun chellenges & games

Fun Activities:

Physical Fitness: Striking

Focus is on to assess their Physical fitness abilities in endurance, flexibility, coordination, strength, balance etc.

Talk and Encourage the children to do the following:


One hand strike

Two hand strike
 Strike with note book
 Striking with notebook
 Tapping with right and left hand
 Tapping with alternate hand
 Tapping with notebook

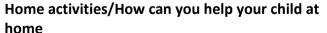
https://youtu.be/43pgc7v6 2o

www.pecentral.org





Focus



Useful websites









Music Year05 (Kiko) Music Year05 (Sunil)	 Learning how to play the recorder using notes and rests Learning how to play the "C" Major scale Ascending and Descending 	 Let the child practice at home, even though there will be squeaking. Be an audience and check if the child is holding the recorder properly. Let the child practice at home, even though there will be squeaking. Be an audience and check if the child is holding the recorder properly. 	https://www.youtube.com/watch?v=eODbol6nsUQ&t=150s
ICT	 Algorithmic thinking – using a well-defined series of steps to achieve a desired outcome Decomposition – tackling a complicated problem by breaking it down into its components and working on pieces one at a time Abstraction – stripping away the specifics of a set of problems to find the generic solution that can be used for them all, or representing a complicated system with a simple model or visualization Pattern recognition – analyzing trends in data and leveraging that information to inform solutions 	Empower children with the confidence needed to tackle ambiguous problems, the tenacity to persist through challenges requiring iteration and experimentation, and a general curiosity that leads them to ask and answer big, scary questions. Fastest Line at the Supermarket (stem.family) When you are checking out after your grocery with your kid, have some fun with Performance Modeling. Organize Clean Dishes Computationally – STEM Family The STEM way of organizing clean dishes	To learn more about computational thinking, we recommend the following readings and resources Computational Thinking in K-9 Education (researchgate.net) Bringing Computational Thinking to K12 (acm.org) Defining Computational Thinking for Math and Science (northwestern.edu)









Area of learning	Focus	Home activities/How can you help your child at home	Useful websites
Moral Education	Conflict Resolution/What Do We Know about Resilience and Perseverance? CONFLICT RESOLUTION	Talk with your family and ensure a healthy discussion of the challenges faced and understand possible solutions.	
		Share how to maintain good relations with everyone around us.	https://youtu.be/EABFilCZJy8
		Encourage to communicate with people to ensure a healthy relation with others.	https://youtu.be/8PseBxIFImc
	By: Sayalee Pote Understand and explain that communication is the key to conflict resolution.	Share the importance of being good to others and share healthy relations with friends and family and at work.	https://youtu.be/bcgyemmOmCA
	The Keys to Resolving Conflict	Talk and express your feelings with your family and friends.	
	Act Responsibly/What I Find Difficult.	Encourage to develop respect towards each member of the community.	
	Demonstrate, independently a compromise.	Share the meaning and importance of being respectful., independent and compromise.	
		Together maintain a relationship which displays respect towards each other to develop a healthy	



r School







The Winchester School

Family Learning Newsletter -Year 5- January 2021

Key rule

Always think positively even having a day of full difficult situations

*Do not take personally



Peer mediators 1/Exchanging Useful Remarks

Show a greater understanding of how to solve conflicts at home and at school.



relation.

around us.

Talk about positive attitude and being more tolerant about others around us to survive in this society with friends in harmony.

Share effects of treating others with inequality, not compromising and accepting all the people

https://youtu.be/QvXFirOUeUk





