







Area of Learning	Focus	Home activities/How can you help your child at home	Useful website
Literacy	To use words with the /i/ sound spelt 'ei' after 'c'.  To spell homophones and near homophones.  Punctuation To analyze and understand the use of hyphens.  To use punctuation mark accurately in complex sentences.	Share with your child a few words that sounds /i/ but spelt 'ei' and 'c'. Have a discussion on the difference in the way the word is pronounced and its real spelling. Talk about the strategies to learn the word and spell them accurately using the note book.  Encourage your child to recognize homophones. They are words that have the same sound but different meanings and different spellings. Some homophone pairs can be told apart because one of the words is a verb and the other one is a noun. Eg:- advice –noun, advise - verb  Talk about the Hyphens' main purpose which is to glue words together. To share with the children that we hyphenate two or more words and make them into a compound adjective or noun. Eg:- an off- campus apartment, state-of-the-art design. Ask the children to identify the use of hyphen from the text.  Encourage your child to use comma, colon and semicolon. Show simple sentences from various books/ magazines/	spelling game  anagram  homophones homophones game  Punctuation  punctuation  punctuation game  use of punctuation







#### Family Learning Newsletter -Year 6- June 2021

#### Grammar

**To** investigate the use of passive voice.

To investigate connecting words and phrases.

1.Text Level

**Review the topics** 

**Email Conventions (Continuation)** 

To compare a formal letter with news report on an issue.

To differentiate between informal and formal language.

newspapers for better understanding. Now write simple sentences on sentence strips and encourage your child to join the sentences meaningfully using appropriate punctuation.

**Talk** to your child that we say a verb is in the **passive voice** when the subject of the sentence is acted on by the verb. The places of subject and object in sentence are inter-changed in passive voice. Eg:- A song **is** sung by him.

**Share** with your child the use of connectives. They are joining words, and are used to connect phrases together into longer sentences.

**Encourage** your child to use connectives to improve the flow of their writing.

**Share** samples of formal and informal conversations or emails. Then **encourage** your child to categorise the samples based on the language used and guide them to differentiate between formal and informal language.

**Share** with your child a sample of an official email, then annotate the features and prepare a checklist. Discuss the purpose of adding the features in detail.

#### passive voice

#### passive voice board game



### sentence magic

#### Formal and informal







#### Family Learning Newsletter -Year 6- June 2021

To identify the five parts of email writing.

To explore the features and rules for writing emails for different purposes and audience.

#### **Moral Education Link**

To explore the moral attitude, the concept of high moral values, and the ability to understand the other's point of view.

#### The Environment is my responsibility

•Taking responsibility of oneself and others.

To **develop** responsibility at home and globally on environmental issues and possible solutions are explored with a focus on raising awareness.

To **explore** the moral attitude, the concept of high moral values, and the ability to understand the other's point of view.

**Encourage** the child to prepare an official email addressing any issue (give a scenario) to embed understanding about the formal letter with support.

**Talk** to the child to follow the rules while writing a formal email by understanding the purpose of the email and the person to whom they are addressing the same.

**Talk** to your child about thinking from their parent, sibling or a classmate's point of view

**Encourag**e your child to explore the features of email conventions and encourage the child to prepare an official email addressing any issue (give a scenario) incorporating the features.

**Encourage** your child to express viewpoints on a environmental issue (for example, global warming, pollution) with a level of clarity.

**Talk** to your child about thinking from their parent, sibling or a classmate's point of view.

**Share** an example of when you changed your opinion about someone after examining their point of view.

**Encourage** your child to use the **passive voice** in order to show interest in the person or object that experiences an

Formal and informal quiz

Formal and informal phrases

Parts of an email

Email etiquette

Email etiquette quiz









### Family Learning Newsletter -Year 6- June 2021

action rather than the person or object that performs the action.

Talk to your child about the features of email conventions and encourage the child to prepare an official email addressing any issue (give a scenario) incorporating the features.

**Encourage** your child to express viewpoints on a environmental issue (for example, global warming, pollution) with a level of clarity.

Encourage your child to answer some questions that you could ask in order to develop critical thinking.

**Talk** to your child about the author they like the most. What is this book about? Why are you interested in reading it? What does the author of this book want us to know or think? Does he or she want us to believe in something?

**Encourage** your child to think about, What is the author's focus in the story? Let the child think about the ways in which the author has used words and images to communicate their message.

**Share** with the child your opinion about the books as well as ask the child to talk about his opinion about the decisions in the book, whether it is fair.

Phantom tollbooth

writing fun

fun games

writers workshop

writers- workshop

time4 writing



#### 2.Text Level

**Review the topics** 

**Phantom Tollbooth** 

How to write like an author?

To use a range of oral and aural techniques to investigate the writing styles of different authors, including drama and reading with expression.

To identify and describe the writing styles of different authors.





<u>k</u> ,4	1 0111111 2 0011 11111 2 1 1	evisitetter rear o june 2021	
	To write an imaginative story experimenting with some of the author techniques identified.  To write a chapter in the style of an author.  Moral Education Link  - Recognizing others Points of View	Encourage your child to empathise and sympathise with the characters.	
Numeracy	Gap topic-term 3:  To calculate area of compound shapes.	MY DREAM HOUSE ACTIVITY  Encourage your child to design their dream house using rectangular shapes and find the total area of their dream	
		Outline your dream house by drawing the outside walls. Your dream house should be a compound figure with all right angles.  Partition your dream house into rooms. Each room must be a rectangle.  Label and color each room.  Label and record the area of each room.  Add the area of all of your rooms to find the total area of your dream house.	Activities for Perimeter and area  width  A=L×W  Area and Perimeter



To use



#### Family Learning Newsletter -Year 6- June 2021

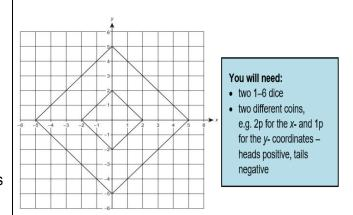
#### **Geometry- Position & Direction**



coordinates to describe the position of shapes in all four quadrants.

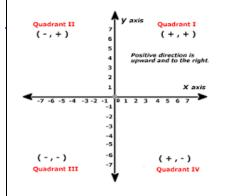
#### Encourage your child to play this game.

- Take turns to roll the two dice and toss the coins to determine a set of coordinates, e.g. 3 and 2p heads, 5 and 1p tails gives (3, −5)
- Colour that coordinate in. It does not count if thrown again.
- Play for 10 turns each and then add up the scores.
- Scoring system: 0 for outside the outer square, 1 on the line of the outer square, 2 inside the outer square, 3 on the line of the inner square, 4 inside the inner square.
- Player with the higher score wins.



#### Activity.

- Roll the dice twice to give a coordinate in the first quadrant.
- Repeat twice more and plot the coordinates to give a triangle.
- Use a ruler to draw the triangle sides.
- Reflect in the x- and y-axes to give two new triangles.
- Work out the coordinates for these triangles.
- Rub out and repeat.

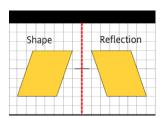


Position and direction - geometry



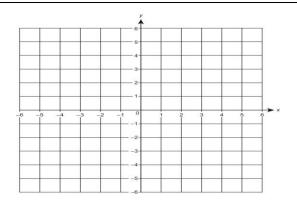


### Family Learning Newsletter -Year 6- June 2021



To draw and reflect simple shapes on the coordinate plane.

To draw and translate simple shapes on the coordinate plane.



#### **Challenge:**

How do you number the axes to show four quadrants?

What do the coordinates (2, 1) become when reflected in the x-axis? (2, -1)

Be careful with those

Plot the shape with the following co-ordinates:

(4,2) (5,2) (4,1) (2,1) (1,2) (4,2) (4,5) (2,3) (6,3) (4,5)

Reflect this shape in the y-axis.

Write down the co-ordinates of the new shape (the 'image').

#### New Shape co-ordinates:

negatives!

( , )( , )( , )( , ) ( , )( , )( , )( , )

Can you now draw your own axes and reflect a shape you have designed?

Do not forget to write down the co-ordinates.

Games:

**Coordinate planes:** 

Show the coordinates

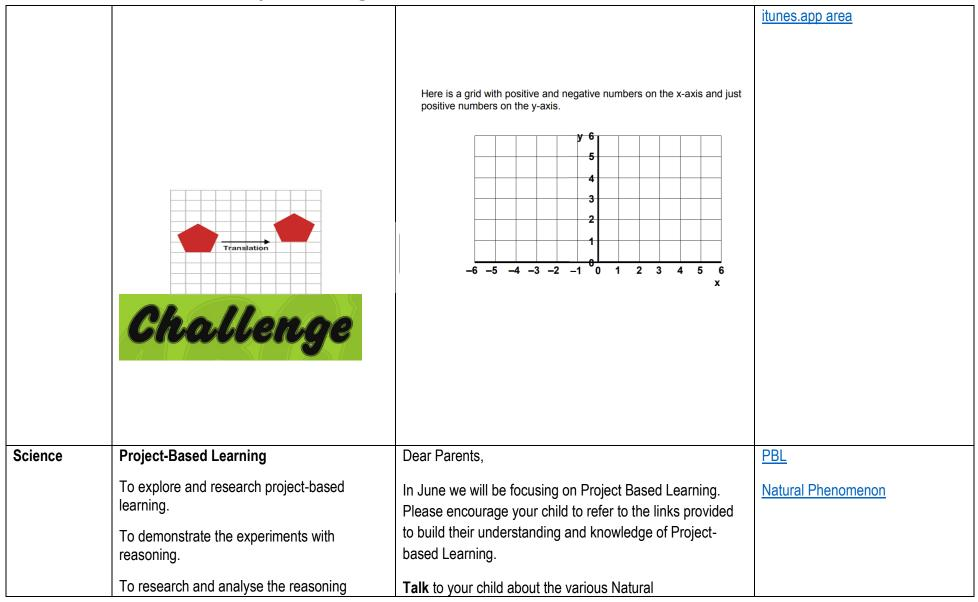
**General Coordinates** 

**Ipad Apps** 

Grid-lines-ordered-pair-game















	behind the common natural phenomenon.	phenomenons e.g. earthquake, thunder etc.	Science Experiments
		<b>Share</b> with your child how they can conduct basic science experiments at home.	
		Encourage your child to research using the following links	
Humanities	To explore the history of Britain as a coherent, chronological narrative from the earliest times to the reign of King John.	<b>Encourage</b> your child to research the history of Britain from the Stone Age to the reign of King John.	Biography/John-king-of-England
History			Historical-people/king-John-facts/
King John			









### Family Learning Newsletter -Year 6- June 2021

To explore the significant aspects of the history of the wider world - Mayan Civilization c. CE 900 and Benin (West Africa), c. CE 900 -1300

Share with your child the historical concepts of continuity and change, cause and consequence, similarity, difference, and significance, and use them to make connections, draw contrasts, analyse trends and create their own structured accounts.

King John of England

King John of England- Early childhood to Death.

Magna-carta





Encourage your child to use six figure grid references to locate places on Ordnance survey maps.

Reading and making map

#### Geography







Mapping Skills	To use six-figure grid references, (including the use of Ordnance Survey maps).		Six Figure grid reference  Key Vocabulary  Co-ordinates, easting, northings, grid-reference
UAE SST	-Health and Medicine  Key vocabulary: hygiene, surgery, specialization, instruments -Cordoba – Islamic Architecture  Key vocabulary: arch, dome, Cordoba, Umayyad Dynasty, Mihrab  -End of the Golden Age  Key vocabulary:	Talk with your child about the main medical achievements in the Golden Age of Islamic Civilization.  Encourage your child to describe the Umayyad Dynasty and its capital Cordoba.  Share with your child some of the possible reasons for the end of the Golden Age of Islamic Civilization and the role of explorers from the Islamic world.  Encourage your child to present a poster, PowerPoint, story board or a report on a person, place or dynasty from the period ofthe Golden Age of Islamic Civilization.	Islamic contributions to medicine  The Islamic world in the Middle  Ages





	decline, Mongols, invasion, Ibn Battuta, analysis -Project Key vocabulary: achievement		Islamic Architecture  Ibn Battuta the Muslim explorer  Science and innovation in the  Golden Age of Islamic Civilization
Arabic for Arabs	قصة رحلة الصديقين ان يحدد التلميذ الفكرة الرئيسة والأفكار الداعمة. ان يحول التلميذ حدثًا من أحداث القصة إلى حوار. ان يحدد التلميذ السمات الداخلية والسمات الخارجية لشخصيات القصة. ان يحل التلميذ عناصر القصة. ان يحدد التلميذ السمات الفنية للقصة. ان يحدد التلميذ علاقات التضاد والترادف ان يتنبأ التلميذ بما سيحدث بعد نهاية القصة. ان يتنبأ التلميذ بما سيحدث بع فهاية القصة. الألف المقصورة والألف الممدودة ان يكتب كلمات بها ألف مقصورة وألف ممدودة. الممدودة. الجمل والأساليب وأغراضها ان يميز بين الجمل والأساليب في سياقات ان يوظف الجمل والأساليب في سياقات	مساعدة التلميذ في البحث عن لغويات النص بالمعجم على الإنترنت مساعدة التلميذ في كتابة ملخص للقصة بالمنزل . مساعدة التلميذ في تحديد االأساليب في القصة مساعدة التلميذ في قراءة القصة وتحديد العناصر الرئيسة وعناصر القصة مساعدة التلميذ في كتابة كلمات ألف مقصورة وألف ممدودة مع بيان سبب كتابتها بهذا الشكل بيان سبب كتابتها بهذا الشكل تدريبه على توظيف الجمل والأساليب في سياقات جديدة ( -فقرة مقال - قصة) مقال - قصة) العربية والتربية الإسلامية الخاص بمدرسة ونشستر ومتابعة العربية والتربية الإسلامية الخاص بمدرسة ونشستر ومتابعة في دفتره المدرسي.	منصة أقرأ بالعربية الألف اللينة في نهاية الأفعال الثلاثية الألف اللينة في نهاية الأسماء الثلاثية قناة اللغة العربية والتربية الإسلامية بمدرسة ونشستر





	, 0		
Arabic for Non Arabs	UAE in the past and in the present  ( الإمارات قديمًا وحديثًا )  - To compare between the UAE aspects of life in the past and in the present.  - To distinguish the landmarks of the UAE in the past and in the present.  - To describe the monuments and landmarks of the UAE in the past and in the present.  - To design identification cards for the UAE.  - To clarify the causes of the UAE progress.  Trips (الرحلات)  - To write sentences about different trips.  - To make a dialogue about different trips.  - To make a paragraph about the trips.  - To make a paragraph about the trips.  - To express the opinion of different trips.	Encourage your child to memorize new vocabulary about the new topic (the hobbies) from the Arabic notebook and book (dictionary).  Talk to your child about the school and UAE.  Ask your child about his opinion regarding his school and UAE.  Ask your child to describe their favourite trips.  Go through the links on the Arabic YouTube channel so that you can help your child learn more at home about the topic	A trip to the beach  I Read Arabic  Arabic and Islamic YouTube Channel
Islamic for Arabs	المؤمن بين الشكر والصبر أن يبين الطالب حالات المؤمن كما وردت في الحديث الشريف . أن يشرح الطالب أهمية الشكر والصبر في حياة المسلم أن يبدي رأيه في بعض المواقف صلاة الجمعة والعيدين أن يحدد وقت صلاة الجمعة والعيدين . أن يتعرف على كيفية آداء صلاة الجمعة والعيدين . أن يحدد أهم الفروق بين صلاة الجمعة والعيدين .	يساعد ولي الأمر الطالب في تطبيق ما جاء في الدرس في حياته اليومية. حث الطالب على الأعمال الصالحة . مشاركة فيديوهات عن صلاة العيدين ، الصبر . مساعدة التلميذ في معرفة أحكام التلاوة الصحيحة للقرآن الكريم . المرقى الدخول من خلال الرابط المرفق لموقع قناة اللغة العربية والتربية الإسلامية الخاص بمدرسة ونشستر ومتابعة	صلاة العيدين قناة اللغة العربية والتربية الإسلامية بمدرسة ونشستر









الإمارات تخدم العالم أن يصف الطالب المشكلات التي تعاني منها الدول العربية . أن يحدد دور الإمارات في مؤازرة الدول العربية أن يصمد خريطة ذهنية لنعم الله عليه	التسجيلات الخاصة بالدروس ومشاركتها مع التلميذ وتدوين ما تعلمه في دفتره المدرسي.	
Lesson 1: Kindness is good  To explain the concept of kindness in Islam.	Encourage your child to talk about different manifestations of kindness.	
To infer the aspects of kindness to others with reference to Quran, Sunnah and Sirah.	Share with him the benefits of being kind and spreading kindness.	The Concept of Kindness in Islam
Lesson 2: Manners of Supplications	Encourage your child to search about evidences from Quran or Sunnah showing the concept of kindness.	THE ETIQUETTES OF SUPPLICATING TO ALLAH
To infer the benefits of abiding by these manners with reference to Quran, Sunnah	Encourage your child to observe the manners of supplication in his daily duas.  Go through the links on the Arabic YouTube channel so that you can help your child learn more at home about the topic	Arabic and Islamic YouTube Channel
and Sirah.		
Reading comprehension	Talk	Ma famille - Texte français (lingua.com)
To read and comprehend a passage and answers to questions.	About grammar rules such as verbs in Present tense, prepositions.	La maison de Ben - Texte français (lingua.com)
	أن يصف الطالب المشكلات التي تعاني منها الدول العربية . العربية . أن يحدد دور الإمارات في مؤازرة الدول العربية .  Lesson 1: Kindness is good  To explain the concept of kindness in Islam.  To infer the aspects of kindness to others with reference to Quran, Sunnah and Sirah.  Lesson 2: Manners of Supplications  To share the manners of supplication in Islam.  To infer the benefits of abiding by these manners with reference to Quran, Sunnah and Sirah.  Reading comprehension  To read and comprehend a passage and	العربية.  الامارات في موازرة الدول العربية. العصم خريطة ذهنية لنعم اش علي العربية المناطقة المناطقة العربية العرب





com/watch?v=3kWw

S1 Kark

#### Family Learning Newsletter -Year 6- June 2021 Les vêtements - Texte français Recap: (lingua.com) To recap important topics and grammar Share rules. Create your own poster about your favorite topics you have learned this year. https://quizlet.com/13988782/equip e-nouvelle-1-unit-4-flash-cards/ https://quizlet.com/372687807/la-Encourage meteo-flash-cards/ https://guizlet.com/236421342/les-Students to keep exploring the links given. vetements-flash-cards/ https://quizlet.com/qb/339719880/f rench-regular-er-verbs-flash-cards/ Key verb (être - to be): https://www.youtu be.com/watch?v=z 2lrJ0DB0Xg Key verb (avoir - to have): https://www.youtube.





	Key verb ( <i>aller</i> – to
	go):
	https://www.youtub
	e.com/watch?v=yO
	<u>afFb0ZNdM</u>
	II 190 ASE OPE
	Kaan prostining by visiting
	Keep practising by visiting Linguascope.
	Linguascope.
	Find attached Username and
	password.
	Username: winlang
	Password: gems2020
	<b>J</b>





App Making	Health & Safety General safety in using a computer and e-	Benefits Of Using Mobile Apps In
	safety rules, particularly if accessing the Internet.	Education - eLearning Industry
about various applications used in education • To explore the advantages of using Apps in	Encourage good posture when sitting at the computer.	
education	<ul> <li>Encourage your child to research about various apps used in education</li> <li>Motivate your child to find out advantages of using Apps in education</li> </ul>	24 Best Apps For Teachers and Educators 2021 - Teacher Apps (redbytes.in)
	Create a power point presentation	
Learning how to play the recorder using	Be an audience and encourage your child to	
notes and rests	noid the recorder properly.	https://www.youtube.com/watch
	Download the files I emailed last January for your easy reference	?v=T8BlfntBOFU&t=12s
	You can also try asking about the kinds of notes and rests	
	How about you give it a try, and let your child teach you?	
Learning how to play the "C" Major scale	Let the child practice at home, even though	
, ,	there will be squeaking.	
	Be an audience and encourage your child to hold the recorder properly.	
	LEARNING OBJECTIVES • To research about various applications used in education • To explore the advantages of using Apps in education  Learning how to play the recorder using notes and rests	LEARNING OBJECTIVES • To research about various applications used in education • To explore the advantages of using Apps in education  **Encourage good posture when sitting at the computer.**  **Encourage your child to research about various apps used in education  **Create a power point presentation  **Double of the recorder properly.**  **Download the files I emailed last January for your easy reference  **You can also try asking about the kinds of notes and rests  **How about you give it a try, and let your child teach you?*  **Let the child practice at home, even though there will be squeaking.**  **Be an audience and encourage your child to hold the recorder properly.*  **Download the files I emailed last January for your child to hold the recorder properly.*  **Download the files I emailed last January for your









### Family Learning Newsletter -Year 6- June 2021

To paint mini clay plant pots **Arts** 

Plants and flowers



Classic still life drawing.

Knot along to make friendship bracelets

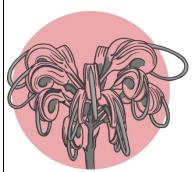
**Discuss** with your child how to paint a plant pot and plant seeds in it.

Talk with your child how to draw plants and flowers in pencil and colour.

Share with your child the classic method of drawing on toned paper with charcoal or black pencil, heightened with white

**Encourage** your child to craft a friendship bracelet for pals from the same basic knot.

Alma Thomas



Classic still life drawing

**Friendship Bracelets** 











### Family Learning Newsletter -Year 6- June 2021

#### Moral Education

Theme: Personality and morals.

Unit: Taking Responsibility for Oneself and Others

- To recognize the factors that affect selfconfidence and self-respect and understand how to develop resilience
- To present and discuss ideas about identity and how the attitudes and actions of others can affect individual's sense of self-worth positively or negatively.

#### **Key vocabulary:**

**Responsibility:** Performing duties, sharing, cooperating and providing assistance to others in the family, school and community.

Self-responsibility: Setting goals for success and self-realization in personal, educational and professional life.

#### Taking responsibility:

Recognizing one's obligations and willingly fulfilling them.

Perseverance: Continually conducting work and making an effort until the objective is achieved.

Talk to your child to create an awareness of the needs of others, including vulnerable groups (such as the elderly) and provide practical support and consideration and support

Encourage your child to present and discuss ideas about identity and how the attitudes and actions of others can affect individual's sense of self-worth positively or negatively.

**Share** with your child the real-life examples where people take responsibilities and how each member in the family can practice self-responsibility.

**Activity:** Household work is our responsibility.

The family meets together in order to discuss responsibilities in the house.

Everyone draws a list of tasks that should be conducted in the house.

On a piece of coloured paper, each family member writes down the tasks they will perform.

Family members discussed the tasks assigned to each of them, and vote on whether the individual's performance is good or needs to be improved.

Family members provide suggestions to improve the performance of an individual who does not do well.

www.moraleducation.ae

www.goodchoicesgoodlife.org/choi ces-for-young-people/acceptingresponsibility-/









		Every family member undertakes to carry out their responsibilities by signing the main list of tasks.	
Physical	Physical Fitness - Speed Training	Talk and Encourage the children to do the following:	www.pecentral.org
Education	Will Learn how to improve the speed.	1. Lunges 2. Squats 3. Jumps	
	Physical Fitness - Fitness Challenge	Talk and Encourage the children to do the following:	https://www.youtube.com/watch?v =dNzVxyD6VNU
	Will Learn some physical fitness challenges.	<ol> <li>Push ups</li> <li>Sit ups</li> <li>Squats</li> </ol>	www.pecentral.org
	Physical Fitness - Ladder workout	Talk and Encourage the children to do the following:  1. Hopping	https://www.youtube.com/watch?v =kGrlp6l5Dzo
		High Knee     Shuffling	www.pecentral.org
	Will Learn basic ladder workout.		https://www.youtube.com/watch?v =tMY5Cj39xN8