

# The Winchester School





Area of learning	Focus	Home activities/How can you help your child at home.	Useful websites
Literacy	Spelling  To use phonic knowledge to spell ie, igh, ing and words.	Fold three columns on a piece of paper, and label one column 'trace', the next 'copy' and the last 'recall'. Write the word in the first column, and have your child trace the letters. Next have your child	Phonics play Phonics ie sound Phonics ed sound Phonics igh sound
	Punctuation To punctuate sentences with question marks and sentences with full stops and exclamation marks.  Grammar  To use connectives and adjectives in sentences.	copy the word by looking at what he /she's just written. Finally, have your child fold (and hide) the first two columns and recall the spelling of the word independently.  Agree on a mime for full stop, e.g. a stomp. Read to your child and every time a full stop happens in the sentence, stomp. Extension: draw a line in the air above the stomp to indicate the exclamation mark. Change your voice to indicate that there is a question/ statement/ exclamation. Tell the children a story, and each time they think you	Question mark- punctuation Adjectives  Blesset Ethausted and Subdetermined and Transformed Zen  Adjectives  Blesset Ethausted and Transformed Zen  Strongen Transformed Zen  Strongen Transformed Zen  Strongen Transformed Zen  Strongen Transformed Zen  Fighter Adjectives  Adjectives
		asked a question, they need to show the agreed mime for it/ make an inquisitive facial expression/ lift a question mark card. Do the same with exclamation marks and full stops.	

and next because moreover also so then however as well as but furthermore later

### Instructions

To read and follow simple instructions. e.g. for classroom routines To write instructions for a game or activity.

# **Imaginary Worlds (Fairy Tales Stories)**

To identify and discuss characters, e.g. appearance, behaviour, qualities; to discuss how they are described in the text; and to compare characters from different stories.

To become aware of character and dialogue, e.g. by role play.

Create some connective flash cards. Share some sentences with blank spaces. Ask your child to use the appropriate card to make a meaningful sentence. e.g. I hate to eat spinach.....it is very good for my health.

Share a picture of one of the favorite places, perhaps a vacation picture, a picture of your home, or of a relative's house. Then, give them paper and ask them to write sentences describing the place with as many adjectives as possible – instead of saying "There are four trees," encourage them to write, "There are four tall, brown trees with thick, bushy, green leaves." The goal is to include ten different adjectives in their description of the place.

If your child writes ten awesome adjectives, they can put a sticker on the description. Put the descriptions, along with the pictures, on a bulletin board in the room so that students become proud of their hard work and often see the photos of their favorite places.

### time connectives




After some time

### Instructions

Before long



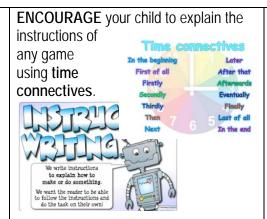
# Make your own story



To retell stories and to plan and write their own animal story using story tables and story boards.

To notice the difference between spoken and written forms through re-telling known stories and compare oral versions with the written text.

To compare and contrast preferences and common themes in stories.



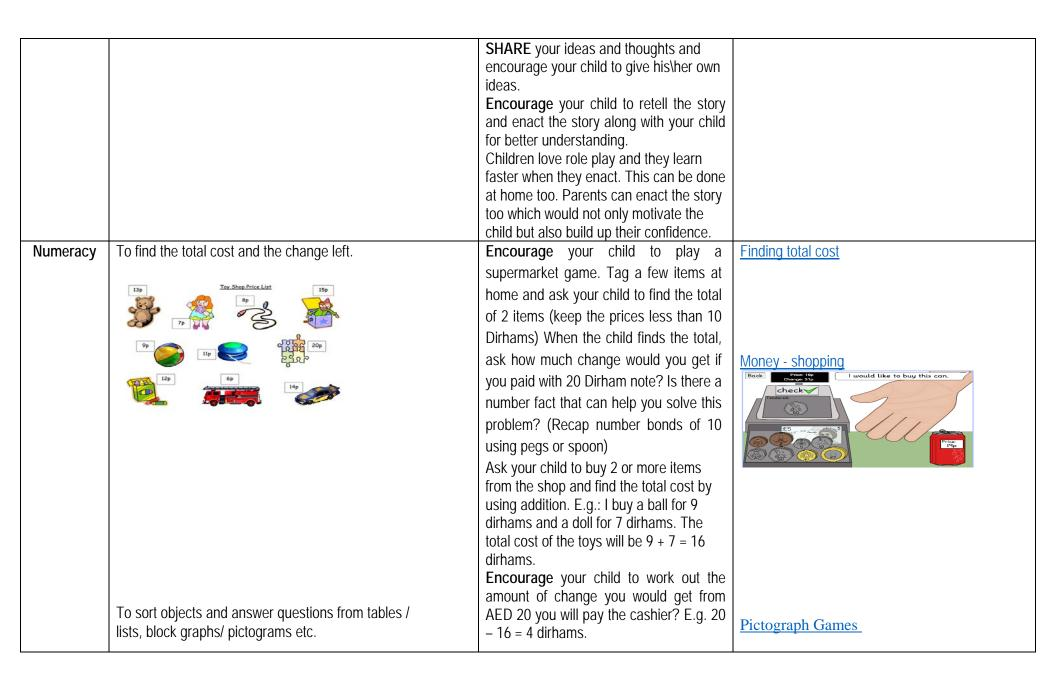
Children love making new things. They learn faster if they follow instructions. You could do the craft work, make cookies, build a model etc. along with your child

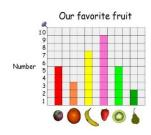
This is an interesting topic and children will learn more when taught in a fun way. While you are on a drive to the market or any outing with your child, **talk** about different labels/ captions that you come across on the roads.

**Share** some ideas to reinforce the concept with your child by taking him/her to a picnic to the zoo etc.

**Encourage** your child to do the activities mentioned below.

On an outing (to the park, shopping mall) encourage your child to look around and make a list of things he/ she sees. Cut out some pictures from a magazine and ask your child to give a suitable caption for it. © Children learn more when taught in fun way. A rich language environment is the foundation of good learning. Games and activities that build vocabulary increase the range of words your child will know to write with depth. **ENCOURAGE** your child to talk about what he\she is going to write Prepare some flash cards of words related to the topic. Motivate your child to read the words and use them in the writing piece. Children learn a lot through role play. Character masks and other Props based on the story would help the child in retelling the story. Story cards (these are picture cards of a story – illustrating the key events) also are a good resource and can be used for retelling. TALK to your child about the story and discuss about characters and setting. Make it a fun activity that your child would enjoy.





To identify quarter of a shape and a set of objects or numbers.

Whole, Half, Quarter



Challenge them by taking them to the nearby supermarket for a real life experience. Encourage them to compare the prices of 2 items and find out which is more expensive and by how much? E.g.: The apple cost 12 dirhams and the oranges cost 8 dirhams. So the difference between the cost of the apple and oranges is 12-8 = 4 dirhams

Talk to your child about how to go about making a weekly shopping list and sort the things in a table, block graph or pictogram as fruits, vegetables, tissue boxes, stationary etc. Let them find out the least and the most purchased group of items.

Encourage them to use recycled paper and cut out different shapes, fold the shape into half. Remind them to make sure they have completely overlapped. Ask your child to place the objects to be shared in the circles to find the fair way to share the items each time. Remind them to only place one item in each circle at a time. Now use four circles to find the quarter of objects and numbers.

**Data handling** 

half and quarter

fractions

# Science

# Challenge:



Two monkeys ate a total of 28 nuts.

Each of them ate the same number of nuts.

How many nuts did each of the monkeys eat?

# Science Animals, Including Humans

**Experimental and Investigative work focuses on:** Observing and describing animals, their features, and discussing their diet.

# **Animal Classification**

- To identify and name a variety of common animals including fish, amphibians, reptiles, birds and mammals.
- To identify and sort a variety of common animals including fish, amphibians, reptiles, birds and mammals.



**EXPLORE**, **RESEARCH** and **SHARE** information on animal classification.

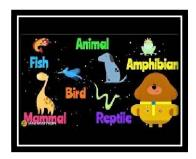
Show the pictures of different animals and ENCOURAGE your child to sort the animals according to their characteristics and groups.

Eg: mammal – lion, bear.bat

 $\pmb{\mathsf{Bird}}-\mathsf{crow},\,\mathsf{pigeon},$ 

Also lay eggs – birds, fish, and reptiles. Warm blooded – mammals, birds.

# **Animal classification**




Animal characteristics animals <a href="mailto:switch">switch</a>

<u>Z00</u>

Herbivore, Carnivore, Omnivore song

### **Animal Diet**



• To identify and name a variety of common animals that are herbivores, carnivores and omnivores.

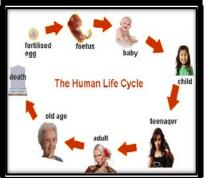


Animals their movements and life cycle:

SHARE information on herbivore, carnivore and omnivore animals. TALK about their eating habits.

RESEARCH with your child information on the type of teeth they have. SHARE information on how all have different kind of teeth and their uses.





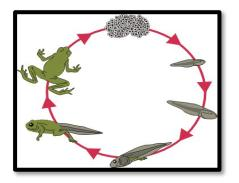
# Herbivores-Carnivores-Omnivores

I Pad app Feeding animals.









	<ul> <li>Children will understand that animals as well as humans move.</li> <li>They will also recognize changes that take place as animals get older.</li> <li>Children use their observations to point out differences between humans and other animals.</li> <li>Experimental and Investigative work focuses on:         Observing and describing living things, and communicating what happened in their work.     </li> </ul>	Also ENCOURAGE your child to sort variety of common animals according to their eating habits. EXPLORE, RESEARCH and SHARE information on life cycle of animals and humans. Also explore the different movement animals and humans have. ENCOURAGE your child to sort animals using different criteria. Eg; no of legs, movement, features etc  Role play - Act out a stage of human or animal life cycle and ENCOURAGE your child to identify the stage.  SHARE flash cards of different animals and ENCOURAGE your child to match it with the baby animal. TALK to your child about the different features of the animals and their young ones.	
Arabic for	عنبر عصفور سعيد – فصيح وصديقه البلبل أن يميز التلاميذ رسم التاء المربوطة. أن يتعرف التلميذ صوت الحرف مع الحركات القصيرة والطويلة.	مساعدة الابن على نطق الحرف بصورة صحيحة. مساعدة الابن على كتابة الحرف بشكل صحيح مساعدة الابن في تكبب كلمات مكونه من	حروفي العربية تعلم الكتابة باللغة العربية
Arabs	داخل القصة أن يربط التلميذ بين الجمل التي تمّ تعلمها لتكوين فقرة جديدة. أن يصف التلميذ صورا مختلفة بشكل صحيح.	مساعدة الابن في تركيب كلمات مكونه من حرفين أو أكثر مساعدة الابن في إعداد معجم صغير مرفق بصور عن الحروف التي تعلمها. إملاء الكلمات التي تم تعلمها بصورة دورية.	منصة أقرأ بالعربية والتربية الإسلامية بمدرسة ونشستر

		ربط الحروف الهجائية بحياته اليومية من خلال البحث في ألعابه أو داخل البيت وخارجه عن أشياء تبدأ بالحروف التي تعلمها . يمكن لولي الأمر الدخول من خلال الرابط المرفق لموقع قناة اللغة العربية والتربية الإسلامية الخاص بمدرسة ونشستر ومتابعة التسجيلات الخاصة بالدروس ومشاركتها مع التلميذ وتدوين ما تعلمه في دفتره المدرسي.	
	The shape and the sound of $( \upsilon - \varrho - \varrho - \upsilon - \upsilon - \upsilon )$ Revise about all the letters.	Encourage your child to practice writing the words he learnt at school and to draw them.	READ & WRITE ARABIC Words with LONG & SHORT Vowels STEP 5- ARABIC LONG & SHORT VOWELS -
Arabic for Non- Arabs	Reading using vowels.  Breaking the words to vowels.	Encourage your child to practice making sentences using the verbs.	Parctice Joining Arabic letters with short vowel  (Fatha) –  Arabic joining letters
	Lessen ( أسرتي ) my family	Go through the links on the Arabic and Islamic YouTube channel so that you can help your child learn more at home about the topic.	ARABIC Short Vowels Explained  Arabic and Islamic YouTube Channel
Islamic for Arabs	Unit 3: lesson 1 Surat Al-Ikhlas To learn the fundamental essence of Islam (the oneness of Allah) Unit 3: lesson 3 Cleanliness To learn the importance of cleanliness in Islam Unit 3: I love my Family To find out the importance of family in Islam.	Talk to your child about the important of cleanliness Encourage your child to learn Surat Allkhlas Encourage your child to learn the duas taught in class.  Go through the links on the Arabic and	Cleanliness is One half of our Faith  Quran: 112. Surah Al-Ikhlas (The Sincerity)  Arabic and Islamic YouTube Channel
	To explain how to be grateful for this favor.	Islamic YouTube channel so that you can	

		help your child learn more at home about the topic	
Islamic for Non -Arabs	الله الخالق العظيم أن يوضح الطالب عظمة الله في الخلق أن يدلل الطالب على مظاهر قدرة الله تعالى أن يدلل الطالب على مظاهر قدرة الله تعالى أن يوضح كيفية شكر الله على نعمه مورة الناس تلاوة صحيحة. أن ينسر الطالب مفرادات السورة الكريمة. أن يستنتج وسائل التحصين من شياطين الجن والإنس. أن يعدد الطالب أسماء الصلوات المفروضة. أن يبين الطالب أهمية الصلاة. أن يبين الطالب عدد ركعات الصلوات المفووضة.	يساعد ولي الأمر في التدبر في خلق السموات والأرض. حث الطالب على شكر الله تعالى على نعمه. يساعد ولي الأمر الطالب في حفظ السورة وحثه على تلاوتها في صلواته اليومية. حث الطالب على الصلاة . يمكن لولي الأمر الدخول من خلال الرابط المرفق لموقع قناة اللغة العربية والتربية الإسلامية الخاص بمدرسة ونشستر ومتابعة التسجيلات الخاصة بالدروس ومشاركتها مع التلميذ وتدوين ما تعلمه في بالدروس ومشاركتها مع التلميذ وتدوين ما تعلمه في	الله الخالق تعليم الصلاة قناة اللغة العربية والتربية الإسلامية بمدرسة ونشستر
Humanities History	Travel and Transport  To develop an awareness of the past, use common	TALK to your child about how the toys we use now is different to the past.	https://www.youtube.com/watch?v=syVHRJ- qKb4
	words and phrases relating to	ENCOURAGE your child to	https://www.youtube.com/watch?v=IrjI_vaRCZQ
	the passing of time.	develop a curiosity about changes	https://www.youtube.com/watch?v=EDAPaEVr1H
	■ Toys today	within living memory and the ways in which we can find out about	<u>k</u>
	■ Family favourites	these changes.	https://www.youtube.com/watch?v=0hA68oJkDm l
	Physical and Human Geography To use simple observational skills to study the surrounding environment in the context of the weather of the UK/local weather.	Explore, Research and SHARE information on different ways of life in different eras through stories, photos, and talk.	

# Geography

- What is weather?
- How does the weather affect us?



Encourage your child to place different types of toys correctly in order onto a timeline.

Challenge them to reason why they think certain types of toys have been made before or after others.

**TALK** to your child about the daily weather patterns.

**ENCOURAGE** your child to use simple observational skills to study the surrounding environment in the context of the weather of the local weather.

**Explore**, **Research** and **SHARE** information on what the weather is like in our country by recording the observations in a weather diary.

https://www.youtube.com/watch?v=YsdRIMDA-OE

 $\underline{\text{https://www.youtube.com/watch?v=EVoSV8G2S}}\\ \underline{\text{Hk}}$ 

UAE Social Studies	To Sequence events using time words (e.g. today, yesterday, last night, etc.)	Talk about the importance of sequence events  Encourage your child to find out the time words.	<pre>https://www.youtube.com/watch?v=4AMptAmS_x M</pre>
		Share with your child the example of time words.	
	To Identify himself/herself as a unique individual, different from others.		https://www.youtube.com/watch?v=UdlkshczT_w
		Talk about the importance of unique.  Encourage your child to find out how they are different from others.	
		Share with your child the meaning of unique individual.	
Physical Education	First Week:  50 mtr Race, Hurdle Race and Obstacle Race: During 50 mtr race the focus is on to develop the speed, During the hurdle race and obstacle race the focus is on to	Talk and Encourage the children to do the following:  1. 50 mtr race 2. Hurdle race 3. Obstacle race.	<u>Useful sites:</u> <a href="https://www.youtube.com/watch?v=U03n0QXZZd">www.youtube.com/watch?v=U03n0QXZZd</a> <a href="https://www.youtube.com/watch?v=U03n0QXZZd">M</a>

	develop agility and speed.		
	develop aginty and speed.		https://www.youtube.com/watch?v=jweMT7zlm4o
	Second Week:		
	Hula Hoop Race and Fun Race:	Talk and Encourage the children to do	www.pecentral.org
	During Hula hoop race and fun race the focus is on to develop the agility and speed.	the following: 1. Hula Hoop Race	https://www.youtube.com/watch?v=jweMT7zlm4o
	develop the aginty and speed.	2. Fun Race	intps://www.youtabe.com/waterr.v=jwei/rr72im+o
	Third Week:		
	mild week.		www.pecentral.org
	Sports Day:		https://www.vo.stube.com/sustab2ic_1102m00V77d
	During the sports day the focus in to develop the competitive attitude and promote sound health, safety and	Talk and Encourage the children to do	https://www.youtube.com/watch?v=U03n0QXZZd M
	physical fitness.	the following:	
		<ol> <li>50 mtr race</li> <li>Hurdle race</li> </ol>	https://www.youtube.com/watch?v=jweMT7zlm4o
		3. Obstacle race.	
	Fourth Week:	4. Hula Hoop Race 5. Fun Race.	www.pecentral.org
	Fun & Games:		
			https://www.youtube.com/watch?v=kYQ0AD5dU Fg
	During the fun & games activities the focus is on to develop the physical fitness and make them enjoy.	Talk and Encourage the children to do	19
	the physical nations and make them enjoy.	the following:	https://www.youtube.com/watch?v=CT86DI442jA
		Relay races.	
		2. Animal races.  Dance	
Music	Improving children's confidence and musicality	Let the children sing	https://www.youtube.com/watch?v=di8Fq2zza
Year01 (Kiko)	through singing actions songs.	<ul><li>action songs at home.</li><li>Ask the child to</li></ul>	<u>wu</u>
(NIKU)		■ ASK THE CHILL TO	

		perform the songs we learned in school.  • Help the child choose which other songs they know aside from the songs taught in school and let them invent their own singing actions.	
Music Year01 (Sunil)	Read and play Musical notes with the help some words (Bee, Glow- worm, Butterfly and caterpillar)	Let the Children play the rhythm with the help of words by clapping (Bee, Glow- worm, Butterfly and caterpillar)  Ask the child how to play Music with the help of (Bee, Glowworm, Butterfly and caterpillar) by clapping	
Music Year01 Joyson	<ul> <li>Learning musical notes, only recite DO, RE, MI, FA, SO, LA, TI, DO.</li> <li>Improving children's confidence and musicality through singing actions songs.</li> </ul>	<ul> <li>Let the children sing action songs at home.</li> <li>Ask the child to perform the songs we</li> </ul>	Recite musical notes (22) Do Re Me -     Sight Reading for Young Beginners -     YouTube

	_	_	
		learned in school.	<ol> <li>Action song (10) Gasca Zurli - A ram sam sam #zurli #cantecepentrucopii - YouTube</li> <li>Happiness is Something If You Give it Away with Lyrics (2)   Children Love to Sing - YouTube</li> </ol>
ICT	Algorithm- Scratch junior  To develop an understanding of Algorithm through scratch junior and program a character.  SCRATCHIP	TALK to your child about what algorithms are; how they are implemented as programs on digital devices like scratch junior.  ENCOURAGE your child to explore and understand that programs execute by following precise and unambiguous instructions.  Explore, Research and SHARE information explaining that an algorithm is a set of instructions.  Encourage your child to program a character following the instructions on scratch. Challenge them to choose different blocks and different algorithm for programming.	https://www.youtube.com/watch?v=SdJ1lq5pvu4 https://www.youtube.com/watch?v=EPyXwpzVqf k https://www.youtube.com/watch?v=s6XvwEH0xp g