



Area of	Focus	Home activities/How can you help your child at	Useful website
Learning		home	
Literacy	Spelling	Talk to your child to recognize silent words to	Silent words
	To spell words with a silent letter.	enhance pronunciation and understand the rules of which silent letters follow or proceed so they can use	Silent letter words
		their own knowledge to build words they are unsure of spelling.	<u>Silent words quiz</u>
		<b>Dictate</b> a set of words with silent letters for instance	
		'bright' and 'aesthetics'. Now let the child identify	
		what letters are silent in each word. For the first word	Suffixes and prefixes
		bright, gh are the silent letters; they write gh on their paper.	· · · · · ·
	Grammar	<b>Explore</b> with your child that suffix is a meaningful unit	punctuation
	To evolute the use of suffixes with signs	of letters attached to the end of a word which has the	
	To explore the use of suffixes with –cious and –tious.	power to change the meaning or even grammatical	
		function of a word! By adding -ious you can turn a	punctuation practice
		noun into adjective. Share with your child a list of	
		nouns ending with -tion and ask them to change it	
		into adjectives (eg:- ambition – ambitious). Similarly	
		nouns that ends with –ace and convert them into adjectives (eg:-space – spacious).	passive voice





<u>}</u>	Failing Learning No	ewsieller - rear o- January 2022	
	To investigate the use of active and	Talk to your child that we say a verb is in the passive	passive voice board game
	passive voice.	voice when the subject of the sentence is acted on	
		by the verb. The places of subject and object in	
		sentence are inter-changed in passive voice. Eg:- A	
		song <b>is</b> sung by him.	
	VERB TENSES		https://www.gamestolearneng
	Learning objective: To identify and	What is tense consistency?	lish.com/past-tense-game/
	create sentences using different tenses.		
	Learning outcomes:		https://www.turtlediary.com/g
	To identify verb and tense in the given		ame/tenses.html
	sentences.		
	To identify the use of tenses in the given sentences.		Literative for some of the given resk.
	To identify past progressive sentences.		past present fulter
	To change the given text into past sense		
	using suitable verb tenses.		https://www.englishclub.com/
			esl-games/grammar/jumbled-
	To create a short paragraph using		tenses-present-continuous-
	different verb tenses.		<u>1.htm</u>







Family Learning Newsletter -Year 6- January 2022

To differentiate between different types of magazines.

To list features of a Magazine.

To design a page / article for a magazine.

COLLINS TEXT: Information Text - Deserts



Encourage children to pick up a Friday Magazine and browse through the content and find the different types of articles which appear in the magazine.

Talk to children regarding differences between a Newspaper and Magazine article.

#### What is a Feature Article?

A feature article is a persuasive text that expresses an opinion, informs the reader about a subject and is enjoyable to read. Feature articles differ from many other kinds of news articles because they share a general perspective on a subject, instead of reporting news about a particular situation. This makes feature articles last for longer, as they're less likely to lose relevance as time passes.





https://www.youtube.com/w atch?v=ExiedcllVag

News paper

Interactive writing game

Newspaper story format





### Family Learning Newsletter -Year 6- January 2022



Feature articles can differ widely, appearing in many forms. For example, opinion pieces on current issues, interviews, human interest stories and personal reflections on current events. They can appear in different places, including newspapers, blogs, websites, magazines and newsletters.

#### Types of Magazines:


Magazine Categories

The most common category of magazines is the **general interest** publication. These types of magazines are written for a general audience of everyday people. They typically cover a broad range of topics, like food, fashion, entertainment, or home and gardening. General interest magazines have a combination of stories, pictures, and advertising and are bound together with a glossy cover. Common magazine titles in the general interest category include things like *People, Good Housekeeping*, and *The New York Times Magazine*.

The other big category of magazines is the **special interest** collection, with topics that are specific to a particular audience. If you're a fan of fishing, cooking, computers, or photography, there is likely a special interest magazine out there that you would enjoy. Like general interest consumer magazines, these are widely available to the public at large.

#### Newspaper writing

#### Newspaper quiz







Moral Education Link Unit: The Individual and the Community Topic: Taking Responsibility for Oneself and Others -The environment is my responsibility	A third category of magazines are <b>professional</b> in nature, meaning that they contain content for very niche groups of people, such as doctors, bankers, or marketers. Under the umbrella of magazine categories, you'll find various types of publications, with titles to suit everyone's tastes.	
	Many <b>consumer magazines</b> are part of the general interest category of publications. These are magazines covering the news, celebrity and entertainment, business, family, fashion, and men's or women's topics, sometimes all within one issue. These are the types of magazines you'll see at your local superstores and on the shelves of airport convenience stores. Titles you may recognize include <i>Time</i> , <i>Vogue</i> , and <i>Reader's</i> <i>Digest</i> . Inside of each consumer magazine, you'll find topics ranging from the arts to book reviews, business and social issues, gossip, fashion ideas, and more. These types of publications tend to have the largest numbers of readers. Special interest magazines, while still consumer- oriented, focus on a specific topic throughout their issues. Examples of these kinds of magazines include <i>Sports Illustrated</i> , <i>Outdoor Photographer</i> , or <i>Chess Life</i> .	<section-header><section-header><section-header><section-header><section-header><text><text><text><text><text><text></text></text></text></text></text></text></section-header></section-header></section-header></section-header></section-header>





### Family Learning Newsletter -Year 6- January 2022

Plan your article...



Here are the steps you may go through when writing

and planning your feature article.

Decide what topic you're writing about and form an opinion on it. Persuasive texts are about convincing your reader to see an issue/subject from your point of view, so the first step is identifying what this is.

Think about who your target audience is. Once you've identified your ideal demographic, this can help shape the tone of your writing and the way you approach your article.

Research the facts. Collect interesting data, statistics and information that helps to support your opinion. These will help make your article informative and convincing by making it more credible.

How to write an article,,,,,

Plan your article. Using a feature article template can help with this. Map out some of the key points you want to make and order them, so they will build your argument as your audience reads.





<u>4</u>		ewsietter rear o january 2022	
	Text Level: Contrasting Perspectives To analyse the features of the poem. To read poetry that uses other forms of imagery, such as similes, personification, alliteration and enriching metaphors. To develop ideas in order to create a descriptive poem using powerful imagery. To analyse the perspectives portrayed in the poem.	Write your article. The best way to start your article is with something catchy and interesting. Anecdotes are great for this and a natural way for you to use your own experience to bring a reader into your article. Expand on each of your points. These will form the body of your feature article. After you've hooked the reader with your introduction, you can get into the nitty-gritty. Use persuasive language features such as emotive language, statistics, rhetorical questions, facts, quotes, direct address and inclusive pronouns to engage your audience and make your argument relatable to them. Conclude by reiterating your opinion. Don't bring up anything new in the conclusion, but summarise what your argument is. Try and leave readers with something to think about, like a question, or remind them of why your perspective is so important.	Poetry Maker Rhyming Words Cold – bold, rolled, old, told, gold, uncontrolled ICE – hrce, advice, twice, mice, suffice, device breze, sneeze, please, tease, knees, appease, wheese, cheese, skis, at ease





**Descriptive poems** 

### Family Learning Newsletter -Year 6- January 2022

To justify the perspective of the poet with evidence.

COLLINS TEXTBOOK: WINTER POEMS by Odgen Nash and Emma Barnes.



**Encourage** your child to read and respond to a range of poetry and begin to explore the figurative devices used.

**Share** some poetries with your child - that use other forms of imagery, such as similes and enriching metaphors.

**Talk** to your child on the views and perspectives shared in different ways by the poets on the similar topics. Emphasis the importance of the poem as a media to express the author's voice or point of view.

**Encourage** your child to gather evidence from the poems to identify the ways through which poets have described and presented the scenarios or settings using the senses effectively.

**Encourage** your child to read the poems on winter from the Anthology book. **Share** your views about the poems and discuss how your child has perceived it then discuss and analyse the poet's perspectives on these poems. Justify your opinions with supporting verses from the poems.



**Figurative language** 

**Concrete poetry** 

Writing poems

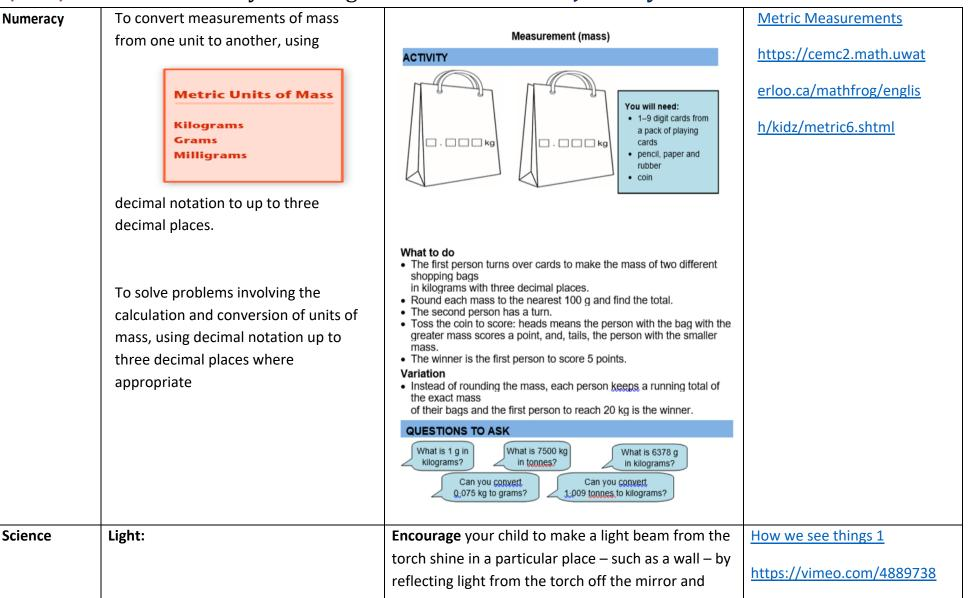
**Poetry** 





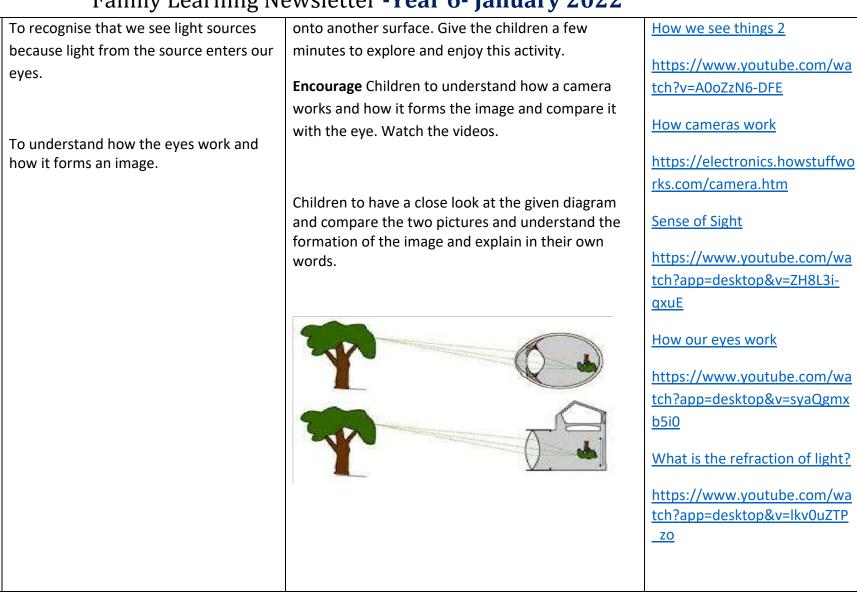
5 6		subletter rear o january rorr	
		Talk to your child about thinking from their parent,	
		sibling or a classmate's point of view.	
	<u>Moral Education Link</u> Unit- Character and Morality	<b>Share</b> an example of when you changed your opinion about someone after examining their point of view.	
		of view.	
	Topic- People using their right to expression and speech.	<b>Share</b> Encourage your child to read	
	- Rights, responsibilities.	Share real-life examples	
		Talk about World War	
		Talk to your child about what it might mean to be a	
		good person (while being aware that there are	
		different ways of defining a 'good person')	
		Encourage your child to discuss some answers to the	
		questions to develop the understanding of the novel.	
		Talk to your child about the blurb, ask them to	
		predict what the story would be like.	



















Arabic for Non Arabs	The weather( الطقس) To create sentences about the weather. To design a mind map about the four seasons. To describe the weather in the four seasons. To create a paragraph about the four seasons. To compare between two seasons. To use the exclamation, and preference styles with the weather. To express the opinion about the weather in different countries. To compare between the weather in UAE and another country.	<ul> <li>Encourage your child to memorize his/her new vocabulary about the new topic the (dictionary).</li> <li>Share with your child articles about the weather in UAE to help him in talking and writing.</li> <li>Go through the links on the Arabic YouTube channel so that you can help your child learn more at home about the topic.</li> </ul>	<u>Seasons in Arabic</u> <u>I Read Arabic</u> <u>Arabic and Islamic YouTube</u> <u>Channel</u>
Islamic for Arabs	المؤمن بين الشكر والصبر أن يبين الطالب حالات المؤمن كما وردت في الحديث الشريف أن يشرح الطالب أهمية الشكر للله تعالى في السراء أن يشرح الطالب المعنى الإجمالي للحديث الشريف غزوة بدر الكبرى أن يوضح الطالب أحداث غزوة بدر الكبرى أن يوضح الطالب الدروس المستفادة من غزوة بدر الكبرى بدر الكبرى أن يبين الطالب مفهوم الإقلاب وحروفه	مساعدة الطالب وتوجيهه إلى تقوى الله عزوجل وطاعته. حثه على شكر الله في السراء والضراء والصبر عند الابتلاء. توفير فيديوهات عن غزوة بدر ؛ وتدوين ما تعلمه. يمكن لولي الأمر الدخول من خلال الرابط المرفق لموقع قناة اللغة العربية والتربية الإسلامية الخاص بمدرسة ونشستر ومتابعة التسجيلات الخاصة بالدروس ومشاركتها مع التلميذ وتدوين ما تعلمه في دفتره المدرسي.	<u>حكم الإقلاب</u> <u>الصبر</u> قناة اللغة العربية والتربية الإسلامية بمدرسة ونشستر





* *			
	أن يوضح الطالب كيفية تطبيق حكم الإقلاب أثناء التلاوة أن يتلو الطالب بعض الآيات القرآنية الكريمة مطبقًا حكم الإقلاب		
Islamic for Non-Arabs	Lesson 1: Surat as Sajdah (1-12) To explain the overall meaning of the verses. To conclude the main lessons from the verses. lesson 2: Sanctity of the Muslim To explain the overall meaning of the hadith. To infer the ways to deal with the Muslims as brothers and sisters.	<ul> <li>Encourage your child to memorize the verses 1-12 from Surat as Sajdah.</li> <li>Let him or her tell you about the themes of the verses and their meanings.</li> <li>Encourage your child to memorize the hadith in English.</li> <li>Talk to your child about the two possible ways to harm others (verbally and physically) and the ways to prevent that.</li> <li>Go through the links on the Arabic YouTube channel so that you can help your child learn more at home about the topic.</li> </ul>	<u>Surah As Sajda by Mishary Al</u> <u>Afasy</u> <u>Hadith on Brotherhood: The</u> <u>Muslim is a brother to another</u> <u>Muslim</u> <u>Arabic and Islamic YouTube</u> <u>Channel</u>
Humanities History Benin	To explore how the Kingdom of the Benin developed. To explore some important events in Africa's history.	<ul> <li>Share with your child your knowledge of Africa and together find out about the history of Nigeria.</li> <li>Encourage your child to research different sculptures found in Benin and compare it with art sculptures in modern life.</li> </ul>	Kingdom of BeninVocabulary-Africa, Nigeria, River Niger, Benin City, Lagos, Ife, Benin Kingdom, Igodomigodo, Edo, Yoruba, Ogiso, Igodo, Owodo,





- C - D	Faimly Learning F	rewsieller - rear o- January 2022	
	To explore why Benin's sculpture		Oba, Eweka, slavery,
	surprised the people who discovered	Share with your child about how water cycle works.	independence.
	them.		Benin Art
Geography	To explore the water cycle.	Encourage your child to locate the rivers of South	
		America and create a fact file.	Benin Sculptures
	To locate key rivers of the South	Encourage your child to research the rivers of the	Vocabulary-
Rivers	America.	world.	vocabulary
	To locate the key rivers of the world.		Oba, chest, antiques dealer,
			Nigeria, ancient, Kingdom of
			<u>Benin, museum, historian,</u>
			bronze, plaque, engravings,
			carving, reunited, Ile Ife, tribe,
			civilization, Atlantis, century,
			Portuguese, carving, trading, ceremonies, warfare,
			medieval.
			Water Cycle
			<u>Vocabulary-</u>
			Water cycle, evaporation,
			condensation, precipitation,
			closed cycle, source, mouth.
			Rivers of the world

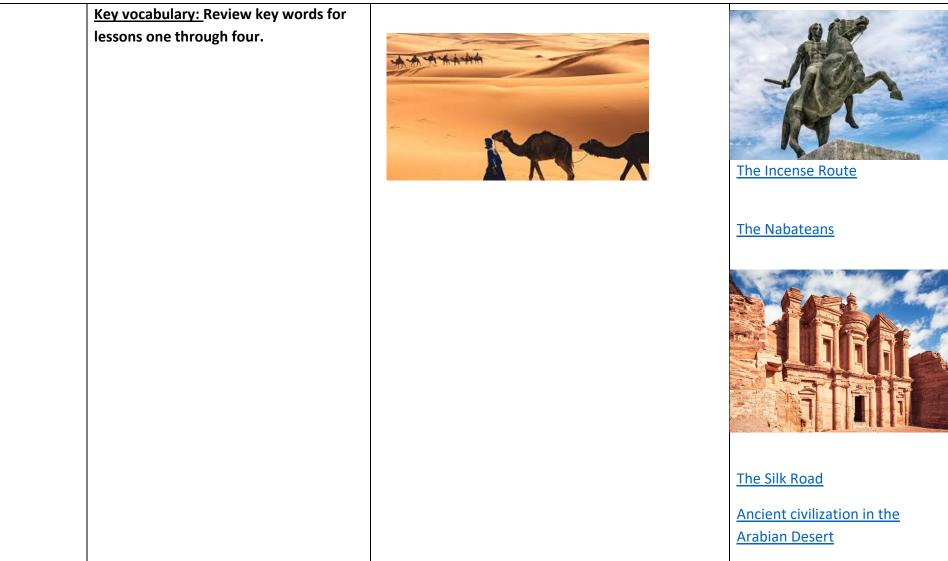




			Vocabulary- Tributary, discharge
UAE SST	To explore key classical civilizations. <u>Key vocabulary</u> : classical, civilization, empire, conflict.	<b>Talk</b> with your child about the classical period when civilizations came into greater contact with each other.	classical-civilization
	To explore the role of city- states in Classical Greece. <u>Key vocabulary</u> : democracy, voting, citizen, banish, archipelago. To explore characteristics of a leader. <u>Key vocabulary:</u> Achaemenid Empire, Hellenistic, military, campaign, leadership, multicultural.	<ul> <li>Share with your child the Greek version of democracy and explain the purpose and process of voting.</li> <li>Encourage your child to research the life of Alexander the Great and create an iMovie, PowerPoint Presentation or eBook.</li> </ul>	Greek City-States
	To explore the development of trade routes. <u>Key vocabulary:</u> spice, incense, frankincense, caravan, trading posts To check students understanding of lessons one through four- Review.	<ul> <li>Share with your child how the desert people like the Nabateans were able to use their local knowledge of the desert to prosper.</li> <li>Talk about the importance of trade and trade routes to the UAE.</li> </ul>	<u>Alexander-the-King</u>











### Family Learning Newsletter -Year 6- January 2022

#### French

#### **Topic: La Nourriture**

-To identify food and drinks in French.

-To identify different meals.

#### Grammar:

-To conjugate verb "boire "and verb " manger" in present tense.

- To use partitive articles with food and drinks.



- To your child about different types of food and drinks.

Talk about healthy and unhealthy food and drinks.



Your child to find the new vocabulary and to create their own dictionary. Help your child to use these words to create their own sentences.



#### Topic: La nourriture

https://www.youtube.com/wa tch?v=GzmhzU4uzZI

https://www.youtube.com/wa tch?v=d5U4kDDBCVA

https://quizlet.com/54365859 5/jai-faim-flash-cards/

https://www.youtube.com/wa tch?v=T6gMEG7Vz4E

#### Grammaire :

Le verbe boire https://www.youtube.com/wa tch?v=IVKBXYCbztl

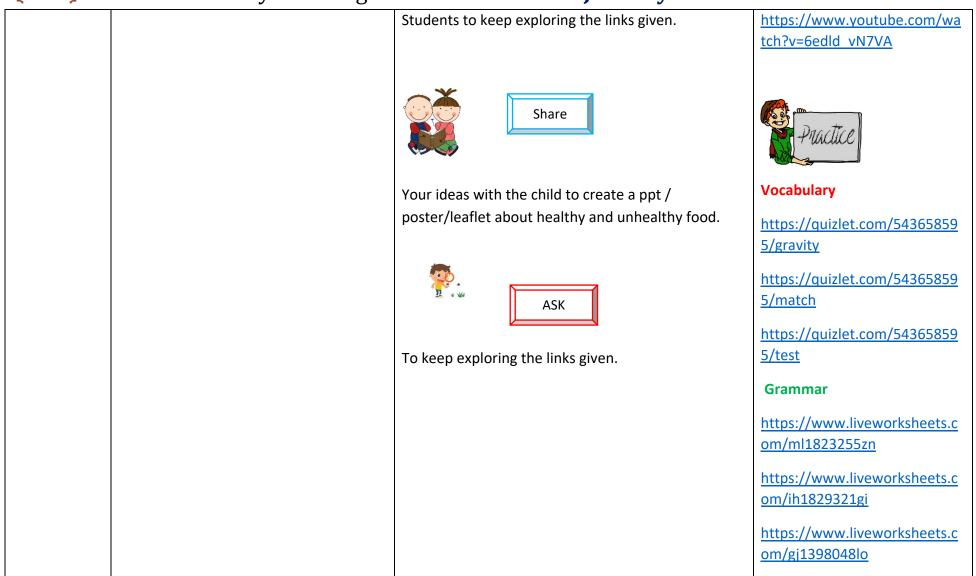
<u>Le verbe manger</u>

https://www.youtube.com/wa tch?v=IVKBXYCbztl

Les articles partitifs











			Listening activities
			https://www.liveworksheets.c
			<u>om/uq1472586ox</u>
			https://www.liveworksheets.c
			<u>om/xh1897171hx</u>
Physical	Sports day practice-	Talk and Encourage the children to do the following:	<u>Useful sites:</u>
Education	100 mts race		Link1:
	Hurdle race Obstacles	Proper warm up The Students will do the proper warm up and will	https://www.youtube.com/wa
	Obstacles	practice races with basic rules.	tch?v=fpY9ImpIAIY
		Follow the link	
	Aim of the lesson is to improve their	Cooldown	
	speed and agility.	After the game students will do proper cooldown	
		activity.	
	Sports day practice		Link1:
			https://www.youtube.com/wa
	Shuttle Run	Talk and Encourage the children to do the following:	<u>tch?v=fpY9ImpIAIY</u>
	Zig Zag		
		Proper warm up	
	Aim of the lesson is to improve their	The Students will do the proper warm up and will practice races with basic rules.	
	speed and agility.	Follow the link	





÷			
	<u>Sports day practice –</u>	<u>Cooldown</u> After the game students will do proper cooldown activity.	
	100 mts race Hurdle race Obstacles Shuttle Run Zig Zag Aim of the lesson is to improve their speed and agility.	Talk and Encourage the children to do the following:Proper warm upThe Students will do the proper warm up and willpractice races with basic rules.Follow the linkCooldownAfter the game students will do proper cooldownactivity.	Link 1; https://www.youtube.com/wa tch?v=fpY9ImpIAIY
	<u>Fun games -</u>		Link 1:
	Fun Game Aim of the lesson is to improve their shooting and rebounding drills skills.	<u>Talk and Encourage the children to do the following:</u> <u>Proper warm up</u> The Students will do the proper warm up and will practice races with basic rules. Follow the link	https://www.youtube.com/wa tch?v=cycQCK8w1-o&t=114s
		<u>Cooldown</u> After the game students will do proper cooldown activity.	





Music Year 06 (Kiko)	Improving children's confidence and musicality through singing actions songs and chanting rhymes. Improving on listening skills and recalling.	Let the children sing action songs at home. Ask the child to perform the songs we learned in school. Help the child choose which other songs they know aside from the songs taught in school and let them invent their own singing actions.	https://www.timeout.com/ne w-york-kids/music/best-kids- songs
Music Year 06 (Joyson)	Learning musical staff line note and space notes and play notes G A B in the recorder with the backing track Line notes E, G, B, D, F. Space notes F, A, C, E.	Let the child practice at home with the backing track, even though there will be squeaking.	Song: Lines and Spaces The Treble ClefMusicMindED©2018 - YouTubeTheory: Learning to Read Music: Treble Clef Lines and Spaces - YouTubeI( Reference Track ) Identify the notes in the recorder with the





			,
			backing track( Only first 1
			minute ) <u>B.A.G. Medley -</u>
			RECORDER - YouTube
			(22) Recorderton - YouTube
Music Year	Learning how to play the song "UAE	Let the child practice at home, even though	
06	national anthem" on recorder	there will be squeaking.	
(Sunil)		Be an audience and check if the child is	
		holding the recorder properly.	
ICT	TOPIC: Scratch Programming and	Talk to children about general safety in using a	
	Debugging	computer and e-safety rules, particularly when	Wider Learning
		accessing and searching the Internet.	Wider Learning
	LEARNING OBJECTIVES:		
	To define a 'variable' as something that	Encourage good posture when sitting at the	
	is changeable	computer.	
		Discuss the importance of logic building	
	To explain why a variable is used in a	<b>Discuss</b> the importance of logic building	ScratchEd (harvard.edu)
	program	Able to reflect critically on programs created in	
		order to make improvements in subsequent	
	Explore, develop, try out and refine	programming exercises.	Scratch Tinkering Activity
	sequences of instructions, and show		Resources   Barefoot
	efficiency in framing these instructions	Make a board game: Challenge your child to make	Computing
		their own board game, such as their own version of	
	To design a project		





		snakes and ladders, or a maze game or a quiz game using a subject they are very familiar with.	<u>Scratch - Ideas (mit.edu)</u>
Arts	To explore the concepts of surrealism and early cubism that Chagall portrayed in his work. Crumpled paper art To understand and demonstrate how to create tone using pencil.	Discuss with your child about I AND THE VILLAGE and the famous artist MARC SHAGALL. Encourage your child to use finished papers of all kinds to create beautiful crumpled paper art. Motivate your child to use a variety of tone, experimenting with cross- hatching and shading a 3D object.	I And the Village         I And the Village <t< th=""></t<>





, ,			
Moral	Theme: Personality and morals.	Talk to your child to create an awareness of the	
Education	<b>Unit:</b> Taking Responsibility for Oneself and Others	needs of others, including vulnerable groups (such as the elderly) and provide practical support and consideration and support	www.moraleducation.ae
	<ul> <li>To recognize the factors that affect self- confidence and self-respect and understand how to develop resilience</li> <li>To present and discuss ideas about</li> </ul>	<b>Encourage</b> your child to present and discuss ideas about identity and how the attitudes and actions of others can affect individual's sense of self-worth positively or negatively.	<u>choices-for-young-</u> <u>people/accepting-</u> <u>responsibility-/</u>
	identity and how the attitudes and actions of others can affect individual's sense of self-worth positively or negatively.	<b>Share</b> with your child the real-life examples where people take responsibilities and how each member in the family can practice self-responsibility.	Responsibility
	Key vocabulary:	Activity: Household work is our responsibility.	ult Duty construction (
	<b>Responsibility:</b> Performing duties, sharing, cooperating and aiding others in	The family meets together in order to discuss responsibilities in the house.	Liabiln, Auth
	the family, school and community. Self-responsibility: Setting goals for	Everyone draws a list of tasks that should be conducted in the house.	
	success and self-realization in personal, educational and professional life.	On a piece of coloured paper, each family member writes down the tasks they will perform.	
	Taking responsibility:	Family members discussed the tasks assigned to	
	Recognizing one's obligations and willingly fulfilling them.	each of them, and vote on whether the individual's performance is good or needs to be improved.	
	Perseverance: Continually conducting		





work and trying until the objective is achieved.	Family members provide suggestions to improve the performance of an individual who does not do well. Every family member undertakes to carry out their responsibilities by signing the main list of tasks.	ARESPONSIBILIT
--	---	----------------